



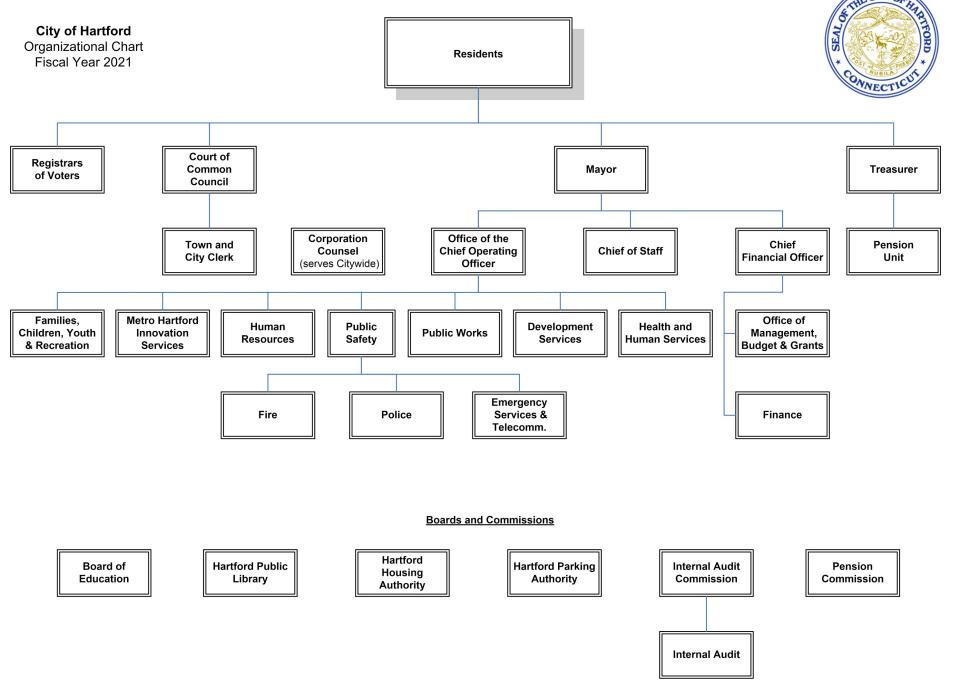
Table of Contents

Visit the City of Hartford's Web Site at:

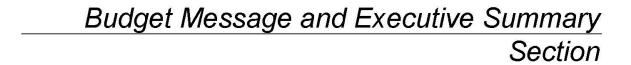
www.hartford.gov

City of Hartford Organizational Chart	1-1	Revenue Estimates (cont.)	
		Reimbursements	6-7
		Other Revenues	6-8
Budget Message and Executive Summary	2-1	Other Financing Sources	6-8
This section contains the Budget Message for FY2021 and Executive Summary.		Estimated & Actual Use of General Fund - Fund Balance	6-8
·		State Partnership - Additional Funding	6-9
		General Fund Revenue Summary	6-10
Strategic Plan	3-1		
This section contains the City of Hartford's Strategic Plan			
and Departmental Key Strategic Initiatives.		Expenditure Estimates	
		Listed by department, this section contains	
Expenditure and Revenue Forecast	4-1	expenditures for the FY2019 Actual and the FY2020 Adopted, FY2020 Revised, FY2021	
This section illustrates a prospective view of the City's General Fund expenditure and revenue levels over the next five years.		Adopted and FY2022 Forecast Budget.	
•		How to Read the Expenditure Section	7-1
Budget Summary		General Government - Appointed & Elected	
This section contains entity-wide budgetary information.		Mayor's Office	8-1
General Fund Revenue and Expenditures	5-1	Court of Common Council	9-1
General Fund Revenues Chart	5-2	City Treasurer	10-1
General Fund Expenditures Chart	5-3	Registrars of Voters	11-1
General Fund Revenue Budget	5-4	Corporation Counsel	12-1
General Fund Expenditures Budget	5-5	Town & City Clerk	13-1
All Funds Revenue Budget Summary	5-6	Internal Audit	14-1
All Funds Expenditures Budget Summary	5-7	Office of the Chief Operating Officer	15-1
General Fund Expenditures as a Percent of Total General Fund Budget	5-8		
General Fund Expenditures as a Percent of Non-Education General Fund Budget	5-9		
General Fund Percentage Charts	5-10		
Components of the Expenditure Base	5-11	General Government - Administrative Services	40.4
Statement of Revenues, Expenditures and Changes in Fund Balances	5-12	Metro Hartford Innovation Services	16-1
General Fund Positions & FTEs	5-13	Finance	17-1
		Human Resources	18-1
Revenue Estimates		Office of Management, Budget and Grants	19-1
This section contains sources of revenues for the FY2019 Actual and the FY2020 Adopted, FY2020 Revised, FY2021 Adopted and FY2022 Forecast Budget.		Families, Children, Youth and Recreation	20-1
Summary of General Fund Revenues	6-1	Public Safety	
General Property Taxes	6-3	Fire	21-1
Analysis of the Grand List	6-4	Police	22-1
Licenses and Permits	6-5	Emergency Services & Telecommunications	23-1
Fines, Forfeits & Penalties	6-5		
Revenue from Use of Money & Property	6-5	Infrastructure	
Intergovernmental Revenue	6-6	Public Works	24-1
Charges for Services	6-7		

Development Services	
Development Services	25-1
Health and Human Services	
	00.4
Health and Human Services	26-1
Sundry	
Benefits & Insurances	27-1
Debt Service and Other Capital	28-1
Non-Operating Department Expenditures	29-1
Hartford Parking Authority	30-1
Education	
Education	04.4
Education	31-1
Library	
Library	32-1
0. 71. 12. 1	00.4
Capital Budget	33-1
This section contains the FY2021 Capital Budget.	
Other Funds	34-1
This section contains additional grants/funding sources.	
Land Bassmants	05.4
Legal Documents	35-1
This section contains Ordinances and Resolutions for FY2021.	
Budget Policies	36-1
The Budget Policies section describes the City's financial	
policies, budget process, and financial structure. It also includes the FY2021 Budget Calendar.	
General Information	
City of Hartford General Information	37-1
Glossary of Terms	38-1











July 1, 2020

Dear Fellow Hartford Residents:

Over the past four years, we worked hard to build a strong foundation for Hartford's future. We made tough choices. We built new partnerships. We confronted challenges honestly. We took our city from crisis to stability, and we began to see the kind of investment and growth that Hartford hadn't seen for many years.

Even with all our progress, our fiscal situation was still fragile. We knew that we would still face difficult choices. And we knew that our long-term fiscal stability would depend on continued growth and investment, as well as careful management and discipline. But we had a path, and we were sticking to it.

Over the past several months, our city, our state, and our nation have been tested in new ways. Like cities across the country, the coronavirus pandemic has led to unprecedented job losses and business closures. We do not know when the pandemic will pass, or how long the recovery will take, and the effects of the pandemic will be far-reaching and long-lasting.

We also don't know how this crisis will affect our budget. The economic devastation from the coronavirus pandemic will result in lower revenue - possibly much lower revenue. We are closely tracking our revenue, but we have no way of fully estimating just how large that revenue loss will be.

Facing the uncertainty of the coronavirus, we have reduced our revenue estimates by about \$5 million, and our budgeted expenditures are approximately one percent lower than last year. We have already made deep cuts in recent years, and city services and staff are already lean. However, we believe that we can close the gap this year in part because of revised savings estimates, and in part by reducing the amount allocated to capital investment this year.

Putting aside the uncertainty we face, this budget is, in many ways, similar to the budget adopted last year. This budget does not raise property taxes. We continue to prioritize essential services, with a priority on quality of life issues and community well-being, critical maintenance, and support to our most vulnerable residents.

But I must tell you that I do not know whether the revenue reductions assumed in this budget are big enough. And if the revenue loss is much greater, we will have more difficult decisions ahead. If that happens, we will deal with that challenge the same way we dealt with our last fiscal crisis: honestly, transparently, and with a focus on the long-term health and strength of our city. And we will do it together.

Sincerely,

Luke A. Bronin

Mayor



City of Hartford FY2021 Adopted Budget Executive Summary

FY2021 Adopted Budget Top Lines

The fiscal year 2021 (FY2021) Adopted Budget is \$567.8 million, a 1% reduction from FY2020 budgeted expenditures of \$573.3 million.

Consistent with the four prior Adopted Budgets, the FY2021 Adopted Budget prioritizes basic city services, including public safety and core public works functions, while maintaining support for the City's most vulnerable residents and young people. There is no long-term borrowing, and no increase in the property tax rate (mill rate).

The FY2021 Adopted Budget keeps the City on track with the five-year financial recovery plan adopted by the City and approved by the State's Municipal Accountability Review Board (MARB) in 2018.

General Fund:	FY2020 Adopted Budget	FY2021 Forecast	FY2021 Adopted Budget	Variance (\$)	Variance (%)
Total Revenues	573,280,741	567,758,310	567,758,310	(5,522,431)	-1.0%
Total Expenditures	573,280,741	567,758,310	567,758,310	(5,522,431)	-1.0%
Surplus / (Deficit)	_	-	_	_	

Figure 1: FY2020 Adopted Budget, FY2021 Forecast and FY2021 Adopted Budget, Revenues and Expenditures

The FY2021 Adopted Budget is balanced and it does not rely on any one-time revenues, asset sales, or deferments of obligations. The Adopted Budget anticipates funding a more modest Capital Improvement Plan (CIP) through operating funds, coupled with additional funding from grants, grant reimbursements, and prior year project prefunding.

The City continues to provide basic services with a significantly smaller workforce than in prior decades. In FY2021, the City workforce is 1,391 General Fund positions, which is 25% smaller than in FY2001 and 44% smaller than in FY1990.

Impact of the Coronavirus Pandemic

The coronavirus pandemic continues to have a profound impact on the health and wellbeing of Hartford residents. While necessary for public health, the restrictions on economic activity and the "stay home, stay safe" orders to date and as needed going forward will likely affect the collection of property taxes, which made up 49.7% of the City's General Fund revenues in the FY2021 Adopted Budget.

The FY2021 Adopted Budget assumes a revenue loss of \$5 million from pre-pandemic revenue projections. However, there is a strong possibility that the revenue loss will exceed \$5 million, requiring either additional sources of funding or additional expense reduction.

We do not believe that it is responsible at this time to reduce services beyond the cuts already made in recent years, until the full fiscal impact of the coronavirus and the full extent of state and federal recovery funding is known. However, we must be prepared to make whatever decisions are necessary, including significant mid-year adjustments in FY2021.

Education Funding

The FY2021 Adopted Budget includes \$284 million for Hartford Public Schools, which continues the City's practice over the prior four budgets of maintaining education funding. In FY2020, the City supplemented its budgeted education spending with additional in-kind funding, through an allocation of prior-year surplus. Given the decline in enrollment over the past four years, per pupil spending by the City of Hartford has increased in each year.

In addition, the Adopted Budget seeks to fund long-overdue school renovation projects, including the renovation of Martin Luther King School and Bulkeley High School. School renovation and construction represents the largest share of City capital expenditures.

Funding Capital Improvements with Operating Funds

In FY2019, the City began making capital investments exclusively with General Fund revenue and grant reimbursements. This continues in the FY2021 Adopted Budget, which assumes a CIP budget of approximately \$35 million, with only \$6.5 million in new allocations from FY2021 General Fund revenue.

Capital investments remain focused on critical needs that preserve City assets, including education facilities, prevent material risks, or are vital to public health and safety. The City continues to seek opportunities to leverage other sources of funding, including seeking to maximize school construction reimbursements.

If the coronavirus pandemic has a significant impact on City finances, further reductions in planned capital expenditures may be required.

Adhering to the City's Municipal Recovery Plan

Since the Municipal Accountability Review Board's approval of the City's 5-year Municipal Recovery Plan in 2018, the City has produced public financial reports on a monthly basis, including monthly projections, cash flow analysis, and a rolling 3-year financial plan.

In February 2020, Moody's Investors Service noted the city's "adherence to its financial recovery plan" and "cost saving measures taken by the city through labor contract agreements and tight expenditure controls," when it upgraded the City's long-term issuer rating from B1 to Ba3. Moody's announcement came after S&P Global Ratings revised its outlook on the City's long-term issuer credit rating from stable to positive, noting that "[t]he positive outlook reflects Hartford's improving management environment and financial controls, which have yielded balanced operations and greater operating flexibility."

The FY2021 Adopted Budget is consistent with the Municipal Recovery Plan, and reflects the City's commitment to fiscal discipline through stringent revenue and expenditure assumptions, continued savings, and avoidance of one-time revenues.

Strategic Plan Section





Strategic Plan

Fiscal Year 2021 Strategic Plan

Hartford's strategic challenge is to promote growth and vibrancy, improve quality of life, and protect the City's long-term fiscal stability. The City will do that by (a) focusing City government on core services, pushing for savings wherever possible; (b) pursuing economic growth and economic opportunity for residents; (c) working to maintain the partnership with the State of Connecticut and abide by the five-year plan approved by the Municipal Accountability Review Board; and (d) continuing to focus in every way possible on making neighborhoods safer and stronger, including through youth engagement. In FY2021, the City must also continue to protect public health in the face of the novel coronavirus pandemic, and must promote Hartford's economic recovery and revitalization in the wake of an unprecedented and extended economic shock.

Fiscal Year 2021 Core Goals

Maintain Hartford's Fiscal Stability

- · Manage with discipline and rigor, pushing for savings while delivering core services
- Meet Hartford's fiscal challenges without raising taxes on small and mid-size businesses
- · Continue to streamline government operations and make government more efficient
- · Maintain support for the partnership with the State of Connecticut, and the partnership with major employers

Promote Economic Development and Job Growth

- Aggressively pursue opportunities for economic growth, thereby growing the Grand List
- Retain jobs and encourage existing employers to grow
- · Continue efforts to improve, rehabilitate or demolish blighted property, which can also support Grand List growth

Keep our Streets Safe and our Neighborhoods Strong

- Stabilize Public Safety staffing and expand efforts to recruit Hartford residents
- Use technology to advance public safety and efficiently allocate resources
- · Promote economic opportunity for Hartford residents, including returning citizens and Opportunity Youth

Education and Opportunities for Young People

- Maintain and expand opportunities for Hartford youth, specifically justice-involved youth, while focusing on youth homelessness and trauma-informed care
- Partner with the Board of Education to strengthen neighborhood schools
- Support the school system's work to reduce chronic absenteeism and reengage students in the wake of extended school closure

Lead Continued Pandemic Response and Recovery Effort

- Minimize continued transmission of the novel coronavirus (COVID-19)
- · Partner with state officials to ensure responsible relaxation of restrictions on economic and social activity
- · Continue to provide support to help Hartford families with basic needs, including access to food and shelter
- Support Hartford's small businesses with grant funding, advocacy and partnership

OFFICE OF THE MAYOR
CITY HALL
550 MAIN STREET, HARTFORD CONNECTICUT 06103
TEL (860) 757-9500 FAX (860) 722-6606
www.hartford.gov

City of Hartford Department Strategic Objectives

Mayor's Office

- Maintain financial stability and lead efforts to promote citywide economic growth, revitalization and recovery
- · Develop and guide public safety initiatives, including reentry and violence intervention programs
- · Lead key strategic initiatives, including sustainability, innovation, and marketing
- · Expand opportunities for Hartford youth

Corporation Counsel

- Maximize the cost effectiveness of the City's legal representation through an appropriate balance of in-house and outside counsel
- Provide necessary legal support to Development Services in their efforts to combat blight, enforce the building code and provide relocation assistance
- · Ensure the provision of timely legal services on key development initiatives throughout the City
- · Ensure that all City policies are updated consistent with current statutes, regulations and court rulings

Office of the Chief Operating Officer

Improve operational efficiency and effectiveness by:

- · Integrating data driven decision-making practices throughout operating departments
- · Developing processes and procedures that foster effective interdepartmental collaboration
- · Support equality, understanding and accountability through enhanced support of various boards and commissions

Metro Hartford Innovation Services

- Enhance the user experience to improve the ease of use of technology
- Continue to improve cyber security through implementation awareness and security operations
- · Improve IT project delivery through change management and process assessments
- Improve IT systems districtwide to support the District Model of Excellence
- · Continue to identify and pursue opportunities to simplify and streamline IT purchasing

Finance

- Ensure that all financial reporting is in accordance with Generally Accepted Accounting Principles (GAAP) as well as the reporting standards promulgated by the Governmental Accounting Standards Board (GASB)
- · Maximize the collection of current and delinquent municipal taxes while ensuring fair and equitable service to all taxpayers
- Enhance applicable contract compliance monitoring and reporting

Human Resources

- · Negotiate collective bargaining agreements that are fair and equitable
- · Partner with departments to prioritize the hiring of Hartford residents, particularly within Public Safety positions
- · Update polices and department procedures
- · Provide mandated and optional training opportunities to City employees
- · Automate HR systems to reduce administrative burden and increase organization effectiveness

Office of Management, Budget and Grants

- Provide accurate financial reporting and rigorous analysis
- Track progress and maintain adherence to long-term fiscal sustainability plan for the City of Hartford
- Aggressively pursue grant opportunities to support administrative priorities
- Increase focus on delinquent revenue collections for private duty, special events, and use of City property in an effort to reduce delinquencies and increase the percentage of paid accounts

Families, Children, Youth and Recreation

- Collaborate for impact and advise system leaders and partners on key topics in child development, youth development, family engagement, and workforce development
- Act as a thought, implementation, and action partner in the development of innovative and effective strategies and approaches
- Provide and promote high-quality services that ensure holistic learning and development of children, youth, and families
- Collect, analyze, and share data to assess measurable impact and inform key decision-making
- Empower children, youth, and families to advise, advocate, and lead solutions for themselves, their peers, and city

Fire

- Update policies and procedures to maximize department personnel and other resources
- Improve training of members to reinforce the HFD Mission Statement and enhance service
- Use data and the Firestat review process to improve department performance
- · Maintain international accreditation and ISO rating

Police

- Stabilize Police staffing and expand efforts to recruit Hartford residents
- Build and strengthen partnerships with community members to address public safety concerns
- · Use technology such as street cameras to modernize and supplement law enforcement

Emergency Services & Telecommunications

- Procure and implement new Computer Aided Dispatch (CAD) system and Records Management System (RMS) with stateof-the-art technology to meet the needs of Public Safety Communications
- Strategically upgrade and replace the Public Safety Radio Infrastructure and end-user equipment to meet the changing needs of the department and the City of Hartford
- Computerize the call intake protocols and Quality Assurance Program to more effectively process and review the call intake process

Public Works

- Improve quality of life through timely, efficient and effective maintenance and waste collection
- · Incorporate Complete Streets and Quality of Life initiatives into all roadways, parks, and facility projects
- Work cooperatively with other applicable City departments on efforts to reduce blight
- Manage expenditures for roadway infrastructure, public buildings and the City fleet of vehicles and equipment managed by Public Works
- Conduct self-assessment review of Public Works policies, procedures and service delivery methods; undergo peer review by other Public Works professionals to measure, benchmark and identify areas of potential performance and technology improvement

Development Services

- · Recruit and retain employers in order to increase meaningful and sustainable employment for City residents
- · Grow the Grand List
- Increase the availability of safe, decent and affordable rental and homeownership opportunities for all of Hartford's residents
- Facilitate the growth, relocation, and development of commercial and retail businesses in the City of Hartford
- Accelerate City's efforts to remediate brownfields and blighted properties

Health & Human Services

- Develop a Citywide strategy to reduce health disparities with attention to chronic medical conditions (specific to cardiovascular disease and obesity)
- Lead Citywide public health efforts in response to COVID-19
- Develop capacity to address violence prevention as a public health issue
- · Apply for full accreditation from the Public Health Accreditation Board
- · Implement changes to retention policies, procedures and controls

Registrars of Voters

- Maintain voter files and the voting tabulators in preparation for elections
- Ensure accuracy of daily updates by completing record retention, maintenance of enrollment, Canvass, and DMV
- Promote voter education and participation, by engaging and informing citizens of the electoral process
- · Increase the number of bilingual poll workers at the polling locations
- · Provide training of election officials per State statute
- Conduct Annual Canvass of Voters as required by CGS 9-32 9-35 and court decree

Town & City Clerk

· Maximize the quality of customer service

City Treasurer

- Continue to support small, local, women- and minority-owned firms to manage pension fund assets
- · Utilize technology to facilitate secure and prompt payment of employee paychecks and payments to vendors
- Continue to evaluate economically targeted investment (ETI) opportunities to facilitate economic development in the City of Hartford
- · Work with the City administration to enhance our City parks through the investment of Hartford Parks Trust Fund assets
- Continue the post buildout of the investment program to help reduce the Other Post Employee Benefits (OPEB) cost paid by the City and continue to invest these funds for ongoing benefit
- Continue to generate interest income from the City's short-term investments
- Assist in the evaluation and understanding of the Federal Opportunity Zone program to aid economic development in the City of Hartford
- Oversee the newly reorganized City defined contribution retirement plans on a single platform and under a single oversight structure, in order to reduce costs, improve governance and enhance investment options

Internal Audit

- Improve operational policies, procedures and controls
- Identify cost savings and revenue enhancements
- Improve the efficiency and effectiveness of operations and functions
- Provide support and consulting services to management
- Inform management of, and minimize the potential for, fraud and other financial and operational risks and exposures







GENERAL FUND EXPENDITURE AND REVENUE FORECAST ASSUMPTIONS FISCAL YEARS 2021 THROUGH 2025

The Five-Year Financial Forecast (Forecast) for the City of Hartford (City) spans from fiscal years (FY) 2021 to 2025. The purpose of the Forecast is to help make informed budgetary and operational decisions by anticipating the future of the City's General Fund revenues and expenditures, and highlighting anticipated fiscal risks and opportunities. The Forecast surfaces major known fiscal conditions and projected future conditions to support informed long-term planning and decision-making regarding operational and capital improvement resources. As such, this Forecast should be used as a management and planning tool and amended annually. It is also important to note that the Court of Common Council is mandated by Charter to adopt a balanced budget. Therefore, any out-year projections indicating a budget deficit will require adjustments prior to budget adoption.

General Property Taxes are a major source of revenue for the City. The tax revenue projection for the FY2021-FY2025 budget contains the following assumptions:

- Flat mill rate of 74.29 for all property types, except for Motor Vehicles at 45 mills effective in FY2021 through FY2025 consistent with current State law
- Grand List increase of 0.69% in the 2019 Grand List for FY2021, 0.69% annual growth in FY2022, and 3.5% growth in FY2023, followed by 1.5% growth in FY2024-FY2025
- Tax collection rate of 95.96% is based on the average of three previous fiscal years (96.07% in FY2017, 95.77% in FY2018, and 96.05% in FY2019, from CAFR)
- Relatively static level of tax abatements
- Revenues associated with contractual subsequent lien sales only. As the level of subsequent liens to lien holders decreases
 over this time period, it is assumed the City's collection of prior year interest will increase

Licenses and Permits revenues reflects an increase of 2.01% in FY2021 based upon adjustments implemented to housing, licenses, inspections, land use, and other fees. There are various property developments in progress; as such, the aforementioned adjustments to revenues from licensing and inspection are projected to annually increase by 1% in FY2022 and beyond.

Fines, Forfeits and Penalties, primarily comprised of False Alarm Fine revenue, are expected to remain relatively level. This category is relatively small; while all revenues are vital, it is not a major source of revenue.

Revenue from the Use of Money and Property primarily consist of rental/lease and short-term investment income. It is projected that this category will decrease as a result of the impact of COVID-19 pandemic on market interest rates in FY2021. It is projected that this category will remain constant once the market has recovered in out-years.

Intergovernmental Revenue is a major source of revenue to the City. The City's revenue forecast assumes a slight decrease in municipal aid revenues from the State of Connecticut based upon the FY2021 Governor's Proposed Budget. The City relies heavily on State assistance since a significant portion of tax-exempt properties are within the Capital City's boundaries. The State payment in lieu of taxes (PILOT) revenue continues to be funded at amounts below the State statutory level. Level funding of the municipal aid from the State of Connecticut is a major assumption and element of the City's Recovery Plan and long-term forecast.

Charges for Services include revenue from conveyance tax, filing of legal documents and all other charges for general government services. FY2021 reflects a 4.01% increase over the FY2020 Adopted Budget consistent with historical actuals. Out-years are projected flat since many of the revenue items in this category are variable in nature.

Reimbursements include miscellaneous reimbursement amounts and prior-year expenditure refunds. A slight decrease is projected in FY2021 for this revenue category based on historical trend.

Other Revenue includes the sale of development properties and other miscellaneous revenues. To reduce the City's reliance on one-time revenue sources, FY2021 and all the years to come have no anticipated sale of City properties. In principle, the City does not sell assets that generate annual revenue to the City. There is a slight decrease in FY2021 due to reflect the absence of sale of City properties and assets.

Other Financing Sources include transfers from other funds. The Hartford Parking Facilities Enterprise Fund, which passes the net revenue generated by the Hartford Parking Authority to the General Fund, reflects a decrease from FY2020 levels due to the projected fiscal impact of the COVID-19 pandemic. This revenue category is projected to recover in future years. The Special Police Services Fund, which accounts for all police private duty activity, is held flat at the FY2020 level of \$2.750 million. Reimbursement for expenses incurred at the XL Center will impact the City's ability to meet this revenue target. Any unfavorable net position in the Special Private Duty jobs internal service fund will require funding from the General Fund to rectify. Revenues for Downtown North associated with the baseball stadium have been reduced to zero from \$1 million in FY2020 due to the projected fiscal impact of the COVID-19 pandemic on events in Downtown North. Other Financing Sources includes the continued \$10 million corporate contribution to the City of Hartford.

Assumptions for Expenditure Forecast:

Payroll/Personal Services

Payroll is a broad expenditure line item that includes salary expenses for full-time, part-time, and seasonal workers, as well as other associated costs including, but not limited to, overtime, holiday pay, and shift differential. For FY2021 to FY2025, Payroll/Personal Services in operating departments is projected to increase annually by 1.6% on average. The FY2021 Adopted Budget includes a headcount of 1,391. The expenditure forecast assumes a level headcount.

Benefits and Insurances

In the FY2021 Adopted Budget, Benefits & Insurances, which includes health insurance, pension, property and liability insurances, workers' compensation and other benefits, are projected to decrease by 0.3%, or \$276,521 due to lower expenses in cashouts, health care claims, general liability insurances, Social Security taxes, and unemployment insurance, offset by an increase in Citywide pension expenses.

Health

The City has a self-insured health model and the Health Benefits budget reflects the net medical, pharmacy and dental costs after employee contributions for approximately 2,798 active members and 1,894 retirees. Health costs, including medical, prescription and dental, reflect the claim trend experience adjusted for industry standard annual medical and pharmacy inflation of approximately 7% and a 2% Claims Margin. Full-time City employees, in accordance with bargaining agreements, have moved from a Preferred Provider Organization Plan (PPO) to a High Deductible Health Plan (HDHP) with a Health Savings Account (HSA) and a partial, employer-funded deductible. In addition, Medicare retirees over age 65 moved to the Medicare Advantage plan consistent with the State effective 7/1/2018.

Health Benefits reflect a decrease of approximately \$0.49 million compared to the FY2020 Adopted Budget due to favorable claims trend, offset by an increase in Health Insurance Waiver costs. Annual escalation is consistently forecasted at 7% throughout FY2022-FY2025.

Pension

In total the City's pension budget increases by \$1.20 million from the FY2020 Adopted to the FY2021 Adopted Budget. Expenses for the City's Municipal Employees Retirement Plan (MERF) increase by \$2.79 million, and are budgeted based on actuarial valuation as of July 1st, 2019 prepared by Hooker and Holcomb as approved entirely by the City's Pension Commission. The actuarially determined employer contribution (ADEC) for FY2021 is \$50.92 million, comprised of \$43.65 million for the City's Police, Fire and Municipal employees, \$1.03 million for the Hartford Public Library (funded within the HPL appropriation) and \$6.24 million for the Board of Education. The FY2021 Adopted Budget fully funds the ADEC, consistent with historical practice and in line with the contract assistance agreement executed with the State of Connecticut. Higher MERF expenses are partially offset by a \$1.73 million reduction in cashouts.

The City's FY2021 MERF contribution of \$43.65 million, budgeted within Benefits and Insurances, is an increase of approximately \$2.79 million from the FY2020 Adopted Budget. This is primarily due to higher payroll as the actuarial valuation has been updated to reflect City estimated payrolls as of July 1, 2019. The FY2021 Adopted Budget reflects a 7.25% rate of return and out-year forecasts currently assume a 7.25% rate of return in FY2022-FY2025. The FY2021-FY2025 Forecast Municipal Budget (excluding Education) fully funds the municipal portion of the ADEC, which is estimated at \$45.7 million for FY2022 and grows to \$47.6 million in FY2025. Full funding of the pension ADEC is a requirement of the City's contract assistance agreement with the State.

The City's Connecticut Municipal Employees Retirement System (CMERS) plan for the Local 1716 bargaining unit is funded at \$1.95 million with 3% escalation in the out-years. Funding for the City's closed pension plans for Fire and Police decrease by roughly \$114,600 from the FY2020 Adopted Budget to the FY2021 Adopted Budget. Pension expenses for these two closed plans, which have declining numbers of members, are forecasted to remain flat in out-years. In addition, payouts associated with vacation and sick exchange are projected to decrease from the FY2021 Adopted Budget.

In FY2022 and beyond, total Benefits and Insurances expenses stabilize at approximately 4.2% annual growth for the remaining years.

Debt Service and Other Capital

Under the contract assistance agreement between the City and the State of Connecticut, principal and interest payments for existing acquired and restructured general obligation (GO) bonds will be paid by the State of Connecticut. The FY2021-FY2025 forecast does not include the debt service for the City's general obligation bonded debt. The City will continue to service the Hartford Stadium Authority Revenue Bonds and therefore this debt service is appropriately budgeted within the debt service forecast at \$4.6 million annually. The debt service line item also includes the GILOT (Grant in Lieu of Taxes) debt service related to a past CBRA (Connecticut Brownfields Redevelopment Authority) project with the University of Hartford. The Debt Service and Other Capital line item does not include any funding for new debt issuance. The City will manage its Capital Improvement Program to meet basic City infrastructure on a PAYGO (pay-as-you-go) basis for fiscal years 2021-2025.

Education

The City's education contribution to the Hartford Public Schools is projected to be flat in the out-year forecast. The Hartford Public School System continues to receive additional funding directly from Grants and other Special Funds.

Hartford Public Library

The out-year forecast for the Hartford Public Library assumes no changes in the current service model and adjusts for increases in healthcare costs and pension consistent with the City's pension actuarial consultant projections.

Utilities

The City uses data from multiple sources in projecting future utilities expenses. Expenses incurred in the current and prior fiscal years are analyzed, and are provided to an energy consultant for its reference in developing expense projections for specific accounts including electricity and piped gas. Energy pricing data from the U.S. Energy Information Administration (EIA) Web site are reviewed and used to estimate escalation in utility costs. Estimated changes in consumption and existing contracts are among the additional information considered when projecting expenses.

- Electricity: For FY2021, the Adopted Budget reflects a 4.6% decrease from the FY2020 Adopted Budget and a 7.9% increase above currently projected FY2020 expenses. Electricity expenses have been trending lower since FY2018, primarily due to LED lighting retrofit projects but partly also due to relatively low electricity supply rates. The retrofitting of City streetlights with LEDs reduced electricity consumption in the streetlight rate class by 37% from FY2018 to FY2020, and multiple interior LED lighting retrofit projects are also reducing electricity consumption. These consumption reductions offset higher electricity supply rates in FY2020. The City's electricity supplier declared bankruptcy in November 2019, and the rates charged by the new supplier through the first half of FY2021 are approximately 18% higher than the rates of the previous supplier. Electricity delivery rates were flat in FY2020 and are projected to increase 1% in FY2021. Using U.S. EIA data, escalation rates for FY2022 FY2025 were obtained; they range from 1.9% to 3.8% and have an annual average increase of 2.7%.
- Piped Heat and A/C: The FY2021 Adopted Budget for heated and chilled water supplied by Hartford Steam Company (HSC) is 14.2% lower than the FY2020 Adopted Budget. One reason for the reduced budget is that when the FY2020 Budget was being developed in FY2019, equipment malfunctions in one of the two buildings served by this account contributed to higher account costs. In addition to these malfunctions being corrected, projected FY2020 expenses are considerably lower than the FY2020 Adopted Budget because the winter season in FY2020 was unusually mild. The FY2021 Adopted Budget for this account was set approximately equal to FY2019 actual expenses and is 41.6% above currently projected FY2020 expenses. Although HSC can use different fuels for providing heating and cooling, escalation rates were based on natural gas data obtained from the U.S. EIA Web site, which projected that natural gas prices will be 5.3% higher in CY2021 than in CY2020. Using U.S. EIA data, escalation rates for FY2022 FY2025 range from 0.7% to 8.5% and have an annual average increase of 4.0%.
- Piped Gas: The FY2021 Adopted Budget for natural gas provided by Connecticut Natural Gas Corporation matches the FY2020 Adopted Budget and is 3.9% higher than currently projected FY2020 expenses. The margin between FY2021 budgeted expenses and currently projected FY2020 expenses for this account is lower than for the Piped Heat & A/C account due to the projection for this account's FY2020 expenses being more conservative. Expenses for this account typically exhibit more variability from year-to-year than expenses for the Piped Heat & A/C account. Escalation rates for this account in FY2022-FY2025 match those for the Piped Heat and A/C account.
- Gasoline: For FY2021, the Adopted Budget for gasoline includes a 6.3% increase over the FY2020 Adopted Budget and a 4.3% increase over currently projected FY2020 expenses. A gasoline supply contract extending through FY2021 was executed in January 2020 with rates slightly below those included in the previous contract; the higher budget is due to an increase in prices for natural gas fuels for vehicles that are also paid from this account. In FY2021, these natural gas expenses are estimated to comprise approximately 14% of account expenses. Using U.S. EIA data for gasoline, escalation rates for this account in FY2022 FY2025 range from 0.9% to 3.4% and have an annual average increase of 2.2%.
- Diesel Fuel: The FY2021 Adopted Budget for diesel fuel is 8.1% lower than the FY2020 Adopted Budget and 9.8% lower than currently projected FY2020 expenses. In January 2020, the City executed a diesel fuel contract for FY2021 with a price that is 9.8% lower than the price paid in FY2020. Escalation rates for this account in FY2022 FY2025 range from 2.9% to 4.2% and have an annual average increase of 3.5%.
- Water: This account funds potable water supply and fire hydrant maintenance by the MDC (Metropolitan District Commission). The FY2021 Adopted Budget is 3.6% higher than both the FY2020 Adopted Budget and currently projected FY2020 expenses. This account includes a contingency margin partly due to the effect of weather on water consumption at spray parks, and because maintenance fees per fire hydrant, which combined comprise roughly 20% of account expenses, have increased at an average annual rate of more than 7.7% over the past six years. Escalation rates for FY2022 FY2025 are a flat 5.0%.

• Metropolitan District: This account funds payment of the tax on Hartford as a member municipality for sewer services. MDC allocations are developed on a calendar year basis and are based partly on the estimated property tax revenues for a 3-year period that are received by member municipalities. The FY2021 Adopted Budget is 4.6% higher than the FY2020 Adopted Budget amount, which matches currently projected FY2020 expenses, and is based on the MDC's CY2020 tax levy and the method it followed in previous years for allocating future levy increases among calendar year quarters. The CY2020 tax levy identifies amounts for the first two FY2021 quarterly invoices; the last two FY2021 quarterly invoices can be estimated based on the aforementioned method. In the past four fiscal years, annual expense increases have ranged from 4.3% to 12.3% and have averaged 7.2%. The escalation rate used for FY2022 - FY2025 therefore is a flat 7.2%.

FIVE-YEAR OUTLOOK ¹	FY2021	FY2022	FY2023	FY2024	FY2025
	ADOPTED	FORECAST	FORECAST	FORECAST	FORECAST
Revenues	567,758,310	575,911,752	583,491,742	590,132,874	600,404,232
Expenditures	567,758,310	580,764,182	588,406,230	595,042,742	605,309,711
Surplus / (Deficit)	0	(4,852,430)	(4,914,488)	(4,909,869)	(4,905,480)
Efficiencies and Other Mitigation	0	4,852,430	4,914,488	4,909,869	4,905,480
Revised Surplus (Deficit)	0	0	0	0	0

¹ Summary tables are rounded.





GENERAL FUND REVENUE AND EXPENDITURES

	CENERAL I OND REVENUE AND EXI ENDITORES						
GENERAL FUND	FY2019 ACTUAL	FY2020 ADOPTED	FY2020 REVISED	FY2021 ADOPTED	FY2022 FORECAST	Adopted FY2021 to Adopted FY2020 \$ Variance	Adopted FY2021 to Adopted FY2020 % Variance
Revenue Analysis							
General Property Taxes	277,053,297	283,570,266	283,570,266	281,967,014	287,720,003	(1,603,252)	-0.6%
Licenses and Permits	6,378,386	6,040,406	6,040,406	6,161,581	6,326,252	121,175	2.0%
Fines, Forfeits & Penalties	249,446	190,000	190,000	194,282	190,000	4,282	2.3%
Revenue Money and Property	4,274,741	4,003,465	4,003,465	2,478,879	2,514,216	(1,524,586)	-38.1%
ntergovernmental Revenues ¹	307,019,577	259,580,413	259,580,413	258,570,285	258,934,709	(1,010,128)	-0.4%
Charges for Services	4,167,429	2,967,964	2,967,964	3,087,015	3,182,444	119,051	4.0%
Reimbursements	122,833	135,440	135,440	121,624	144,340	(13,816)	-10.2%
Other Revenues	451,813	238,650	238,650	236,134	345,650	(2,516)	-1.1%
Other Financing Sources	10,089,325	16,554,137	16,554,137	14,941,496	16,554,137	(1,612,641)	-9.7%
General Fund Total Revenues	609,806,845	573,280,741	573,280,741	567,758,310	575,911,752	(5,522,431)	-1.0%
Expenditure Analysis							
General Government	17,309,488	18,786,760	19,132,864	19,770,697	19,971,839	983,937	5.2%
nfrastructure	13,176,086	15,595,312	15,595,312	16,237,382	16,360,117	642,070	4.1%
Development Services	3,290,211	4,020,079	4,020,079	4,281,035	4,322,762	260,956	6.5%
lealth and Human Services	3,325,808	5,063,719	5,063,719	5,263,784	5,305,356	200,065	4.0%
Ion-Public Safety Expenditures	37,101,593	43,465,870	43,811,974	45,552,898	45,960,074	2,087,028	4.8%
Public Safety	75,775,725	84,712,806	84,712,806	84,197,366	87,073,534	(515,440)	-0.6%
Public Safety Expenditures	75,775,725	84,712,806	84,712,806	84,197,366	87,073,534	(515,440)	-0.6%
Operating Department Expenditures	112,877,318	128,178,676	128,524,780	129,750,264	133,033,608	1,571,588	1.2%
enefits and Insurances	84,071,987	94,148,565	94,148,565	93,872,044	100,585,548	(276,521)	-0.3%
ebt Service and Other Capital ¹	77,971,699	16,310,036	16,310,036	11,697,446	13,161,977	(4,612,590)	-28.3%
Ion-Operating Department Expenditures	44,459,898	42,428,873	42,082,769	40,089,595	41,340,190	(2,339,278)	-5.5%
Sundry Expenditures	206,503,583	152,887,474	152,541,370	145,659,085	155,087,715	(7,228,389)	-4.7%
Municipal Expenditures	319,380,901	281,066,150	281,066,150	275,409,349	288,121,323	(5,656,801)	-2.0%
ducation	281,242,396	284,013,274	284,013,274	284,013,274	284,013,274	0	0.0%
Education Expenditures	281,242,396	284,013,274	284,013,274	284,013,274	284,013,274	0	0.0%
lartford Public Library	1,483,334	8,201,317	8,201,317	8,335,687	8,629,584	134,370	1.6%
Library Expenditures	1,483,334	8,201,317	8,201,317	8,335,687	8,629,584	134,370	1.6%
General Fund Total Expenditures	602,106,630	573,280,741	573,280,741	567,758,310	580,764,182	(5,522,431)	-1.0%
Committed Fund Balance for BOE⁴	(2,933,147)	0	0	0	0	0	
Net Surplus / (Deficit)	4,767,068	0	0	0	(4,852,430)	0	
the state of the s							

¹ FY2019 Actual State Contract Assistance (\$48.6 million) is included above. The State's Contract Assistance amounts for FY2020 and FY2021 are not reflected in the budgeted amount above and are presented in page 6-9.

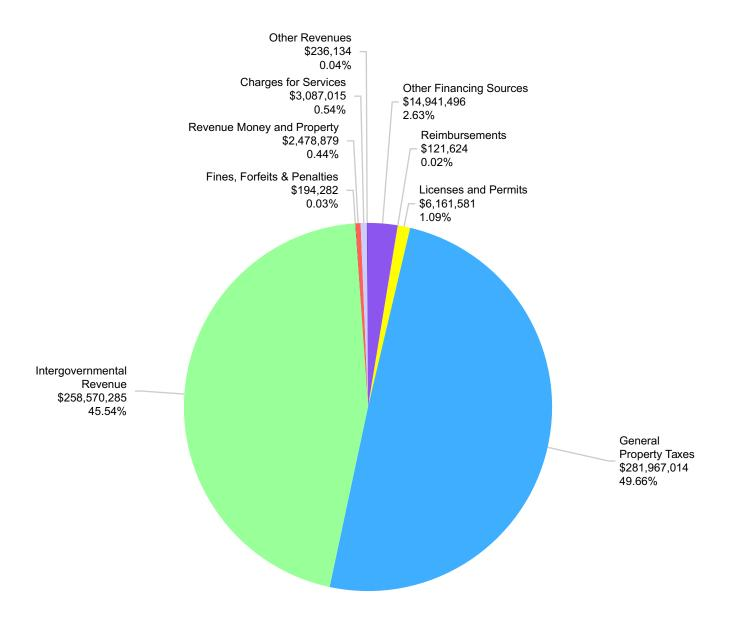
² All Actual data shown on a cash basis.

³ Summary tables are rounded.

⁴ City Council Resolution item number 21, dated August 2019, committed \$2.9M of the General Fund fund balance in FY2019 to be used for education services.

City of Hartford General Fund Revenues

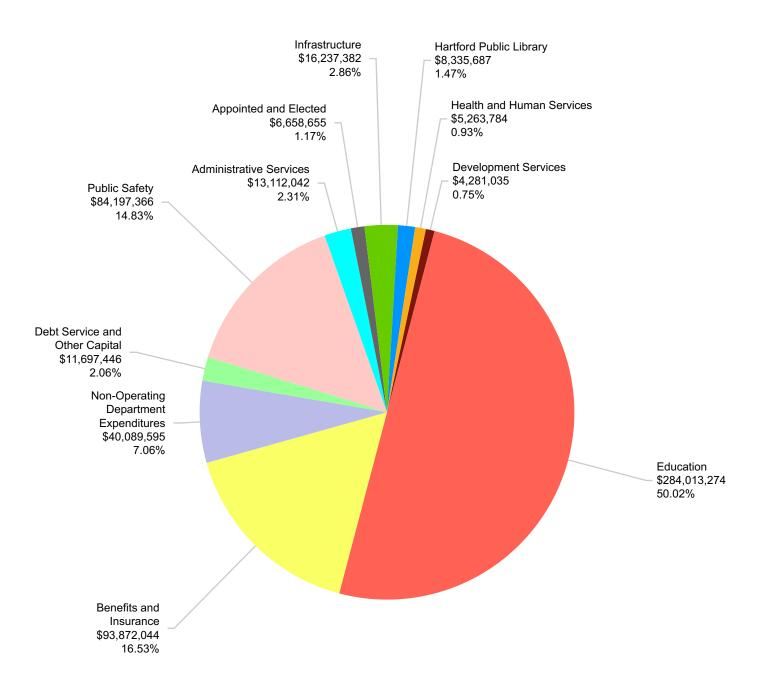
FY2021 Adopted Budget Total: \$567,758,310



¹ Summary tables are rounded.

City of Hartford General Fund Expenditures

FY2021 Adopted Budget Total: \$567,758,310



¹ Summary tables are rounded.

GENERAL FUND REVENUE BUDGET

DEPARTMENT	FY2019 ACTUAL	FY2020 ADOPTED	FY2020 REVISED	FY2021 ADOPTED	FY2022 FORECAST	Adopted FY2021 to Adopted FY2020 \$ Variance	Adopted FY2021 to Adopted FY2020 % Variance
Mayor's Office	399	1,475	1,475	721	1,475	(754)	-51.1%
Court of Common Council	0	0	0	0	0	0	
Treasurer	3,360,903	3,020,249	3,020,249	1,517,256	1,515,000	(1,502,993)	-49.8%
Registrars of Voters	170	0	0	0	0	0	
Corporation Counsel	232,673	3,750	3,750	3,750	100,750	0	0.0%
Town and City Clerk	3,093,061	2,405,026	2,405,026	2,418,744	2,505,256	13,718	0.6%
Internal Audit	0	0	0	0	0	0	
Office of Chief Operating Officer	0	17,500	17,500	0	17,500	(17,500)	-100.0%
Total Appointed and Elected	6,687,205	5,448,000	5,448,000	3,940,471	4,139,981	(1,507,529)	-27.7%
Metro Hartford Innovation Services	0	0	0	0	0	0	
Finance	402,800,561	367,963,594	367,963,594	364,518,937	372,175,686	(3,444,657)	-0.9%
Human Resources	27,247	30,150	30,150	22,470	30,150	(7,680)	-25.5%
Office of Management, Budget and Grants	0	0	0	0	0	0	
Families, Children, Youth and Recreation	5,088	3,000	3,000	3,000	3,000	0	0.0%
Total Administrative Services	402,832,896	367,996,744	367,996,744	364,544,407	372,208,836	(3,452,337)	-0.9%
Total General Government	409,520,101	373,444,744	373,444,744	368,484,878	376,348,817	(4,959,866)	-1.3%
Public Works	1,665,631	1,682,939	1,682,939	1,580,188	1,733,015	(102,751)	-6.1%
Total Infrastructure	1,665,631	1,682,939	1,682,939	1,580,188	1,733,015	(102,751)	-6.1%
Development Services	6,020,113	5,650,389	5,650,389	5,807,471	5,938,320	157,082	2.8%
Total Development Services	6,020,113	5,650,389	5,650,389	5,807,471	5,938,320	157,082	2.8%
Health and Human Services	412,620	451,775	451,775	420,200	463,795	(31,575)	-7.0%
Total Health and Human Services	412,620	451,775	451,775	420,200	463,795	(31,575)	-7.0%
Total Non-Public Safety Dept.	417,618,465	381,229,847	381,229,847	376,292,737	384,483,947	(4,937,110)	-1.3%
Fire	540,447	291,360	291,360	408,497	376,079	117,137	40.2%
Police	3,305,284	2,825,220	2,825,220	2,832,520	2,825,470	7,300	0.3%
Emergency Services and Telecommunications	244,389	190,000	190,000	188,300	190,000	(1,700)	-0.9%
Total Public Safety Dept.	4,090,120	3,306,580	3,306,580	3,429,317	3,391,549	122,737	3.7%
Total Operating Dept.	421,708,585	384,536,427	384,536,427	379,722,054	387,875,496	(4,814,373)	-1.3%
Debt Service and Other Capital	0	0	0	0	0	0	
Total Debt Service & Other Capital	0	0	0	0	0	0	
Total Sundry	0	0	0	0	0	0	
Total Municipal	421,708,585	384,536,427	384,536,427	379,722,054	387,875,496	(4,814,373)	-1.3%
Education	188,098,260	188,744,314	188,744,314	188,036,256	188,036,256	(708,058)	-0.4%
Total Education	188,098,260	188,744,314	188,744,314	188,036,256	188,036,256	(708,058)	-0.4%
Hartford Public Library	0	0	0	0	0	0	
Total Library	0	0	0	0	0	0	
General Fund Total	609,806,845	573,280,741	573,280,741	567,758,310	575,911,752	(5,522,431)	-1.0%
Committed Fund Balance for BOE ²	(2,933,147)	0	0	0	0	0	

¹ Summary tables are rounded.

² City Council Resolution item number 21, dated August 2019, committed \$2.9M of the General Fund fund balance in FY2019 to be used for education services.

¹ All Actual data shown on a cash basis.

² Summary tables are rounded.

ALL FUNDS REVENUE BUDGET SUMMARY - FY20211

	Municipal General Fund Operating Departments	Municipal Other Fund Operating Departments ²	Capital Improvement Plan	Education Other Funds	Library Other Funds	TOTAL ALL FUNDS
Department		<u> </u>				
Mayor's Office	721	82,416	0	0	0	83,137
Court of Common Council	0	0	0	0	0	0
Treasurer	1,517,256	0	0	0	0	1,517,256
Registrars of Voters	0	0	0	0	0	0
Corporation Counsel	3,750	0	0	0	0	3,750
Town and City Clerk	2,418,744	9,500	0	0	0	2,428,244
Internal Audit	0	0	0	0	0	0
Office of Chief Operating Officer	0	0	0	0	0	0
Total Appointed and Elected	3,940,471	91,916	0	0	0	4,032,387
Metro Hartford Innovation Services	0	0	0	0	0	0
Finance	364,518,937	0	0	0	0	364,518,937
Human Resources	22,470	0	0	0	0	22,470
Office of Management, Budget and Grants	0	9,196,893	0	0	0	9,196,893
Families, Children, Youth and Recreation	3,000	13,633,008	0	0	0	13,636,008
Total Administrative Services	364,544,407	22,829,901	0	0	0	387,374,308
Total General Government	368,484,878	22,921,817	0	0	0	391,406,695
Public Works	1,580,188	30,134,609	0	0	0	31,714,797
Total Infrastructure	1,580,188	30,134,609	0	0	0	31,714,797
Development Services	5,807,471	52,710,330	0	0	0	58,517,801
Total Development Services	5,807,471	52,710,330	0	0	0	58,517,801
Health and Human Services	420,200	6,521,581	0	0	0	6,941,781
Total Health and Human Services	420,200	6,521,581	0	0	0	6,941,781
Total Non-Public Safety Dept.	376,292,737	112,288,337	0	0	0	488,581,074
Fire	408,497	1,257,452	0	0	0	1,665,949
Police	2,832,520	2,584,981	0	0	0	5,417,501
Emergency Services and Telecommunications	188,300	1,952,059	0	0	0	2,140,359
Total Public Safety Dept.	3,429,317	5,794,492	0	0	0	9,223,809
Total Operating Dept.	379,722,054	118,082,829	0	0	0	497,804,883
Benefits and Insurances	0	0	0	0	0	0
Debt Service And Other Capital	0	0	0	0	0	0
Non-Operating Department Expenditures	0	0	0	0	0	0
Total Sundry	0	0	0	0	0	0
Capital Improvement	0	0	35,412,840	0	0	35,412,840
Total Capital Improvement	0	0	35,412,840	0	0	35,412,840
Total Municipal	379,722,054	118,082,829	35,412,840	0	0	533,217,723
Education	188,036,256	0	0	132,571,424	0	320,607,680
Total Education	188,036,256	0	0	132,571,424	0	320,607,680
Hartford Public Library	0	0	0	0	2,783,327	2,783,327
Total Hartford Public Library	0	0	0		2,783,327	2,783,327

Summary tables are rounded.
 Projected grant awards by department; more details contained in Grant Funding section of this document.

ALL FUNDS EXPENDITURES BUDGET SUMMARY - FY20211

	Municipal General Fund Operating Departments	Municipal Other Fund Operating Departments ²	Capital Improvement Plan	Education Other Funds	Library Other Funds	TOTAL ALL FUNDS
Department						
Mayor's Office	603,584	82,416	0	0	0	686,000
Court of Common Council	594,815	0	0	0	0	594,815
Treasurer	487,540	0	0	0	0	487,540
Registrars of Voters	472,452	0	0	0	0	472,452
Corporation Counsel	1,829,808	0	0	0	0	1,829,808
Town and City Clerk	793,100	9,500	0	0	0	802,600
Internal Audit	510,567	0	0	0	0	510,567
Office of Chief Operating Officer	1,366,789	0	0	0	0	1,366,789
Total Appointed and Elected	6,658,655	91,916	0	0	0	6,750,571
Metro Hartford Innovation Services	3,167,436	0	0	0	0	3,167,436
Finance	3,609,199	0	0	0	0	3,609,199
Human Resources	1,459,364	0	0	0	0	1,459,364
Office of Management, Budget and Grants	1,199,258	9,196,893	0	0	0	10,396,151
Families, Children, Youth and Recreation	3,676,785	13,633,008	0	0	0	17,309,793
Total Administrative Services	13,112,042	22,829,901	0	0	0	35,941,943
Total General Government	19,770,697	22,921,817	0	0	0	42,692,514
Public Works	16,237,382	30,134,609	0	0	0	46,371,991
Total Infrastructure	16,237,382	30,134,609	0	0	0	46,371,991
Development Services	4,281,035	52,710,330	0	0	0	56,991,365
Total Development Services	4,281,035	52,710,330	0	0	0	56,991,365
Health and Human Services	5,263,784	6,521,581	0	0	0	11,785,365
Total Health and Human Services	5,263,784	6,521,581	0	0	0	11,785,365
Total Non-Public Safety Dept.	45,552,898	112,288,337	0	0	0	157,841,235
Fire	35,345,057	1,257,452	0	0	0	36,602,509
Police	44,948,288	2,584,981	0	0	0	47,533,269
Emergency Services and Telecommunications	3,904,021	1,952,059	0	0	0	5,856,080
Total Public Safety Dept.	84,197,366	5,794,492	0	0	0	89,991,858
Total Operating Dept.	129,750,264	118,082,829	0	0	0	247,833,093
Benefits and Insurances	93,872,044	0	0	0	0	93,872,044
Debt Service and Other Capital	11,697,446	0	0	0	0	11,697,446
Non-Operating Department Expenditures	40,089,595	0	0	0	0	40,089,595
Total Sundry	145,659,085	0	0	0	0	145,659,085
Capital Improvement	0	0	35,412,840	0	0	35,412,840
Total Capital Improvement	0	0	35,412,840	0	0	35,412,840
Total Municipal	275,409,349	118,082,829	35,412,840	0	0	428,905,018
Education	284,013,274	0	0	132,571,424	0	416,584,698
Total Education	284,013,274	0	0	132,571,424	0	416,584,698
Hartford Public Library	8,335,687	0	0		2,783,327	11,119,014
Total Hartford Public Library	8,335,687	0	0	0	2,783,327	11,119,014
Fund Total	567,758,310	118,082,829	35,412,840	132,571,424	2,783,327	856,608,730

Summary tables are rounded.
 Projected grant awards by department; more details contained in Grant Funding section of this document.

GENERAL FUND EXPENDITURES AS A PERCENT OF TOTAL GENERAL FUND BUDGET

Department	FY2021 Adopted	Percent of Total General Fund Budget
Mayor's Office	603,584	0.11%
Court of Common Council	594,815	0.10%
City Treasurer	487,540	0.09%
Registrars of Voters	472,452	0.08%
Corporation Counsel	1,829,808	0.32%
Town and City Clerk	793,100	0.14%
Internal Audit	510,567	0.09%
Office of Chief Operating Officer	1,366,789	0.24%
Total Appointed and Elected	6,658,655	1.17%
Metro Hartford Innovation Services	3,167,436	0.56%
Finance	3,609,199	0.64%
Human Resources	1,459,364	0.26%
Office of Management, Budget and Grants	1,199,258	0.21%
Families, Children, Youth and Recreation	3,676,785	0.65%
Total Administrative Services	13,112,042	2.31%
Total General Government	19,770,697	3.48%
Fire	35,345,057	6.23%
Police	44,948,288	7.92%
Emergency Services and Telecommunications	3,904,021	0.69%
Total Public Safety	84,197,366	14.83%
Public Works	16,237,382	2.86%
Total Infrastructure	16,237,382	2.86%
Development Services	4,281,035	0.75%
Total Development Services	4,281,035	0.75%
Health and Human Services	5,263,784	0.93%
Total Health and Human Services	5,263,784	0.93%
Total Municipal Operating Departments	129,750,264	22.85%
Sundry		
Benefits and Insurances	93,872,044	16.53%
Debt Service and Other Capital	11,697,446	2.06%
Non-Operating Department Expenditures	40,089,595	7.06%
Total Sundry	145,659,085	25.66%
Total Municipal	275,409,349	48.51%
Hartford Public Library	8,335,687	1.47%
Total Hartford Public Library	8,335,687	1.47%
Education	284,013,274	50.02%
Total Education	284,013,274	50.02%
General Fund Total	567,758,310	100.00%

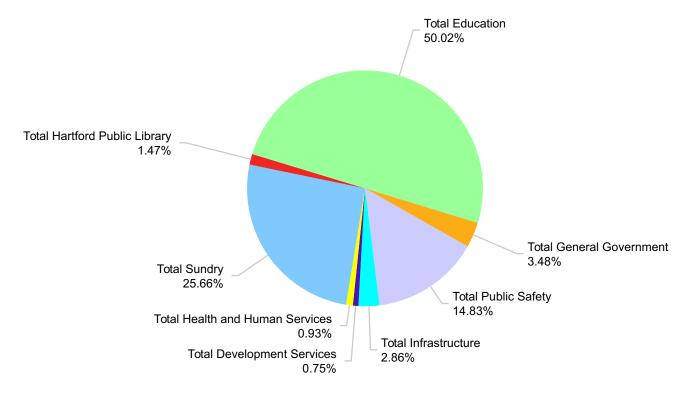
¹ Summary tables are rounded.

GENERAL FUND EXPENDITURES AS A PERCENT OF NON-EDUCATION GENERAL FUND BUDGET

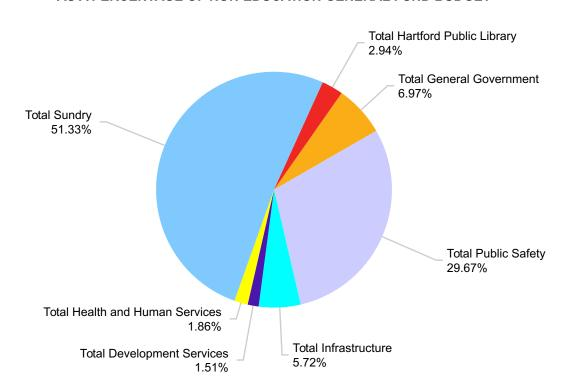
Department	FY2021 Adopted	Percent of Total Non-Education General Fund Budget
Mayor's Office	603,584	0.21%
Court of Common Council	594,815	0.21%
City Treasurer	487,540	0.17%
Registrars of Voters	472,452	0.17%
Corporation Counsel	1,829,808	0.64%
Town and City Clerk	793,100	0.28%
Internal Audit	510,567	0.18%
Office of Chief Operating Officer	1,366,789	0.48%
Total Appointed and Elected	6,658,655	2.35%
Metro Hartford Innovation Services	3,167,436	1.12%
Finance	3,609,199	1.27%
Human Resources	1,459,364	0.51%
Office of Management, Budget and Grants	1,199,258	0.42%
Families, Children, Youth and Recreation	3,676,785	1.30%
Total Administrative Services	13,112,042	4.62%
Total General Government	19,770,697	6.97%
Fire	35,345,057	12.46%
Police	44,948,288	15.84%
Emergency Services and Telecommunications	3,904,021	1.38%
Total Public Safety	84,197,366	29.67%
Public Works	16,237,382	5.72%
Total Infrastructure	16,237,382	5.72%
Development Services	4,281,035	1.51%
Total Development Services	4,281,035	1.51%
Health and Human Services	5,263,784	1.86%
Total Health and Human Services	5,263,784	1.86%
Total Municipal Operating Departments	129,750,264	45.73%
Sundry		
Benefits and Insurances	93,872,044	33.08%
Debt Service and Other Capital	11,697,446	4.12%
Non-Operating Department Expenditures	40,089,595	14.13%
Total Sundry	145,659,085	51.33%
Total Municipal	275,409,349	97.06%
Hartford Public Library	8,335,687	2.94%
Total Hartford Public Library	8,335,687	2.94%
Total Non-Education General Fund	283,745,036	100.00%
Education	284,013,274	
Total Education	284,013,274	
General Fund Total	567,758,310	

¹ Summary tables are rounded.

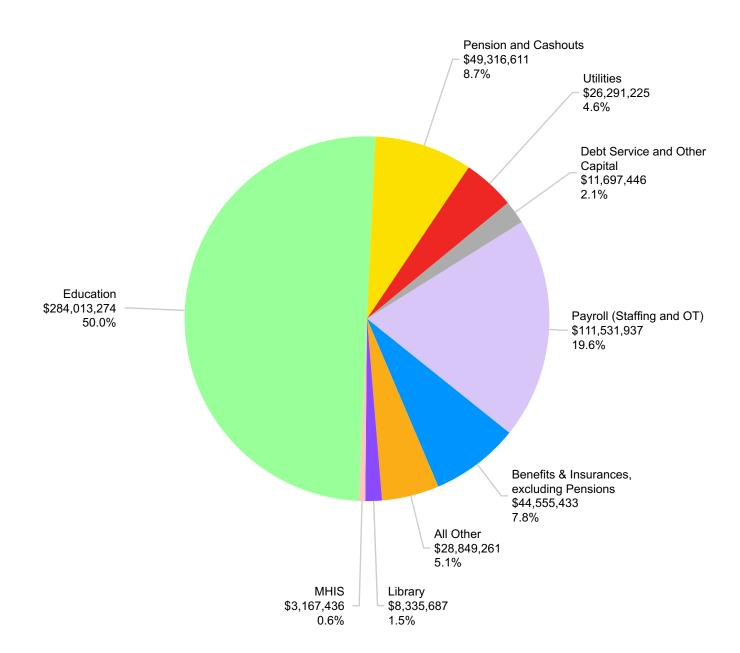
GENERAL FUND EXPENDITURES AS A PERCENTAGE OF TOTAL GENERAL FUND BUDGET



GENERAL FUND EXPENDITURES AS A PERCENTAGE OF NON-EDUCATION GENERAL FUND BUDGET



Components of the Expenditure Base FY2021 Adopted Budget Total: \$567,758,310



All Other includes, but is not limited to, expenses associated with Legal Services and Settlements, City Services, Payments to Community Based Organizations, Statutory Relocation Expenses, Leases, Equipment, Technology, Maintenance and Repairs, Contracted Services, Elections and Other Supplies.

STATEMENT OF REVENUES, EXPENDITURES AND CHANGES IN FUND BALANCES GOVERNMENTAL FUNDS FOR THE YEAR ENDED JUNE 30, 2019 (IN THOUSANDS) 1

			Community				
		Capital	Development			Non-major	Total
		Improvement	Loan and	Debt	Educational	Governmental	
Revenues:	General	Fund	Grant	Service	Grants	Funds	Funds
Property taxes	278,967						278,967
Licenses, permits, and other	210,501						210,501
charges	6,630						6,630
Intergovernmental revenues	327,441	64,663			132,011	107,547	631,662
Charges for services	2,255					10,467	12,722
Use of property	1,153						1,153
Investment income	3,121		96	1,375		1,045	5,637
Miscellaneous	10,380	384	1,398	3		(193)	
Total revenues	629,947	65,047	1,494	1,378	132,011	118,866	948,743
Expenditures:							
Current:							
General government	12,991					922	13,913
Public safety	75,775					14,184	89,959
Public works	13,176					3	13,179
Development and community affairs	3,290		1,387			6,451	11,128
Human services	2,645					57,187	59,832
Education	301,665				134,434	19,244	455,343
Recreation and culture	9,360					12,193	21,553
Benefits and insurance	87,260						87,260
Other	33,525						33,525
Capital outlay		89,480				2,206	91,686
Debt service	401			61,637		2,297	64,335
Total expenditures	540,088	89,480	1,387	61,637	134,434	114,687	941,713
Excess (deficiency) of revenues over							
expenditures	89,859	(24,433)	107	(60,259)	(2,423)	4,179	7,030
Other Financing Sources (Uses):							
Transfers in from other funds	6,949	27,962		48,384	2,073	10,893	96,261
Transfers out to other funds	(89,107)	(240)				(8,044)	(97,391)
Total other financing sources (uses)	(82,158)	27,722	0	48,384	2,073	2,849	(1,130)
•	(,)	,		-,	_,•	_,	(, , , , , ,)
Net Change in Fund Balances	7,701	3,289	107	(11,875)	(350)	7,028	5,900
Fund Balances at Beginning of Year	4,884	654	2,415	41,155	8,097	39,899	97,104
			·	<u> </u>			
Fund Balances at End of Year	12,585	3,943	2,522	29,280	7,747	46,927	103,004

¹ City of Hartford FY2019 Comprehensive Annual Financial Report, Exhibit IV

GENERAL FUND POSITIONS & FULL TIME EQUIVALENTS (FTEs)

	Actu		Adop		Revis		Adop		Forec		
	FY20		FY20		FY20		FY20		FY20		
Non-Public Safety Departments	Positions		Positions		Positions		Positions		Positions	FTEs	
Mayor's Office	11	11.00	11	11.00	11	11.00	7	7.00	7	7.00	
Court of Common Council	7	7.00	7	7.00	7	7.00	7	7.00	7	7.00	
Treasurer	8	8.00	9	5.10	9	5.10	9	5.05	9	5.05	
Registrars of Voters	6	6.00	7	7.00	7	7.00	7	7.00	7	7.00	
Corporation Counsel	12	12.00	16	15.60	16	15.60	16	16.00	16	16.00	
Town and City Clerk	7	7.00	10	10.00	10	10.00	10	10.00	10	10.00	
Internal Audit	5	5.00	5	5.00	5	5.00	5	5.00	5	5.00	
Office of Chief Operating Officer	5	5.00	6	5.75	6	5.75	14	13.75	14	13.75	
Total Appointed and Elected	61	61.00	71	66.45	71	66.45	75	70.80	75	70.80	
Metro Hartford Innovation Services	12	12.00	14	14.00	14	14.00	14	14.00	14	14.00	
Finance	41	41.00	45	44.25	45	44.25	44	43.25	44	43.25	
Human Resources	11	11.00	13	13.00	13	13.00	14	14.00	14	14.00	
Office of Management, Budget and Grants	11	11.00	13	12.41	13	12.41	13	12.41	13	12.41	
Families, Children, Youth and Recreation	10	10.00	11	10.25	11	10.25	12	11.43	12	11.43	
Total Administrative Services	85	85.00	96	93.91	96	93.91	97	95.09	97	95.09	
Total General Government	146	146.00	167	160.36	167	160.36	172	165.89	172	165.89	(
Public Works	176	176.00	197	197.00	197	197.00	206	206.00	206	206.00	i
Total Infrastructure	176	176.00	197	197.00	197	197.00	206	206.00	206	206.00	
Development Services	48	48.00	52	52.42	52	52.42	56	55.72	56	55.72	
Total Development Services	48	48.00	52	52.42	52	52.42	56	55.72	56	55.72	
Health and Human Services	20	20.00	33	31.13	33	31.13	34	32.57	34	32.57	
Total Health and Human Services	20	20.00	33	31.13	33	31.13	34	32.57	34	32.57	
Total Non-Public Safety	390	390.00	449	440.91	449	440.91	468	460.18	468	460.18	
Public Safety Departments											
Fire (sworn)	356	356.00	364	320.15	364	320.15	361	343.75	361	343.75	
Fire (non-sworn)	4	4.00	4	4.00	4	4.00	4	4.00	4	4.00	
Fire Total	360	360.00	368	324.15	368	324.15	365	347.75	365	347.75	
Police (sworn)	396	396.00	472	480.40	472	480.40	458	460.66	458	460.66	
Police (non-sworn)	34	34.00	65	65.00	65	65.00	49	49.00	49	49.00	
Police Total	430	430.00	537	545.40	537	545.40	507	509.66	507	509.66	
Emergency Services and Telecommunications	37	37.00	49	49.00	49	49.00	51	51.00	51	51.00	
Total Public Safety	827	827.00	954	918.55	954	918.55	923	908.41	923	908.41	
Total	1,217	1,217.00	1,403	1,359.46	1,403	1,359.46	1,391	1,368.59	1,391	1,368.59	

¹ The FTE calculation includes positions that are split-funded between the General Fund and Other Funds.





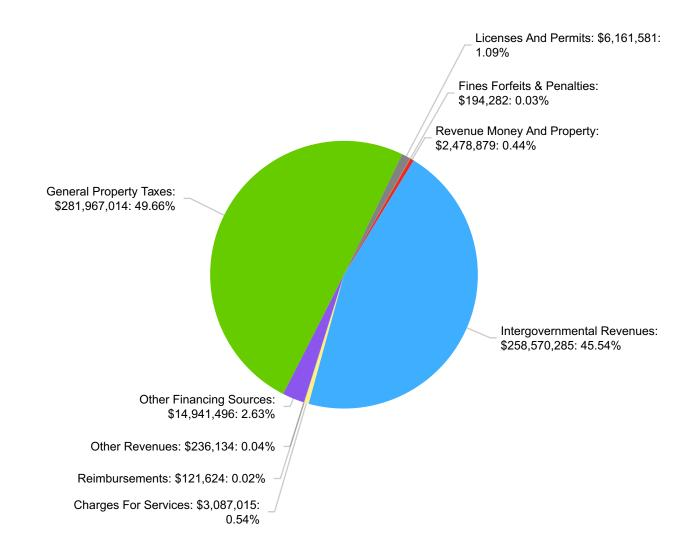


GENERAL FUND REVENUES BY CATEGORY

	ACTUAL	ADOPTED	REVISED	ADOPTED	FORECAST
	FY2019	FY2020	FY2020	FY2021	FY2022
General Property Taxes	277,053,297	283,570,266	283,570,266	281,967,014	287,720,003
Licenses And Permits	6,378,386	6,040,406	6,040,406	6,161,581	6,326,252
Fines, Forfeits, And Penalties	249,446	190,000	190,000	194,282	190,000
Revenue Money And Property	4,274,741	4,003,465	4,003,465	2,478,879	2,514,216
Intergovernmental Revenues ¹	307,019,577	259,580,413	259,580,413	258,570,285	258,934,709
Charges For Services	4,167,429	2,967,964	2,967,964	3,087,015	3,182,444
Reimbursements	122,833	135,440	135,440	121,624	144,340
Other Revenues	451,813	238,650	238,650	236,134	345,650
Other Financing Sources	10,089,325	16,554,137	16,554,137	14,941,496	16,554,137
Total Revenue	609,806,845	573,280,741	573,280,741	567,758,310	575,911,752

¹ FY2019 Actual State Contract Assistance (\$48.6 million) is included above. The State's Contract Assistance amounts for FY2020 and FY2021 are not reflected in the budgeted amount above and are presented in page 6-9.

² Summary tables are rounded.



The Adopted Budget for revenues for fiscal year 2021 totals \$567,758,310 and will be financed from a combination of tax revenue of \$281,967,014 and non-tax revenue of \$285,791,296.

Tax revenue includes the projected current year tax levy of \$272,347,014. The estimated October 1, 2019 taxable Grand List, prepared by the City Assessor in accordance with Connecticut General Statutes, is \$4,057,947,303. An estimated collection rate of 95.96% will require a tax levy of 74.29 mills on all real estate, except motor vehicles, or \$74.29 on each \$1,000 of assessed value. Motor vehicles will require a tax levy of 45 mills, or \$45.00 on each \$1,000 of assessed value. At this collection rate of 95.96%, the value of a mill is approximately \$3,894,006.

A tax analysis chart is included on page 6-3 of the budget book. The chart summarizes the calculation of the tax rate and outlines the estimated adjustments made to the gross tax levy in order to arrive at the current tax budget line item. Adjustments reflect legal additions and deletions, decisions of the Board of Assessment Appeals, abatements for elderly tax relief, adjustments approved by the Committee on Tax Abatement, as well as adjustments to the levy made necessary by tax appeal settlements.

Non-tax revenue includes income from licenses and permits, fines, forfeits and penalties, revenue from money and property, intergovernmental revenue, charges for services, reimbursements, other revenues and other financing sources.

General Fund revenue in the Adopted Budget for fiscal year 2021 is projected to decrease by \$5,522,431 when compared to the fiscal year 2020 Adopted Budget, which totaled \$573,280,741. This decrease in revenues of 1.0% is primarily attributable to lower projected Revenue from Money and Property, Intergovernmental Revenue, and Reimbursements.

GENERAL PROPERTY TAXES

Current year property tax collection for the Adopted Budget for fiscal year 2021 is projected to be \$272,347,014 with an estimated tax collection rate of 95.96%. The October 1, 2019 taxable Grand List totals \$4,057,947,303 before adjustments by the Board of Assessment Appeals. Although the residential assessment ratio remained flat at 35% of market value pursuant to Connecticut General Statute (CGS) Sec. 12-62r, the 2019 Grand List rose by 0.69%. Almost all of the increase in the Grand List was attributable to growth in business personal property assessments, with the large insurance companies adding significantly to their furniture, fixtures, and equipment holdings, as well as Infosys moving in. Personal property assessments rose to \$803,563,510, which is an increase of approximately 6.6% from the previous year. The real estate portion of the Grand List, remaining under pressure from tax appeals, continued to fall, dropping 1.2% to \$2,895,076,336. The total assessed value of motor vehicles rose by 3.7% to a total of \$359,307,457. The exempt real property Grand List, still at 51% of the total assessed value of the City, fell to \$4,146,935,223, mostly due to the demolition of Westbrook Village.

Within the Other Tax Revenue category, income from the collection of taxes levied in prior years is projected to yield \$5,270,000 in FY2021. Income from interest and lien fees placed on delinquent tax accounts are estimated at \$3,800,000.

The following table provides a summary of the calculation of the current year property tax revenue budget.

	FY2019 ADOPTED	FY2020 ADOPTED	FY2021 ADOPTED
Gross Tax Levy	302,969,849	299,410,906	301,464,905
Deletions:			
Tax Abatements	3,310,547	4,839,311	5,182,493
Deletions based on Assessor's Grand List Appeals	500,000	400,000	400,000
Assessment Court Appeals	4,750,000	3,000,000	3,000,000
Motor Vehicle Mill Rate Cap Adjustment	9,686,456	10,149,551	10,524,115
Elderly Tax Adjustments	400,000	400,000	400,000
Real Estate tax lien sale	0	0	400,000
Total Deletions	18,647,003	18,788,862	19,906,608
Additions:			
Pro-Rated Additions	150,000	150,000	150,000
Supplemental Motor Vehicle	2,292,937	2,643,121	2,104,764
Total Additions	2,442,937	2,793,121	2,254,764
Net Tax Adjustments	(16,204,066)	(15,995,741)	(17,651,844)
Adjusted Tax Levy - net of anticipated tax lien sale	286,765,783	283,415,165	283,813,061
Tax Collection Rate - net of tax lien sale effect	95.50%	96.05%	95.96%
Current Year Taxes	273,861,323	272,220,266	272,347,014
Other Tax revenue	10,250,000	11,350,000	9,620,000
Total Tax Revenues	284,111,323	283,570,266	281,967,014
Non-Tax Revenues	285,929,783	289,710,475	285,791,296
TOTAL BUDGET	570,041,106	573,280,741	567,758,310
Net Grand List	4,078,204,992	4,030,298,908	4,057,947,303
Mill Rate	74.29	74.29	74.29
Value of 1 Mill (adjusted for estimated collection rate)	3,894,686	3,871,102	3,894,006

How Your Hartford Property Taxes Are Calculated

For tax purposes, State law requires that municipalities assess all property at 70% of its current fair market value. However, Hartford has received authority to assess residential real estate at a lower assessment ratio in order to regulate the shift in property tax burden to this type of property following revaluations. These ratios have been established as the following: the residential rate has been set to 35%; commercial and industrial real estate, business personal property, and motor vehicles are assessed at 70%. The resulting assessment is multiplied by the mill rate to produce the tax.

ANALYSIS OF GRAND LISTS, TAX LEVIES AND COLLECTIONS GRAND LIST YEARS 1998 - 2019

YEAR OF GRAND LIST	FISCAL YEAR	NET TAXABLE GRAND LIST (000's)	MILL RATE	ADJUSTED LEVY (000's)	PRINCIPAL COLLECTED IN YEAR OF LEVY (000's)	PERCENT OF ADJUSTED LEVY COLLECTED
Actual						
1998	2000	5,790,915	29.50	163,423	157,828	96.58%
1999	2001	3,602,116	47.00	162,587	157,206	96.69%
2000	2002	3,632,040	48.00	166,811	161,646	96.90%
2001	2003	3,606,155	48.00	166,950	158,888	95.17%
2002	2004	3,604,725	52.92	181,814	175,153	96.34%
2003	2005	3,545,600	56.32	193,783	185,278	95.61%
2004	2006	3,509,584	60.82	208,506	198,964	95.42%
2005	2007	3,610,746	64.82	228,300	219,241	96.03%
2006	2008	3,621,178	63.39	228,538	217,856	95.33%
2007	2009	3,451,438	68.34	256,528	231,983	90.43%
2008	2010	3,468,906	72.79	262,987	247,100	93.96%
2009	2011	3,576,212	72.79	268,103	255,008	95.12%
2010	2012	3,738,378	71.79	274,236	257,694	93.97%
2011	2013	3,417,940	74.29	247,247	234,192	94.72%
2012	2014	3,487,781	74.29	252,007	237,732	94.34%
2013	2015	3,535,403	74.29	256,194	245,585	95.86%
2014	2016	3,623,072	74.29	262,887	253,206	96.32%
2015	2017	3,748,677	74.29	257,563	247,432	96.07%
2016	2018	4,133,801	74.29	282,448	270,362	95.77%
2017	2019	4,078,205	74.29	279,414	268,173	95.98%
Revised*						
2018	2020	4,030,299	74.29	283,415	272,220	96.05%
Adopted*						
2019	2021	4,057,948	74.29	283,813	272,347	95.96%

^{*} Estimated - All other data is based on audited collection activity for the respective year of levy.

LICENSES AND PERMITS

Revenues from the Licenses and Permits category are primarily comprised of income from building, electrical, mechanical and plumbing permits. FY2021 Adopted Budget Licenses and Permits revenue reflects an increase of approximately 2.01% over the FY2020 Adopted Budget amount. Historically, permit fees for continued expansion of the plaza work at Traveler's Insurance contributed to an increase in revenues; however, as the projects have been completed, FY2020 had a more conservative Adopted Budget total. For the FY2021 Adopted Budget, permit fees are increased because of a projected expansion of Hartford Hospital, due to the coronavirus pandemic. These estimates are based upon increasing fees to reflect the rate of inflation and the rising cost of doing business.

LICENSES AND PERMITS - FINANCIAL SUMMARY

	FY2019	FY2020	FY2020	FY2021	FY2022
	ACTUAL	ADOPTED	REVISED	ADOPTED	FORECAST
For Street Use	13,000	17,000	17,000	19,448	17,170
Business Licenses	334,273	389,700	389,700	350,662	393,597
Non-Business Licenses & Permits	6,031,113	5,633,706	5,633,706	5,791,471	5,915,485
Total	6,378,386	6,040,406	6,040,406	6,161,581	6,326,252

FINES, FORFEITS AND PENALTIES

The major source of revenue in this category is false alarm citations. The Municipal Code places responsibility firmly on residents and business owners to properly maintain and operate their electronic alarm systems. The ordinance provides for a registration fee of \$15.00 per year and specific fines for repeated false alarms that initiate an emergency response from police, fire or emergency medical personnel.

FINES FORFEITS AND PENALTIES - FINANCIAL SUMMARY

	FY2019	FY2020	FY2020	FY2021	FY2022	
	ACTUAL	ADOPTED	REVISED	ADOPTED	FORECAST	
Fines	249,446	190,000	190,000	194,282	190,000	
Total	249,446	190,000	190,000	194,282	190,000	

REVENUE FROM USE OF MONEY AND PROPERTY

Revenue in this category is derived from short-term investment earnings, rental income from City-owned property, and income from development properties. The Adopted Budget for fiscal year 2021 reflects a decrease from the FY2020 Adopted Budget. The negative variance is primarily due to lower estimated earnings from the City's short-term investments because of declining market interest rates.

The Adopted Budget for fiscal year 2021 includes a projection of \$1,402,256 for General Fund interest and investment earnings income. Income from Use of Property is expected to increase 7.98% from the Adopted Budget for fiscal year 2020 to \$538,099. Income from Development Property will decrease 10.23% to \$538,524 in fiscal year 2021. This includes properties such as Billings Forge, Shepherd Park, various parking properties, Underwood Towers Limited, and Connecticut Center for the Performing Arts.

REVENUE FROM USE OF MONEY AND PROPERTY - FINANCIAL SUMMARY

	FY2019	FY2020	FY2020	FY2021	FY2022
	ACTUAL	ADOPTED	REVISED	ADOPTED	FORECAST
Income From Investments	3,121,304	2,905,249	2,905,249	1,402,256	1,400,000
Income From Use Of Property	481,542	498,350	498,350	538,099	514,350
Income From Development Properties	671,895	599,866	599,866	538,524	599,866
Total	4,274,741	4,003,465	4,003,465	2,478,879	2,514,216

INTERGOVERNMENTAL REVENUE

Intergovernmental Revenue is the largest non-tax revenue source, totaling \$258,570,285, in the Adopted Budget for fiscal year 2021. Revenue in this category will decrease by approximately \$1,010,128 from the FY2020 Adopted Budget as noted below.

State Grants-In-Aid / Municipal Aid

The Adopted Budget for FY2021 incorporates the revenue reductions implemented in the enacted State budget. Education Cost Sharing has been budgeted at \$187.9 million as ECS Alliance funding is provided directly to the Board of Education and not as a pass-through via the City's General Fund. The total State Grants-In-Aid / Municipal Aid assumed in the FY2021 Adopted Budget is \$254 million.

Payments-In-Lieu of Taxes - Other

This revenue category incorporates various historical PILOT or revenue agreements with organizations, including but not limited to, CT Center for Performing Arts, Hartford 21, Hilton, Marriott and Trinity College. In addition, the Phone Access Line Tax Share revenues and Pari-mutuel grant are accounted for in this revenue category.

Other State Revenue

This revenue category is comprised of miscellaneous funding from the State including income from: a reimbursement agreement on old school construction projects; Manufacturer's Facilities program; and Veterans' exemptions.

INTERGOVERNMENTAL REVENUES - FINANCIAL SUMMARY

	FY2019	FY2020	FY2020	FY2021	FY2022
_	ACTUAL	ADOPTED	REVISED	ADOPTED	FORECAST
PILOT - State-Owned Property	10,162,953	10,162,953	10,162,953	10,162,953	10,162,953
PILOT - Private / Colleges & Hospitals	20,009,758	20,009,758	20,009,758	20,009,758	20,009,758
Subtotal Traditional PILOTS	30,172,711	30,172,711	30,172,711	30,172,711	30,172,711
Educational Cost Sharing (ECS)	188,043,631	187,974,890	187,974,890	187,974,890	187,974,890
MRSF: Additional PILOT	12,422,113	12,422,113	12,422,113	12,422,113	12,422,113
MRSF: Mun. Revenue Sharing (Car Tax)	11,078,328	11,597,120	11,597,120	11,344,984	11,597,120
Municipal Stabilization Grant	3,370,519	3,370,519	3,370,519	3,370,519	3,370,519
Town Aid Road	1,192,605	1,192,605	1,192,605	1,190,578	1,192,605
Mashantucket Pequot	6,136,523	6,136,523	6,136,523	6,136,523	6,136,523
Grants for Municipal Projects	1,446,985	1,419,161	1,419,161	1,419,161	1,419,161
State Partnership ¹	48,566,231	0	0	0	0
State Grants-In-Aid / Municipal Aid	302,429,646	254,285,642	254,285,642	254,031,479	254,285,642
Payments-In Lieu of Taxes - State	144,601	845,424	845,424	128,313	137,366
Payments-In-Lieu of Taxes - Other	4,440,229	4,444,347	4,444,347	4,407,193	4,506,701
State Grants-In-Aid - Other	4,584,830	5,289,771	5,289,771	4,535,506	4,644,067
Shared Taxes	5,100	5,000	5,000	3,300	5,000
Total	307,019,577	259,580,413	259,580,413	258,570,285	258,934,709

¹ Includes funds received from State Partnership. For more information about State Partnership, refer to page 6-9.

CHARGES FOR SERVICES

Charges for Services contains revenues associated with the conveyance tax, transcript and filing of records, and special events. This revenue line item varies each year with historical actuals ranging from \$2.8 million to \$4.2 million. The Adopted Budget for fiscal year 2021 is \$3.087 million, which is an increase of 4.01%, or \$119,051, from the FY2020 Adopted Budget for Charges for Services.

General Government: Revenue in this category is generated from general government services. These services include public safety application fees, Weights and Measures inspection fees, zoning application fees, site plan review fees, and repair and demolition liens.

Public Safety: Charges for services in this category are primarily for special fire protection services that are required at the baseball stadium, transcripts of public records, and liquor license fees.

Public Works: Revenue from Public Works services includes fees for trash carts, eviction fees, scrap metal fees, grave opening fees, and items of this nature.

Town and City Clerk: Charges for services are mainly driven by revenue collected by Town and City Clerk. Such services include revenue generated by conveyance taxes, transcripts of public records, the filing of legal documents, notary public certificates, and domestic partnerships.

Health and Human Services: Income in this group is comprised of fees for services provided by Health and Human Services, such as fees for plan reviews, fees for re-inspection, and fees for Qualified Food Operator (QFO) training.

CHARGES FOR SERVICES - FINANCIAL SUMMARY

	FY2019	FY2020	FY2020	FY2021	FY2022
	ACTUAL	ADOPTED	REVISED	ADOPTED	FORECAST
General Government	136,561	109,744	109,744	118,623	124,724
Public Safety	757,690	304,500	304,500	421,355	389,000
Public Works	187,159	147,000	147,000	140,026	162,000
Town and City Clerk	3,047,694	2,372,320	2,372,320	2,381,814	2,472,320
Health and Human Services	38,324	34,400	34,400	25,197	34,400
Total	4,167,429	2,967,964	2,967,964	3,087,015	3,182,444

REIMBURSEMENTS

The General Fund receives reimbursements from other funds and for refunds of prior year expenditures. Revenue for this category in the Adopted Budget for fiscal year 2021 has decreased by 10.20% when compared to the Adopted Budget for fiscal year 2020, to be more consistent with historical actuals. The Other Funds category reflects revenue transferred to the General Fund to offset the cost of fringe benefits and indirect costs for various programs. State and federal grant activity has been the major source of revenue in this category, primarily the Section 8 Monitoring Program and reimbursements for Medicaid services.

REIMBURSEMENTS - FINANCIAL SUMMARY

	FY2019	FY2020	FY2020	FY2021	FY2022
	ACTUAL	ADOPTED	REVISED	ADOPTED	FORECAST
Miscellaneous	18,153	63,795	63,795	22,830	63,795
Other Funds	104,680	71,645	71,645	98,794	80,545
Total	122,833	135,440	135,440	121,624	144,340

OTHER REVENUES

Other Revenues are derived from miscellaneous sources. The Adopted Budget for fiscal year 2021 has decreased for this category by 1.05%, or \$2,516, from the FY2020 Adopted Budget. The Adopted Budget does not include a revenue line item for the sale of Cityowned property as this is not a stable and recurring revenue stream.

OTHER REVENUES - FINANCIAL SUMMARY

	FY2019	FY2020	FY2020	FY2021	FY2022
	ACTUAL	ADOPTED	REVISED	ADOPTED	FORECAST
Settlements	215,998	3,000	3,000	3,000	100,000
Miscellaneous	235,815	235,650	235,650	233,134	245,650
Total	451,813	238,650	238,650	236,134	345,650

OTHER FINANCING SOURCES

Other Financing Sources include revenues from the Hartford Parking Facilities Enterprise Fund, private duty police jobs (Special Police Services), Hartford Stadium / Downtown North (DoNo), and the new Corporate contribution to the City of Hartford. The Adopted Budget for fiscal year 2021 reflects a decrease of 9.74%, or \$1,612,641 in Other Financing Sources as compared to the Adopted Budget for FY2020. This variance is due to a decrease in revenues generated by the Hartford Parking Authority and DoNo Stadium due to the COVID-19 pandemic.

OTHER FINANCING SOURCES - FINANCIAL SUMMARY

	FY2019	FY2019 FY2020		FY2021	FY2022	
	ACTUAL	ADOPTED	REVISED	ADOPTED	FORECAST	
Transfers from other funds:						
Hartford Parking Facilities	2,630,675	2,695,637	2,695,637	2,076,496	2,695,637	
Special Police Services	2,955,127	2,750,000	2,750,000	2,750,000	2,750,000	
Capital Improvement	239,599	115,000	115,000	115,000	115,000	
Downtown North (DoNo)	1,122,590	993,500	993,500	0	993,500	
Corporate Contribution	3,141,333	10,000,000	10,000,000	10,000,000	10,000,000	
Total	10,089,325	16,554,137	16,554,137	14,941,496	16,554,137	

ESTIMATED AND ACTUAL USE OF GENERAL FUND - FUND BALANCE (CASH SURPLUS)

The Adopted Budget for fiscal year 2021 will not rely upon an allocation from the City's General Fund Unassigned Fund Balance (prior year cash surplus).

FUND BALANCE - ESTIMATED AND ACTUAL USE - FINANCIAL SUMMARY

	FY2019 ACTUAL	FY2020 ADOPTED	FY2020 REVISED	FY2021 ADOPTED	FY2022 FORECAST
Use of Fund Balance for					
Committed Fund Balance for BOE ¹	(2,933,147)	0	0	0	0

City Council Resolution item number 21, dated August 2019, committed \$2.9M of the General Fund fund balance in FY2019 to be used for education services.

STATE PARTNERSHIP MUNICIPAL RESTRUCTURING & CONTRACT ASSISTANCE

The City of Hartford embarked on a partnership with the State of Connecticut, in recognition of PILOT (Payment in Lieu of Taxes) revenue for tax-exempt property owned by the State, Colleges, and Hospitals. Full funding of the statutory PILOT formula by the State of Connecticut equates to \$75 million in revenue to the City of Hartford that has historically gone unfunded every year.

In December 2017, the City of Hartford requested Tier 3 designation under the Municipal Accountability Review Board (MARB) in order to access additional tools in achieving long-term fiscal sustainability, in exchange for accountability and oversight. The City was approved as a Tier 3 municipality in 2018. As a Tier 3 municipality under MARB oversight, the City of Hartford is required to submit and present monthly financial reports at a public meeting to ensure the City is operating responsibly consistent with its broader financial plan. The City's General Fund Recommended Budget must be reviewed by the MARB on an annual basis and the revenue assumptions must be approved by the MARB. Labor agreements or arbitration awards must also be reviewed by the MARB.

In March 2018, the City entered into a contract assistance agreement with the State of Connecticut to service current general obligation debt on an annual basis until such debt is retired. This agreement is backed by the full faith and credit of the State of Connecticut. Under the contract assistance agreement, the City of Hartford has accepted limitations on the issuance of new debt and must fully fund the Municipal Employee Retirement Fund (MERF) actuarially determined employer contribution (ADEC). The City is also precluded from accumulating general fund operating deficits above certain thresholds, as determined by the MARB.

In return for this ongoing oversight and partnership with the State of Connecticut, the City of Hartford has been receiving debt payments since FY2018. Consistent with GAAP, the contract assistance payments are recorded as donated capital revenue; therefore, all State Partnership allocations are recorded as unbudgeted amounts in the FY2021 Adopted Budget.

The table below summarizes the funds received and projected funds to be received from the State for contract assistance and municipal restructuring through FY2021.

FISCAL YEAR	CONTRACT ASSISTANCE (GO BONDS)	MUNICIPAL RESTRUCTURING FUND	TOTAL
FY2018 Actual	11,888,917	20,000,000	31,888,917
FY2019 Actual	48,566,231	_	48,566,231
FY2020 Projected	45,666,625	_	45,666,625
FY2021 Projected	56,314,629	_	56,314,629
TOTAL	162,436,402	20,000,000	182,436,402

General Fund Revenue Summary

	ACTUAL FY2019	ADOPTED FY2020	REVISED FY2020	ADOPTED FY2021	FORECAST FY2022
General Property Taxes	277,053,297	283,570,266	283,570,266	281,967,014	287,720,003
Current Year Tax Levy	268,172,511	272,220,266	272,220,266	272,347,014	276,370,003
Interest And Liens	4,998,639	4,500,000	4,500,000	3,800,000	4,500,000
Prior Year Levies	3,057,342	6,250,000	6,250,000	5,270,000	6,250,000
Tax Lien Sales	740,692	500,000	500,000	480,000	500,000
Other	84,112	100,000	100,000	70,000	100,000
Licenses And Permits	6,378,386	6,040,406	6,040,406	6,161,581	6,326,252
Building Permits	3,248,523	3,442,000	3,442,000	3,442,000	3,636,000
Electrical Permits	972,254	775,000	775,000	797,665	782,750
Food & Milk Dealer Licenses	289,194	312,000	312,000	299,727	315,120
Mechanical Permits	830,946	800,000	800,000	800,000	808,000
Plumbing Permits	399,136	325,000	325,000	337,846	328,250
Other	638,334	386,406	386,406	484,343	456,132
Fines, Forfeits, And Penalties	249,446	190,000	190,000	194,282	190,000
False Alarm Citations - Police & Fire	239,289	185.000	185,000	185,000	185,000
Lapsed License/Late Fee	4,700	5,000	5,000	7,100	5,000
Other	5,458	0	0	2,182	0
Revenue Money And Property	4,274,741	4,003,465	4,003,465	2,478,879	2,514,216
Billings Forge	20,308	20,428	20,428	20,428	20,428
Connecticut Center for the Performing Arts	50,000	50,000	50,000	50,000	50,000
DeltaPro - Landfill Gas System	10,202	90,294	90,294	0	90,294
Interest	3,121,304	2,905,249	2,905,249	1,402,256	1,400,000
MIRA - Solar Revenue	0,121,304	50,000	50,000	1,402,230	50,000
Rental Property - All Other	109,809	112,839	112,839	114,780	112,839
Rental Of Park Property	60,671	54,000	54,000	72,565	70,000
Rental Of Parking Lots	300	600	600	600	600
Rental of Property - Flood Commission	107,880	148,560	148,560	148,560	148,560
Rental of 525 Main Street	•	21,094	21,094	•	-
	22,456	•	•	21,094	21,094
Rents From Tenants	180,426	161,257	161,257	180,500	161,257
Shepherd Park	241,289	118,000	118,000	118,000	118,000
The Richardson Building	313,952	235,000	235,000	313,952	235,000
Underwood Tower PILOT	36,144	36,144	36,144	36,144	36,144
Intergovernmental Revenues	307,019,577	259,580,413	259,580,413	258,570,285	258,934,709
Municipal Aid	253,863,415	254,285,642	254,285,642	254,031,479	254,285,642
Car Tax Suppl MRSF Revenue Sharing Grant	11,078,328	11,597,120	11,597,120	11,344,984	11,597,120
Education Cost Sharing	188,043,631	187,974,890	187,974,890	187,974,890	187,974,890
Highway Grant	1,192,605	1,192,605	1,192,605	1,190,578	1,192,605
Mashantucket Pequot Fund	6,136,523	6,136,523	6,136,523	6,136,523	6,136,523
MRSA Bonded Distribution Grant	1,446,985	1,419,161	1,419,161	1,419,161	1,419,161
MRSF Select PILOT	12,422,113	12,422,113	12,422,113	12,422,113	12,422,113
Municipal Stabilization Grant	3,370,519	3,370,519	3,370,519	3,370,519	3,370,519
Private Tax-Exempt Property	20,009,758	20,009,758	20,009,758	20,009,758	20,009,758
State Owned Property	10,162,953	10,162,953	10,162,953	10,162,953	10,162,953
Other Municipal Aid	48,566,231	0	0	0	0
Municipal Restructuring Funds	0	0	0	0	0
State Contract Assistance	48,566,231	0	0	0	0

	ACTUAL FY2019	ADOPTED FY2020	REVISED FY2020	ADOPTED FY2021	FORECAST FY2022
Other State Revenues	111,786	830,774	830,774	103,029	122,716
Bond Interest Subsidy on School Projects	0	46,613	46,613	0	0
Education Other	0	0	0	0	0
Judicial Branch - Revenue Distribution	89,972	76,000	76,000	66,947	76,000
Manufacturers' Facilities	0	0	0	0	0
School Building Grant - Serial	0	661,445	661,445	0	0
Veterans Exemptions	21,814	46,716	46,716	36,082	46,716
PILOTs, MIRA & Other Intergovernmental	4,473,045	4,458,997	4,458,997	4,432,477	4,521,351
Disability Exemption - Social Security	6,223	7,755	7,755	6,569	7,755
Gross Receipts Tax - Pari-Mutuel Facilities	206,810	250,000	250,000	227,868	250,000
Health and Welfare Services - Private Schools	54,629	61,366	61,366	61,366	61,366
Materials Innovation and Recycling Authority	1,500,000	1,500,000	1,500,000	1,500,000	1,500,000
Telephone Access Line Tax Share	447,838	550,000	550,000	481,772	550,000
PILOT for Church Homes Inc	131,112	131,112	131,112	131,112	131,112
PILOT for Connecticut Center for Performing	513,422	361,000	361,000	410,779	400,000
Arts	313,422	301,000	301,000	410,773	400,000
PILOT for Hartford 21	500,000	500,000	500,000	500,000	500,000
PILOT for Hartford Hilton	540,247	525,000	525,000	540,247	548,354
PILOT for Hartford Marriott	552,763	552,764	552,764	552,764	552,764
PILOT for Trinity College	20,000	20,000	20,000	20,000	20,000
Other	5,100	5,000	5,000	3,300	5,000
State Reimbursements	5,100	5,000	5,000	3,300	5,000
Charges For Services	4,167,429	2,967,964	2,967,964	3,087,015	3,182,444
Conveyance Tax	1,913,349	1,200,000	1,200,000	1,240,916	1,300,000
Filing and Recording - Certification Fees	280,062	300,000	300,000	300,000	300,000
Transcript Of Records	829,705	839,250	839,250	821,151	839,250
Other	1,144,312	628,714	628,714	724,948	743,194
Reimbursements	122,833	135,440	135,440	121,624	144,340
Advertising Lost Dogs	980	220	220	453	220
ATM Reimbursement	399	1,475	1,475	721	1,475
Dog Account - Salary of Wardens	2,291	2,600	2,600	2,600	2,600
Other Reimbursements	4,538	20,500	20,500	3,000	20,500
Prior Year Expenditure Refunds	0	17,000	17,000	0	17,000
Reimbursements for Medicaid Services	9,945	22,000	22,000	16,056	22,000
Section 8 Monitoring	87,497	65,545	65,545	83,890	65,545
Other	17,184	6,100	6,100	14,904	15,000
Other Revenues	451,813	238,650	238,650	236,134	345,650
Miscellaneous Revenue	209,950	169,150	169,150	199,771	179,150
Over & Short Account	1,007	1,500	1,500	737	1,500
Sale of City Surplus Equipment	783	60,000	60,000	26,150	60,000
Sale Of Dogs	6,126	5,000	5,000	5,993	5,000
Settlements - Other	215,998	3,000	3,000	3,000	100,000
Other	17,949	0	0	483	0
	10,089,325				
Other Financing Sources		16,554,137	16,554,137	14,941,496	16,554,137
Corporate Contribution	3,141,333	10,000,000	10,000,000	10,000,000	10,000,000
Downtown North (DoNo)	1,122,590	993,500	993,500	0	993,500
Revenue from Hartford Parking Authority	2,630,675	2,695,637	2,695,637	2,076,496	2,695,637
Special Police Services	2,955,127	2,750,000	2,750,000	2,750,000	2,750,000
Other	239,599	115,000	115,000	115,000	115,000







HOW TO READ THE EXPENDITURE SECTION

Overview

At the beginning of the budget development process, the Mayor establishes expenditure targets for each department based on a combination of factors, including Mayoral goals, City priorities, expected outcomes, current initiatives, fixed costs and contractual obligations, as well as projected revenue required to fund these expenditures. Departments are then required to submit their proposed budget by program and keep it within their expenditure target. Included with their proposed budgets, departments must identify all programs that align with any of the Mayoral Goals, all position requirements, program performance measures, and estimated departmental revenues, if any. If a department wants additional funding for a program or program expense it must submit a Business Case. Through these Business Cases, departments present their requests and justification for the increased funding. The Mayor reviews all Business Cases and determines those to be incorporated into the new fiscal year's budget.

The operating department budgets include a department overview, strategic plan initiatives, program budget and performance metrics. These items provide key information about City services that assists the Mayor, the Court of Common Council, and stakeholders in the budget deliberation and approval process.

The addition of the strategic plan initiatives and department's performance metrics is a practice recommended by the Government Finance Officers Association to aid in communicating the links between planned accomplishments and current resources. Performance measurement, when linked to the budget and strategic planning process, can help in assessing accomplishments on an organization-wide basis. When used in the long-term planning and goal-setting process and linked to the entity's Mission, Vision, Mayoral Goals, and Department Initiatives, meaningful performance measurements assist government officials and citizens in identifying financial and program results, evaluating past resource decisions, and facilitating qualitative improvements in future decisions regarding resource allocation and service delivery. When coupled with performance reporting, this practice enhances transparency and accountability when budgeting for results.

The budgets for the non-operating departments are presented in three general departments: Benefits and Insurances, Debt Service and Other Capital, and Non-Operating Department Expenditures. This format aligns and illustrates similar types of expenditures in non-operating department budget categories.

Operating Department Budget

The department's budget pages are presented in two major sections: the department overview and program budgets. The overview section presents the department's summary-level information, including department mission, significant features, and budget and staffing summaries. The program section details the department's programs and services, and the department's performance metrics by program, with performance measures in tables and charts. Each department's budget pages are organized in the following manner:

Department Overview Section:

Mission Statement clarifies the department's purpose, legal and organizational responsibilities.

Significant Features illustrates the significant expenditure increases or decreases from the previous year.

Strategic Plan Initiatives highlights the department strategic initiatives planned for the fiscal year.

Department General Fund Budget by Program Chart illustrates the organizational structure of the department and the cost of each program as a percentage of the department's budget.

Department Budget Summary informs the reader of how much money was spent in FY2019 under the heading "Actual" (which may include any expenditure credits from the Board of Education for City services), how much money was legally appropriated for FY2020 under the heading "Adopted," and any FY2020 authorized transfers or appropriations under the heading "Revised." The Adopted Budget spending level for FY2021 is under the heading "Adopted." Finally, the last column header is "Forecast." These figures represent the department's forecasted budget for FY2022. All information is presented by Department and Program.

Department Budget Summary also contains a table for grants and FY2021 full-time staffing. Summary figures are rounded.

- Grant Summary represents total departmental grants.
- FY2021 Full-Time Staffing represents the department's full-time headcount and FTEs for FY2020 and FY2021 for both the General Fund and Other Funds. One whole full-time equivalent (FTE) is presented as 1.00. However, because all full-time positions may not be budgeted in a single fund, the value of FTEs is presented in a decimal format. Positions budgeted for less than 1.00 FTE in a fund indicates that the full-time position is split-funded between one or more funds. Partial-year funded positions are represented as 1.00 FTE.

Fringe Benefits Cost is 65.69% of salary per employee in FY2021. This rate is for non-blended, municipal employees only. It is calculated using the **Insurance Base** rate of 29.16%, and the actuarially determined **Pension Rate** of 36.53%. Individual bargaining and non-bargaining units' rates may vary.

Program Section:

Program Goal, Program Budget Summary, Program Services and Goals summarize information at the program level and explain the services included in each program. Also indicated is whether or not the service is legally mandated.

Department Performance Metrics:

Department Performance Measures, Charts and Graphs track one or more performance measures and report three years of actuals, current year adopted and projected targets, and a target for the ensuing fiscal year. The measures listed are those determined by the department to be the measures that best depict department or program performance. The performance measures used are categorized as Output, Efficiency, or Effectiveness.

Output Measures - measure the amount of service provided or units produced by a program.

	# of homeownership units created
Examples	# of youth engaged in workforce activities
Examples	# of lane miles of road paved
	# of mandated fire prevention inspections conducted

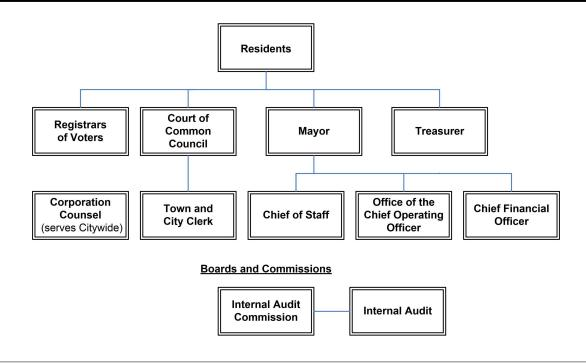
Efficiency Measures - measure the cost (whether in dollars or employee hours) per unit of output in providing a service.

	\$ cost of road paved per lane mile
Examples	\$ cost per square foot to maintain City buildings (custodial)
	# of hours worked per acre to maintain parks, cemeteries, park land with trees and athletic fields
	\$ amount of tipping fees avoided per ton through recycling

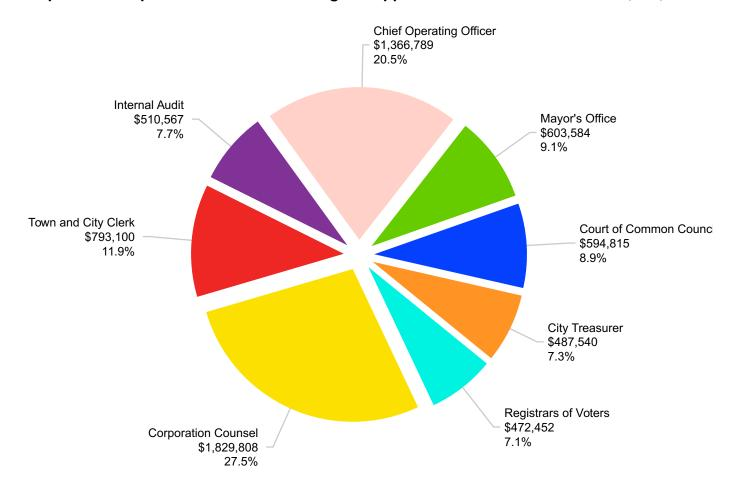
Effectiveness Measures - measure the result as a percentage of what has been achieved toward accomplishing a desired outcome, or as a score that rates how well a program or service is performing.

	% change of Total Part I Crimes from prior year
Examples	% of business awarded to Hartford vendors
Examples	% of children fully immunized by age 3
	Annual customer focus group rating of athletic fields

General Government: Appointed and Elected



Department Expenditures as a Percentage of Appointed and Elected Total of \$6,658,655





Mayor's Office

Mission Statement:

The Mayor's Office develops and executes the Mayor's vision, plans, and legislative priorities. The office also manages constituent requests through its Office of Community Engagement and 311 system.

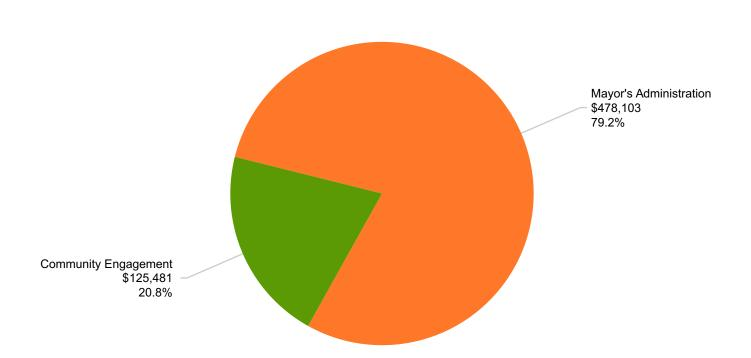
Significant Features:

The Adopted Budget for FY2021 is \$603,584, which is a decrease of \$199,077 or 24.8% compared to the Adopted Budget for FY2020. The budget was reduced by transferring three 311 Call Center positions to the Office of Chief Operating Officer, which decreased the budget by roughly \$121,000, and eliminating a Deputy Chief of Staff position, which led to a further decline of \$77,000.

Strategic Plan Initiatives:

- Maintain financial stability and lead efforts to promote citywide economic growth, revitalization and recovery
- · Develop and guide public safety initiatives, including reentry and violence intervention programs
- Lead key strategic initiatives, including sustainability, innovation, and marketing
- Expand opportunities for Hartford youth

Department General Fund Budget by Program General Fund Total: \$603,584



Department Budget Summary:

GENERAL FUND SUMMARY	FY2019	FY2020	FY2020	FY2021	FY2022
	ACTUAL	ADOPTED	REVISED	ADOPTED	FORECAST
001 Mayor's Administration	471,231	555,289	555,289	478,103	478,333
002 Community Engagement	117,499	126,852	126,852	125,481	125,481
005 311 Call Center	111,902	120,520	120,520	0	0
General Fund Total	700,632	802,661	802,661	603,584	603,814

GRANT SUMMARY	FY2019 ACTUAL	FY2020 ADOPTED	FY2020 REVISED	FY2021 ADOPTED	FY2022 FORECAST
All Grants	164,898	224,988	172,119	82,416	225,000
Grant Total	164,898	224,988	172,119	82,416	225,000

PROGRAM FULL-TIME POSITION	FY2020	FY2020	FY2021	FY2021
AND FTE SUMMARY	ADOPTED	ADOPTED	ADOPTED	ADOPTED
	POSITIONS	FTEs	POSITIONS	FTEs
001 Mayor's Administration	6	6.00	5	5.00
002 Community Engagement	2	2.00	2	2.00
005 311 Call Center	3	3.00	0	0.00
General Fund Total	11	11.00	7	7.00
Grant Funds Total	2	2.00	0	0.00
Program Total	13	13.00	7	7.00

Summary tables are rounded.

DEPARTMENT PROGRAMS:

Mayor's Administration

The goal of the Mayor's Administration Program is to provide administrative leadership for the City of Hartford.

General Fund Expenditures:	\$478,103
General Fund Revenue:	\$721
General Fund Positions:	5
General Fund FTEs:	5.00

Program Services:

Service	Goal	Legal Mandate
Mayor Support Staff	Provide administrative leadership for City government in an effective and responsive manner.	
Intergovernmental Affairs	Coordinate the Mayor's interaction with the Court of Common Council, State and federal legislative delegations, as well as state and federal agencies. Keep the Mayor informed of intergovernmental issues. Act as the liaison between the City and other governments, seeking to foster constructive links between the Administration and these entities.	

Office of Community Engagement

The goal of the Office of Community Engagement is to act as the liaison between City residents and City Hall by translating resident needs into quality operational outcomes, and to provide easy, fast and convenient access to City government information and services in both English and Spanish in a courteous manner.

General Fund Expenditures:	\$125,481
General Fund Revenue:	\$0
General Fund Positions:	2
General Fund FTEs:	2.00

Program Services:

Service	Goal	Legal Mandate
Community Engagement	Act as a liaison between City residents and City Hall and translate their needs into quality operational outcomes.	



Court of Common Council

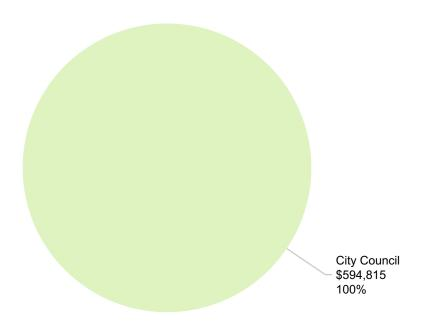
Mission Statement:

The Court of Common Council strives to collaborate with the Administration in the conduct of City business. Council acts as the deliberative body elected by the voters of the City of Hartford.

Significant Features:

The Adopted Budget for FY2021 is \$594,815. This reflects an increase of \$84,668 or 16.6% compared to the Adopted Budget for FY2020. The net increase is driven by \$40,000 for Charter Revision Committee and \$45,000 for Civic Engagement and Cultural Affairs.

Department General Fund Budget by Program General Fund Total: \$594,815



Department Budget Summary:

GENERAL FUND SUMMARY	FY2019	FY2020	FY2020	FY2021	FY2022
	ACTUAL	ADOPTED	REVISED	ADOPTED	FORECAST
001 City Council	503,577	510,147	560,916	594,815	596,466
General Fund Total	503,577	510,147	560,916	594,815	596,466

PROGRAM FULL-TIME POSITION AND FTE SUMMARY	FY2020 ADOPTED	FY2020 ADOPTED	FY2021 ADOPTED	FY2021 ADOPTED
	POSITIONS	FTEs	POSITIONS	FTEs
001 City Council	7	7.00	7	7.00
General Fund Total	7	7.00	7	7.00

Summary tables are rounded.

DEPARTMENT PROGRAMS:

City Council Program

The goal of the City Council Program is to collaborate with the Mayor and the Administration in an effort to conduct City business. Council acts as the policy makers elected by the voters of the City of Hartford.

General Fund Expenditures:	\$594,815
General Fund Revenue:	\$0
General Fund Positions:	7
General Fund FTEs:	7.00

Program Services:

Service	Goal	Legal Mandate
City Council	Collaborate with the Mayor and the Administration in an effort to conduct City business. Council acts as the policy makers elected by the voters of the City of Hartford.	✓
City Council Support	Provide administrative support to Court of Common Council officials.	

City Treasurer

Mission Statement:

As the independently elected custodian and investor of all City funds, co-issuer of the City's debt and the administrator of the City's pension fund, it is the City Treasurer's mission to pursue prudent investment, cash-management and debt-management policies so as to protect all the City's monetary assets, relieve the burden on taxpayers and leverage the powers and authority of the office to improve the quality of life for Hartford residents, retirees and businesses while maintaining utmost accuracy, honesty and integrity in all fiscal operations.

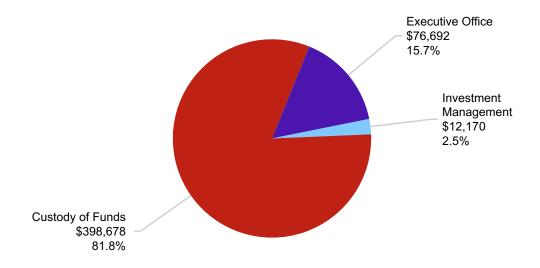
Significant Features:

The Adopted Budget for FY2021 is \$487,540. This reflects an increase of \$16,680 or 3.5% compared to the Adopted Budget for FY2020. The net increase is primarily due to step and salary increases, higher expenses for other technical and professional services, and business conference cost increases. These increases were partially offset by lower costs for armored car services.

Strategic Plan Initiatives:

- · Continue to support small, local, women- and minority-owned firms to manage pension fund assets
- · Utilize technology to facilitate secure and prompt payment of employee paychecks and payments to vendors
- Continue to evaluate economically targeted investment (ETI) opportunities to facilitate economic development in the City of Hartford
- · Work with the City administration to enhance our City parks through the investment of Hartford Parks Trust Fund assets
- Continue the post buildout of the investment program to help reduce the Other Post Employee Benefits (OPEB) cost paid by the City and continue to invest these funds for ongoing benefit
- Continue to generate interest income from the City's short-term investments
- Assist in the evaluation and understanding of the Federal Opportunity Zone program to aid economic development in the City of Hartford
- Oversee the newly reorganized City defined contribution retirement plans on a single platform and under a single oversight structure, in order to reduce costs, improve governance and enhance investment options

Department General Fund Budget by Program General Fund Total: \$487,540



Department Budget Summary:

GENERAL FUND SUMMARY	FY2019	FY2020	FY2020	FY2021	FY2022
	ACTUAL	ADOPTED	REVISED	ADOPTED	FORECAST
001 Executive Office	234,468	126,502	121,002	76,692	77,427
002 Investment Management	12,122	12,217	12,217	12,170	12,304
003 Custody of Funds	208,125	332,141	337,641	398,678	402,623
General Fund Total	454,715	470,860	470,860	487,540	492,353

PROGRAM FULL-TIME POSITION	FY2020	FY2020	FY2021	FY2021
AND FTE SUMMARY	ADOPTED	ADOPTED	ADOPTED	ADOPTED
	POSITIONS	FTEs	POSITIONS	FTEs
001 Executive Office	4	1.50	3	0.65
002 Investment Management	1	0.15	1	0.15
003 Custody of Funds	4	3.45	5	4.25
General Fund Total	9	5.10	9	5.05
MERF Fund Total	8	10.95	8	11.00
OPEB Fund Total	0	0.95	0	0.95
Program Total	17	17.00	17	17.00

Summary tables are rounded.

DEPARTMENT PROGRAMS:

Executive Office

The goal of the Executive Office is to initiate planning, establish policies, and manage and supervise programs designed to enhance the financial integrity and soundness of Treasury operations and provide overall direction and leadership in carrying out Treasury functions.

General Fund Expenditures:	\$76,692
General Fund Revenue:	\$0
General Fund Positions:	3
General Fund FTEs:	0.65

Program Services:

Service	Goal	Legal Mandate
Executive Management	Provide leadership, oversight and support to Treasury employees to facilitate the achievement of goals and outcomes.	✓
Debt Management	Serve as co-issuer of all City revenue and general obligation bonds in order to finance City capital projects and other needs.	✓
Investor Relations and Public Information	Provide financial reporting and information so that Treasury operations are open and transparent to the public.	✓
Short-Term Investments	Provide income earned on temporarily idle General Fund cash.	✓
Custody of Funds	Keep bank reconciliations current and disburse all payments in a timely manner.	✓
OPEB	Create, manage and invest funds to reduce "pay as you go" health care costs.	✓

Investment Management Program

The goal of the Investment Management Program is to invest funds entrusted to the Treasurer to achieve the maximum risk-adjusted earnings.

General Fund Expenditures:	\$12,170
General Fund Revenue:	\$1,517,256
General Fund Positions:	1
General Fund FTEs:	0.15

Program Services:

Service	Goal	Legal Mandate
Investment Policy and Asset Allocation	Invest pension, retirement and other trust funds entrusted to the Treasurer to achieve the maximum earnings.	✓

Custody of Funds Program

The goal of the Custody of Funds Program is to manage the inflow and outflow of City funds in an accountable and efficient manner while maximizing the return on short-term investments through accurate and timely financial reporting.

General Fund Expenditures:	\$398,678
General Fund Revenue:	\$0
General Fund Positions:	5
General Fund FTEs:	4.25

Program Services:

Service	Goal	Legal Mandate
Payment Disbursals	Pay City obligations to vendors, employees and retirees in an efficient and timely manner.	✓
Bank Reconciliation	Account for and balance the receipts and disbursals of City funds in conjunction with the City's general ledger and Finance Department accounting systems.	✓
Short-term Investing	Maximize the amount of return from the investment of temporarily idle General Fund cash on a daily basis.	✓



Registrars of Voters

Mission Statement:

The Registrars of Voters (ROV) serve the needs of the voting public in the municipality in which they are elected. The Department has one Registrar each for the Republican and Democratic parties. The Registrars are governed by the federal, State and local laws to ensure that the voting rights of Hartford citizens are protected and exercised. The Registrars are bound to uphold the integrity of the office to the best of their ability.

The department works with the Office of the Secretary of the State to develop the best methods and procedures for administering all elections, primaries and referenda (i.e. federal, State, and municipal ordinances) based on current election laws and the implementation of the new State-mandated statutes of early day registration.

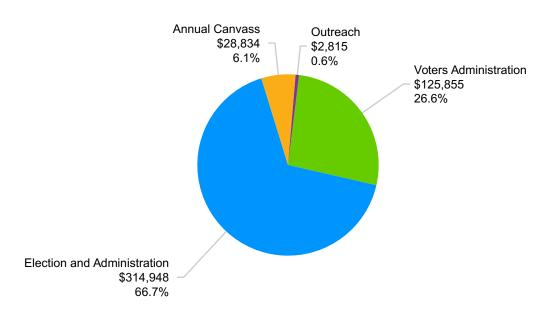
Significant Features:

The Adopted Budget for FY2021 is \$472,452. This reflects an increase of \$2,085 or 0.4% compared to the Adopted Budget for FY2020. The net increase is the result of a salary adjustments for bargaining unit staff. Projected expenses of \$297,471 for election activities in FY2021 have been budgeted within Non-Operating Department Expenditures (Sundry).

Strategic Plan Initiatives:

- Maintain voter files and the voting tabulators in preparation for elections
- Ensure accuracy of daily updates by completing record retention, maintenance of enrollment, Canvass, and DMV
- Promote voter education and participation, by engaging and informing citizens of the electoral process
- · Increase the number of bilingual poll workers at the polling locations
- Provide training of election officials per State statute
- Conduct Annual Canvass of Voters as required by CGS 9-32 9-35 and court decree

Department General Fund Budget by Program General Fund Total: \$472,452



GENERAL FUND SUMMARY	FY2019	FY2020	FY2020	FY2021	FY2022
	ACTUAL	ADOPTED	REVISED	ADOPTED	FORECAST
000 Voters Administration	110,548	126,336	126,336	125,855	126,047
001 Election and Administration	470,190	312,382	607,717	314,948	315,863
002 Annual Canvass	0	28,834	28,834	28,834	29,091
003 Outreach	1,196	2,815	2,815	2,815	2,829
General Fund Total	581,934	470,367	765,702	472,452	473,830

PROGRAM FULL-TIME POSITION	FY2020	FY2020	FY2021	FY2021
AND FTE SUMMARY	ADOPTED	ADOPTED	ADOPTED	ADOPTED
	POSITIONS	FTEs	POSITIONS	FTEs
000 Voters Administration	2	2.00	2	2.00
001 Election and Administration	5	5.00	5	5.00
General Fund Total	7	7.00	7	7.00

Summary tables are rounded.

DEPARTMENT PROGRAMS:

Voters Administration Program

The goal of the Voters Administration Program is to proficiently manage all departmental activities.

General Fund Expenditures:	\$125,855
General Fund Revenue:	\$0
General Fund Positions:	2
General Fund FTEs:	2.00

Program Services:

Service	Goal	Legal Mandate
Administration	Proficiently manage all departmental activities.	✓

Election and Administration Program

The goal of the Election and Administration Program is to provide education, registration, and election services to the residents/citizens of the City of Hartford in order to uphold the integrity of the electoral process and maximize voter turnout.

General Fund Expenditures:	\$314,948
General Fund Revenue:	\$0
General Fund Positions:	5
General Fund FTEs:	5.00

Service	Goal	Legal Mandate
Voter Registration	Increase the participation of all residents/citizens, with special emphasis on our youth, to register and to actively participate in all primaries and elections.	✓
Elections	Effectively manage all election and primary activities.	✓
Education	Partner with business and community groups to educate and inform voters of the electoral process and the use of voting machines.	✓

Key Performance Measures	FY2017	FY2018	FY2019	FY2020	FY2020	FY2021
	Actual	Actual	Actual	Adopted	Projected	Estimated
Output & Effectiveness						
# of new voter registrations generated each fiscal year	7,037	5,637	4,257	7,000	6,500	6,500
# of registered voters	69,190	69,484	72,262	72,000	75,000	75,000
# of customers receiving office service, outreach and education	32,000	31,000	35,000	32,500	30,000	30,000
% of polling locations with bilingual workers	100%	100%	100%	100%	100%	100%
% voter turnout for general elections	75%	88%	25%	75%	55%	55%

Annual Canvass Program

The goal of the Annual Canvass Program is to efficiently conduct and provide an accurate Voter Registry List.

General Fund Expenditures:	\$28,834
General Fund Revenue:	\$0
General Fund Positions:	0
General Fund FTEs:	0.00

Program Services:

Service	Goal	Legal Mandate
Annual Canvass	Verify and confirm accurate voter data.	✓

Outreach Program

The goal of the Outreach Program is to increase the participation in the election process of all qualified residents, including voters in the U.S. military.

General Fund Expenditures:	\$2,815
General Fund Revenue:	\$0
General Fund Positions:	0
General Fund FTEs:	0.00

Service	Goal	Legal Mandate
Outreach	The goal of the Outreach Program is to increase the participation in the election process of all qualified residents including voters in the U.S. military.	



Corporation Counsel

Mission Statement:

The mission of the Office of Corporation Counsel is to provide quality legal assistance and advice to City departments, offices and agencies, and to elected and appointed officials to enable them to better achieve their objectives and mitigate liability to the City of Hartford.

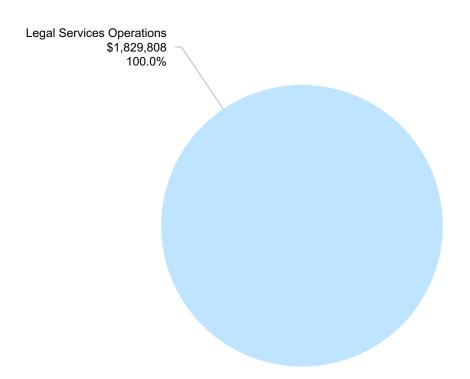
Significant Features:

The Adopted Budget for FY2021 is \$1,829,808, which reflects an increase of \$278,000 or 17.9% compared to the Adopted Budget for FY2020. The increase is primarily due to allocating \$200,000 for Civilian Review Board and \$75,000 for Police Accountability Review Board. Also contributing to the increase COLA increases for the MLA bargaining unit, 5% salary increases for active Assistant Corporation Counsel employees, and conversion of one full-time position's funding from 60% General Fund to 100% General Fund.

Strategic Plan Initiatives:

- Maximize the cost effectiveness of the City's legal representation through an appropriate balance of in-house and outside counsel
- Provide necessary legal support to Development Services in their efforts to combat blight, enforce the building code and provide relocation assistance
- Ensure the provision of timely legal services on key development initiatives throughout the City
- Ensure that all City policies are updated consistent with current statutes, regulations and court rulings

Department General Fund Budget by Program General Fund Total: \$1,829,808



GENERAL FUND SUMMARY	FY2019	FY2020	FY2020	FY2021	FY2022
	ACTUAL	ADOPTED	REVISED	ADOPTED	FORECAST
003 Legal Services Operations	1,333,515	1,551,808	1,551,808	1,829,808	1,830,901
080 Blight Remediation Team (BRT)	2,335	0	0	0	0
General Fund Total	1,335,850	1,551,808	1,551,808	1,829,808	1,830,901

PROGRAM FULL-TIME POSITION	FY2020	FY2020	FY2021	FY2021
AND FTE SUMMARY	ADOPTED	ADOPTED	ADOPTED	ADOPTED
	POSITIONS	FTEs	POSITIONS	FTEs
003 Legal Services Operations	16	15.60	16	16.00
General Fund Total	16	15.60	16	16.00
MERF Fund Total	0	0.40	0	0.00
Program Total	16	16.00	16	16.00

Summary tables are rounded.

DEPARTMENT PROGRAMS:

Legal Services Operations Program

The goal of the Legal Services Operations Program is to provide legal services to and for the Mayor and City Council, City administrators, departments, boards and commissions so that they may achieve their goals and objectives and to ensure that financial and other legal exposure is minimized.

General Fund Expenditures:	\$1,829,808
General Fund Revenue:	\$3,750
General Fund Positions:	16
General Fund FTEs:	16.00

Service	Goal	Legal Mandate
Litigation	Provide legal services to the City in order to maximize collections, minimize financial and other exposure and, as appropriate, to prosecute the City's claims in State and federal courts.	✓
Advice and Counsel	Provide advice and counsel to the Mayor and City Council, City administrators, departments, boards and commissions.	✓
Commercial and Real Estate	To review documents, create documents and provide City and Board of Education departments and administrators with necessary legal expertise for numerous transactions.	✓
Form and Legality Review	Prepare or approve all forms of contracts or other instruments to which the City is a party or has an interest.	✓
Compliance and Enforcement	Ensure compliance with codes, ordinances and statutes, and to seek enforcement of fines and penalties where there is no compliance.	✓

Town and City Clerk

Mission Statement:

The mission of the Town and City Clerk is to keep the most up-to-date and accurate official land and legislative records as required by State statutes in order to serve and support the City Council, residents of Hartford, and the general public with accurate and timely information. In addition, the Town and City Clerk's Office provides a complete, thorough and certifiable election process for the voters and citizens of Hartford.

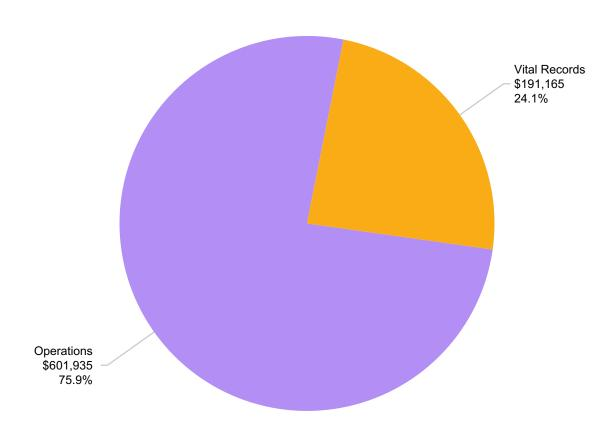
Significant Features:

The Adopted Budget for FY2021 is \$793,100. This reflects a decrease of \$6,995 or 0.9% compared to the Adopted Budget for FY2020. The primary driver of the net decrease is lower salaries budgeted for new employees.

Strategic Plan Initiatives:

· Maximize the quality of customer service

Department General Fund Budget by Program General Fund Total: \$793,100



GENERAL FUND SUMMARY	FY2019	FY2020	FY2020	FY2021	FY2022
	ACTUAL	ADOPTED	REVISED	ADOPTED	FORECAST
001 Operations	516,718	573,895	573,895	601,935	606,531
002 Vital Records	179,919	226,200	226,200	191,165	192,709
General Fund Total	696,637	800,095	800,095	793,100	799,239

GRANT SUMMARY	FY2019	FY2020	FY2020	FY2021	FY2022
	ACTUAL	ADOPTED	REVISED	ADOPTED	FORECAST
All Grants	9,500	7,500	10,500	9,500	10,500
Grant Total	9,500	7,500	10,500	9,500	10,500

PROGRAM FULL-TIME POSITION	FY2020	FY2020	FY2021	FY2021
AND FTE SUMMARY	ADOPTED	ADOPTED	ADOPTED	ADOPTED
	POSITIONS	FTEs	POSITIONS	FTEs
001 Operations	6	6.00	6	6.00
002 Vital Records	4	4.00	4	4.00
General Fund Total	10	10.00	10	10.00

Summary tables are rounded.

DEPARTMENT PROGRAMS:

Operations Program

The goal of the Operations Program is to manage Office revenues and, at the same time, provide official land and legislative records. Customer service is always at the forefront of Office operations when providing support to the City Council, the residents of Hartford and the general public.

General Fund Expenditures:	\$601,935
General Fund Revenue:	\$1,617,002
General Fund Positions:	6
General Fund FTFs:	6.00

Service	Goal	Legal Mandate
City Council Support	Provide administrative support to the City Council so that the City Council may fulfill its statutory obligations.	✓
Recording Deeds, Mortgages and Land Records	Provide accurate land records and facilitate land transactions in a timely manner.	✓
Licenses	Provide licenses to Hartford residents and the general public in a timely and accurate manner.	✓
Certifications	Provide certification services to Hartford residents and the general public in a timely and accurate manner.	✓
Land Record Vault	Answer land-recording inquiries and assist land-record use professionals by providing them with accurate and timely information.	✓
Elections	Provide a complete, thorough and certifiable election process for the voters and citizens of Hartford.	✓

Vital Records Program

The goal of the Vital Records Program is to maintain and make available files of birth, death, and marriage certificates for events that occurred only in the City of Hartford from 1852 to the present.

General Fund Expenditures:	\$191,165
General Fund Revenue:	\$801,742
General Fund Positions:	4
General Fund FTEs:	4.00

Service	Goal	Legal Mandate
Birth Certificates	Maintain and make available files of birth certificates for births that occurred only in the City of Hartford from 1852 to the present.	✓
Death Certificates	Maintain and make available files of death certificates for deaths that occurred only in the City of Hartford from 1852 to the present.	✓
Marriage Licenses	Maintain and make available files of marriage certificates for marriages that occurred only in the City of Hartford from 1852 to the present.	✓



Internal Audit

Mission Statement:

The mission of the Internal Audit Department is to independently examine matters relating to the integrity, efficiency and efficacy of the accounts and operations of the City, including the Hartford Public Schools, Hartford Parking Authority, Hartford Stadium Authority, Hartford Public Library and other related entities.

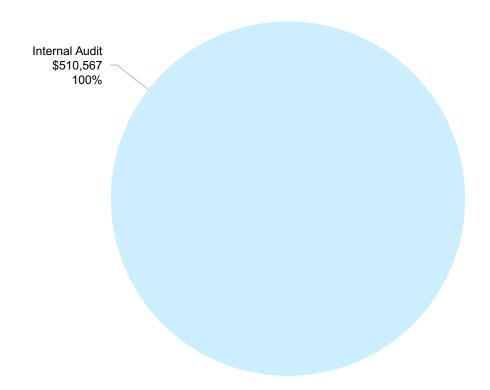
Significant Features:

The Adopted Budget for FY2021 is \$510,567. This reflects a decrease of \$3,212 or 0.6% compared to the FY2020 Adopted Budget. The primary driver of the net decrease is a salary adjustment for FY2021 unclassified personnel, offset by an increase to non-personnel accounts to cover maintenance of software utilized to support the Internal Audit unit.

Strategic Plan Initiatives:

- · Improve operational policies, procedures and controls
- · Identify cost savings and revenue enhancements
- Improve the efficiency and effectiveness of operations and functions
- Provide support and consulting services to management
- · Inform management of, and minimize the potential for, fraud and other financial and operational risks and exposures

Department General Fund Budget by Program General Fund Total: \$510,567



GENERAL FUND SUMMARY	FY2019 ACTUAL	FY2020 ADOPTED	FY2020 REVISED	FY2021 ADOPTED	FY2022 FORECAST
001 Internal Audit	501,016	513,779	513,779	510,567	513,741
General Fund Total	501,016	513,779	513,779	510,567	513,741

PROGRAM FULL-TIME POSITION AND FTE SUMMARY	FY2020 ADOPTED POSITIONS	FY2020 ADOPTED FTEs	FY2021 ADOPTED POSITIONS	FY2021 ADOPTED FTEs
001 Internal Audit	5	5.00	5	5.00
General Fund Total	5	5.00	5	5.00

Summary tables are rounded.

DEPARTMENT PROGRAMS:

Internal Audit Program

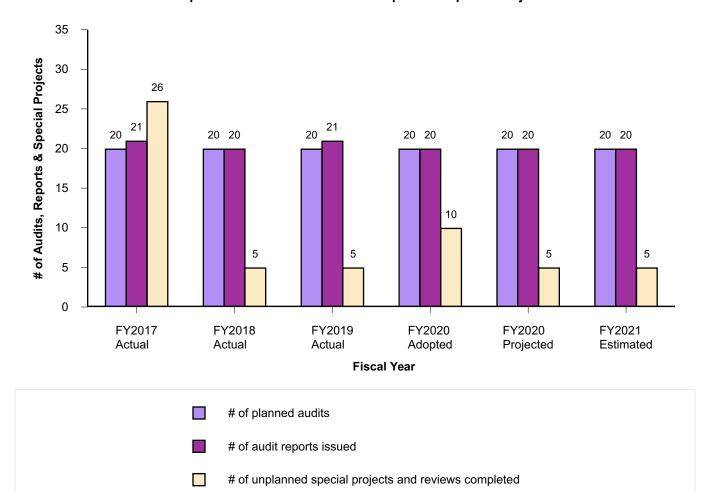
The goal of the Internal Audit Program is to independently examine matters relating to the integrity, efficiency and efficacy of the accounts and operations of the municipality, Hartford Public Schools, and other related entities as required by Charter, federal and State laws, and local ordinances as well as national accounting and auditing standards.

General Fund Expenditures:	\$510,567
General Fund Revenue:	\$0
General Fund Positions:	5
General Fund FTEs:	5.00

Service	Goal	Legal Mandate
Planned Audits	The goal of the Planned Audits Service is to execute a number of specific audits that are selected each year based on a comprehensive risk and exposure analysis, and published in the Internal Audit Department's Annual Audit Plan.	✓
Special Projects and Reviews	The goal of the Special Projects and Reviews Service is to participate in and/or perform a number of special projects and reviews identified by the Chief Auditor or requested by City and Hartford Public Schools management that are deemed necessary and appropriate by the Internal Audit Commission.	√
Administration	The goal of the Administration Service is to provide management, planning, budgeting, accounting, reporting and other support functions for the Internal Audit Program and the Internal Audit Commission.	✓

Key Performance Measures	FY2017	FY2018	FY2019	FY2020	FY2020	FY2021
Rey Feriorillarice Measures	Actual	Actual	Actual	Adopted	Projected	Estimated
Output & Effectiveness						
# of planned audits	20	20	20	20	20	20
# of audit reports issued	21	20	21	20	20	20
% of audit reports issued compared to plan	105%	100%	105%	100%	100%	100%
# of unplanned special projects and reviews completed	26	5	5	10	5	5
# total planned audits and unplanned special projects and reviews completed	47	25	26	30	25	25

Comparison of Planned Audits to Unplanned Special Projects





Office of the Chief Operating Officer

Mission Statement:

The Office of the Chief Operating Officer shall serve as the principal managerial aide to the Mayor, act as the City's procurement agent and coordinate special projects and interdepartmental initiatives.

Significant Features:

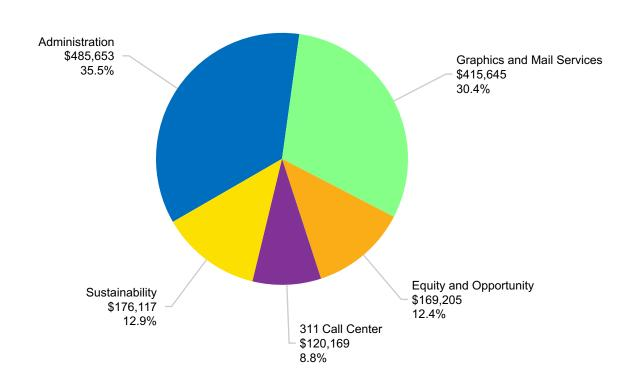
The Adopted Budget for FY2021 is \$1,366,789. This reflects an increase of \$548,567 or 67.0% compared to the Adopted Budget for FY2020. The net increase is the result of transferring or adding eight full-time General Fund positions to the department. The 311 Call Center Program and its three full-time positions were transferred from the Mayor's Office and the Human Relations function and its two full-time positions were transferred from the Finance Department to the new Equity and Opportunity Program. The Sustainability function also was transferred from the Mayor's Office, with one position that had been grant funded in prior years transferred to the General Fund; a grant-funded position also was transferred with the Sustainability function. A new full-time General Fund position was added to the Administration Program in the Office of the Chief Operating Officer and one was added to the Sustainability Program.

Strategic Plan Initiatives:

Improve operational efficiency and effectiveness by:

- · Integrating data driven decision-making practices throughout operating departments
- · Developing processes and procedures that foster effective interdepartmental collaboration
- Support equality, understanding and accountability through enhanced support of various boards and commissions

Department General Fund Budget by Program General Fund Total: \$1,366,789



GENERAL FUND SUMMARY		NERAL FUND SUMMARY FY2019 FY2020 ACTUAL ADOPTED		FY2020 REVISED	FY2021 ADOPTED	FY2022 FORECAST
		ACTUAL	ADOFIED	KEVISED	ADOFTED	FUNECASI
000	Administration	251,668	402,141	402,141	485,653	486,982
004	Graphics and Mail Services	361,873	416,081	416,081	415,645	417,508
005	Equity and Opportunity	0	0	0	169,205	169,669
006	311 Call Center	0	0	0	120,169	120,617
007	Sustainability	0	0	0	176,117	176,586
Gen	eral Fund Total	613,541	818,222	818,222	1,366,789	1,371,362

PROGRAM FULL-TIME POSITION AND FTE SUMMARY		FY2020 ADOPTED	FY2020 ADOPTED	FY2021 ADOPTED	FY2021 ADOPTED
		POSITIONS	FTEs	POSITIONS	FTEs
000	Administration	4	3.75	5	4.75
004	Graphics and Mail Services	2	2.00	2	2.00
005	Equity and Opportunity	0	0.00	2	2.00
006	311 Call Center	0	0.00	3	3.00
007	Sustainability	0	0.00	2	2.00
Gen	eral Fund Total	6	5.75	14	13.75
Grant Funds Total		0	0.25	1	1.25
Prog	ram Total	6	6.00	15	15.00

¹ Summary tables are rounded.

DEPARTMENT PROGRAMS:

Administration Program

The goal of the Administration Program is to provide administrative leadership for Citywide operations.

General Fund Expenditures:	\$485,653
General Fund Revenue:	\$0
General Fund Positions:	5
General Fund FTEs:	4.75

Service	Goal	Legal Mandate
COO Support Staff	Provide administrative support for Citywide operations.	✓

One of the two Sustainability positions/FTEs shown above as supported by General Fund is anticipated to convert to grant funding at the start of FY2021, when the grant allocation process concludes.

Graphics and Mail Services Program

The goal of the Graphics and Mail Services Program is to provide central printing, copy and mail distribution services in a cost-effective and responsive manner to meet the needs of City departments.

General Fund Expenditures:	\$415,645
General Fund Revenue:	\$0
General Fund Positions:	2
General Fund FTEs:	2.00

Program Services:

Service	Goal	Legal Mandate
Graphics and Copy Services	Meet the large-volume copying and printing needs of City departments in a timely, responsive and cost-effective manner.	
Mail Services	Collect and distribute mail for City departments in a timely, responsive and cost-effective manner.	

North Hartford Promise Zone

The North Hartford Promise Zone (NHPZ), an area specially designated by the U.S. Department of Housing and Urban Development, is comprised of Hartford's Northeast, Upper Albany, and Clay Arsenal neighborhoods. The (NHPZ) is a collaborative urban renewal effort being led by local and regional stakeholders to advance five focus areas - Economic Activity, Education, Housing, Health and Wellness, and Public Safety.

Program Services:

Service	Goal	Legal Mandate
Job Creation	Increase residents' net income, financial capabilities, long-term job retention and net worth over time.	
Increase Economic Activity	Attract and retain businesses in the North Hartford Promise Zone commercial corridors that build on recent neighborhood initiatives.	
Expand Education	Increase the number of high school graduates that are college and career ready.	
Increase Access to Quality, Affordable Housing	Create programs that assist Promise Zone residents with preventing foreclosure and provide low-to-moderate-income individuals and/or households with decent, affordable and sustainable rental, homeownership, and home improvement opportunities.	
Improve Health and Wellness	Improve the emotional and physical development of high-risk children and families.	

Equity and Opportunity Program

The goal of Equity and Opportunity is to promote and support the people that live, work and play in the City of Hartford. This is accomplished by providing support to various boards and commissions that promote fair and equal treatment of all people.

General Fund Expenditures:	\$169,205
General Fund Revenue:	\$0
General Fund Positions:	2
General Fund FTEs:	2.00

Service	Goal	Legal Mandate
Boards and Commissions	Provide administrative and technical support, including record keeping, in support of the various boards and commissions missions.	

311 Call Center Program

The goal of the 311 Call Center Program is to provide the public with quick, easy access to all City of Hartford government services and information while maintaining the highest possible level of customer service, and provide insight into ways to improve City government through accurate, consistent measurement and analysis of service delivery.

General Fund Expenditures:	\$120,169
General Fund Revenue:	\$0
General Fund Positions:	3
General Fund FTEs:	3.00

Program Services:

Service	Goal	Legal Mandate
311 Call Center	Respond to citizen calls for information and requests for City services in a timely manner, and work with individual departments to determine support requirements.	

Key Performance Measures	FY2017	FY2018	FY2019	FY2020	FY2020	FY2021
	Actual	Actual	Actual	Adopted	Projected	Estimated
Output & Effectiveness						
# Service Calls to 311	46,040	60,496	49,679	65,000	51,000	55,000
# Calls Abandoned	2,876	9,173	8,607	2,500	7,000	3,500
# Informational Requests	38,372	44,488	34,040	55,000	34,000	40,000
# Work Orders Submitted	7,668	6,835	7,032	9,800	10,000	11,000
# Work Orders Completed	6,913	5,614	5,634	7,000	9,700	10,300
# Requests Submitted via Hartford 311 App	994	1,055	1,753	3,000	2,100	2,500
# Average Speed of Answer (minutes)	1.21	2.23	1.17	1.30	1.00	0.90
# Average Handle Time (minutes)	1.32	1.48	1.59	1.50	1.40	1.30

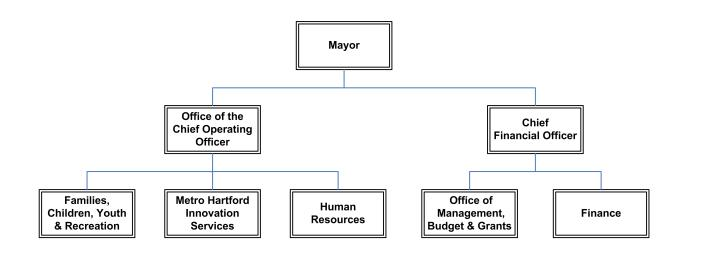
Sustainability Program

In 2017, Mayor Luke Bronin established the City of Hartford Office of Sustainability to advance our economy, improve public health, and promote social equity through environmental stewardship initiatives. The Office collaborates closely with other city agencies, including the Department of Public Works, the Department of Development Services, and Hartford Public Schools, as well as other community partners. Among the Office's strategic priorities is to leverage funding to create long-term savings for the City and residents through energy and energy efficiency projects. The work includes: capacity building, research, community outreach, and contract management.

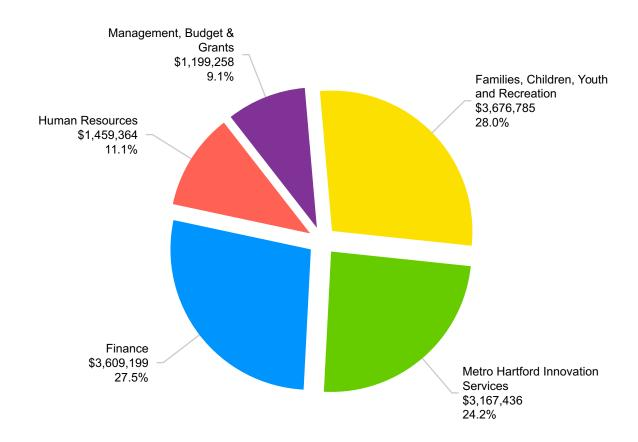
General Fund Expenditures:	\$176,117
General Fund Revenue:	\$0
General Fund Positions:	2
General Fund FTEs:	2.00

Service	Goal	Legal Mandate
Energy Efficiency Projects	Provide administrative and technical support in capacity building, research, community outreach, and contract management.	

General Government: Administrative Services



Department Expenditures as a Percentage of Administrative Services Total of \$13,112,042





Metro Hartford Innovation Services

Mission Statement:

The mission of Metro Hartford Innovation Services (MHIS) is to provide secure, proven, innovative technologies that enhance operational efficiencies while providing convenient access to government and educational information systems for the City of Hartford, the Hartford Public Schools, the Hartford Public Library, and the Hartford Parking Authority.

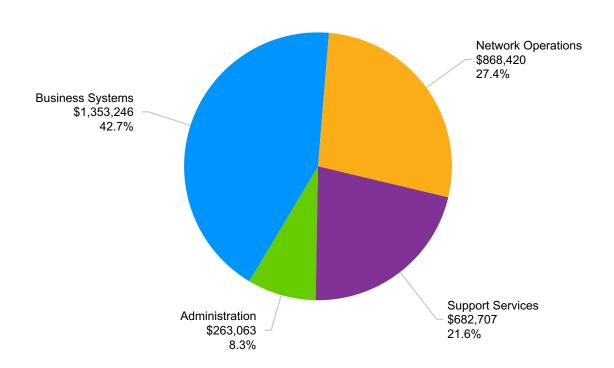
Significant Features:

The City of Hartford and the Hartford Public Schools have a shared service model in which both contribute to MHIS operations to maximize efficiencies. The City's contribution for the FY2021 Adopted Budget is \$3,167,436. This reflects a decrease of \$25,778, or 0.8%, compared to the City's contribution for the FY2020 Adopted Budget. The primary driver of the net decrease is lower Network Operation Program expenses.

Strategic Plan Initiatives:

- Enhance the user experience to improve the ease of use of technology
- Continue to improve cyber security through implementation awareness and security operations
- Improve IT project delivery through change management and process assessments
- Improve IT systems districtwide to support the District Model of Excellence
- · Continue to identify and pursue opportunities to simplify and streamline IT purchasing

MHIS Fund Budget by Program City MHIS Fund Only: \$3,167,436



CITY MHIS FUND SUMMARY	FY2019	FY2020	FY2020	FY2021	FY2022
	ACTUAL	ADOPTED	REVISED	ADOPTED	FORECAST
Contribution	3,188,510	3,193,214	3,193,214	3,167,436	3,283,047
Expenditures	3,386,245	3,193,214	3,193,214	3,167,436	3,283,047
Fund Balance Expense Increase/(Decrease)	(197,735)	0	0	0	0

PROGRAM FULL-TIME POSITION AND FTE SUMMARY	FY2020 ADOPTED POSITIONS	FY2020 ADOPTED FTEs	FY2021 ADOPTED POSITIONS	FY2021 ADOPTED FTEs
Metro Hartford Innovation Services	14	14.00	14	14.00
General Fund Total	14	14.00	14	14.00

Summary tables are rounded.

DEPARTMENT PROGRAMS - City MHIS Fund Only:

Administration Program

The goal of the Administration Program is to ensure alignment with Mayoral and Superintendent strategic, short- and long-term goals, policies, and procedures; to provide leadership in technology decision-making both internally and externally; build and maintain relationships with the City's operating departments including The Hartford Public Schools' departments and all school sites; maintain control of, and provide accountability for, the department's budget; and ensure that all members of MHIS have the tools, training and support they need to succeed in their work.

General Fund Expenditures:	\$263,063
General Fund Revenue:	\$0
General Fund Positions:	3
General Fund FTEs:	3.00

Program Services:

Service	Goal	Legal Mandate
Administration	Effective oversight and documentation of all IT purchases, operations, and contracts through planning, budgeting, and quality assurance measures.	✓
Disaster Recovery/ Business Continuity	Ensure that a working plan is in place that will reduce or eliminate downtime in the event of systems failure or disaster.	

Key Performance Measures	FY2017	FY2018	FY2019	FY2020	FY2020	FY2021
	Actual	Actual	Actual	Adopted	Projected	Estimated
Output & Effectiveness						
\$ IT Spending per FTE	\$4,800	\$4,800	\$4,800	\$4,800	\$4,800	\$4,800
# Users per IT Staff	191	191	191	191	191	191
# Students per School Technician	3,281	3,500	3,162	3,162	3,162	3,162
# Devices (phone, PC, laptop, etc.) per Technician	3,666	3,333	4,000	4,000	4,000	4,000

Business Systems Program

The goal of the Business Systems Program is to provide system administration, security and support for the financial, human resource, and enterprise management and reporting systems used by the Board of Education and the City of Hartford.

General Fund Expenditures:	\$1,353,246
General Fund Revenue:	\$0
General Fund Positions:	7
General Fund FTEs:	7.00

Program Services:

Service	Goal	Legal Mandate
Financial Management/ Finance Systems/Time and Attendance/ Pension	Implement and provide technical support for financial management systems used for payroll, human resources, revenue collection, and other financial activities of City government and the Hartford Public Schools.	√
Gov-Services/GIS	Provide direction for application design, analysis, architecture, and support for reliable operation of the geographic information system.	
Gov-Services	Provide continued support for the operation of Munis and other systems supporting non-financial government services.	
Application Development	Develop custom applications and provide distinctive solutions aimed at streamlining and improving business processes.	
Software development and support for social services case and performance management	Provide ongoing management, training, and a process for technical support and enhancements to a case management and performance measurement system used by Health and Human Services, the Department of Families, Children, Youth and Recreation, and many community-based organizations throughout the City.	

Network Operations Program

The goal of the Network Operations Program is to support the municipality's 112-site data and voice communications network; design and implement technology infrastructure; provide consultation to enable delivery of applications and services; manage the Hartford Public Schools' and Library's participation in the federal E-Rate program, which provides funding annually to the Schools' and Library's voice and data services; and safeguard electronic systems and information.

General Fund Expenditures:	\$868,420
General Fund Revenue:	\$0
General Fund Positions:	2
General Fund FTEs:	2.00

Program Services:

Service	Goal	Legal Mandate
Network Infrastructure- Maintenance Support	Maintain the municipality's extensive local and wide area network to ensure a highly reliable and secure network infrastructure to meet the needs of City technology users including Police, Fire, City, Schools and Libraries.	✓
Voice Systems	Maintain the municipality's' voice infrastructure including 9000+ end points. Enable cost- effective and efficient voice communications standards and tools for all municipal workers so that they may work effectively.	
Wi-Fi and Camera Networks	Maintain City wireless and security camera networks.	

Key Performance Measures	FY2017	FY2018	FY2019	FY2020	FY2020	FY2021
	Actual	Actual	Actual	Adopted	Projected	Estimated
Output & Effectiveness						
% systems that are fully patched	95%	100%	99.99%	99.99%	99.99%	99.99%
% known applications under security management	35%	100%	100%	100%	100%	100%
% outbound DNS traffic that is monitored and filtered	100%	100%	100%	100%	100%	100%
% staff completing SANS security training	0%	10%	55%	100%	100%	100%

Support Services Program

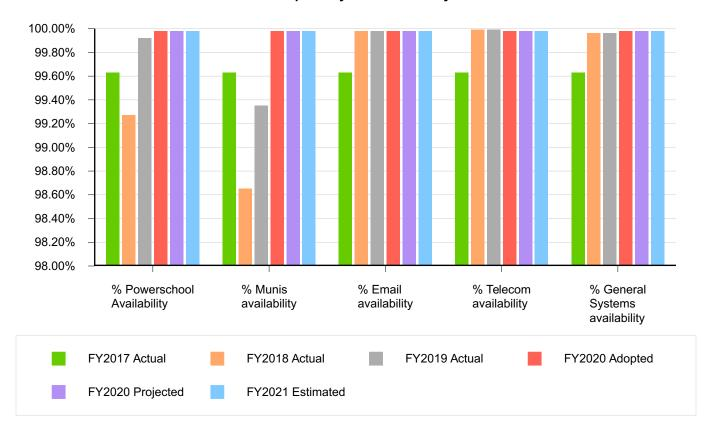
The goal of the Support Services group is to provide the City of Hartford, Hartford Public Schools, and Hartford Public Library with timely, corrective, and consistent end-user and citizen support through the MHIS Help Desk. Provide preventive maintenance, project management, and technology purchasing support in the areas of computer hardware and accessories, software, printers, and mobile devices.

General Fund Expenditures:	\$682,707
General Fund Revenue:	\$0
General Fund Positions:	2
General Fund FTEs:	2.00

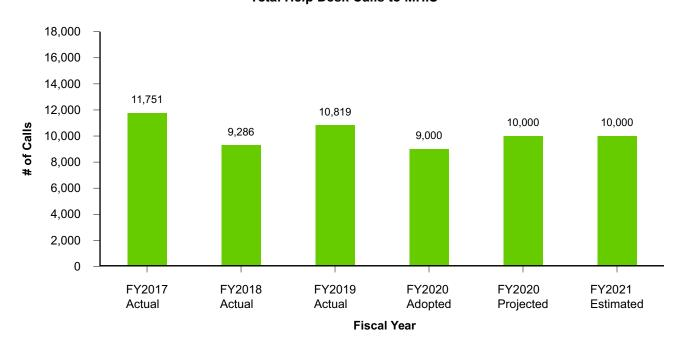
Service	Goal	Legal Mandate
Help Desk	Provide timely, efficient, and measurable quality responsiveness to end-user requests.	✓
Onsite Technical Services	Respond to user calls for services in a timely manner and work with individual departments and school sites to determine support requirements to meet strategic goals.	✓
Desktop Standardization & Asset Management	Utilize remote management tools to monitor and maintain consistency, monitor licensing compliance, and actively participate in software and hardware refresh cycle planning.	
Data Center Management	Act as custodian for all data storage and informational access.	
Cyber Security	Secure IT systems by providing methods, awareness and tools for deterring, protecting, detecting, and adapting to malicious cyber activities.	
Mobile Device Support	Enable cost-effective and reliable mobile device services and support to meet the future needs of all municipal workers so they may work effectively and remotely.	
Program Management Office (PMO)	Create a functional Program Management Office that establishes and implements project management methodologies for the benefit of MHIS in a way that encourages collaboration, standardization, and overall improvement in project results across MHIS.	

Key Performance Measures	FY2017	FY2018	FY2019	FY2020	FY2020	FY2021
	Actual	Actual	Actual	Adopted	Projected	Estimated
Output & Effectiveness		'				1
# Help Desk calls to MHIS	11,751	9,286	10,819	9,000	10,000	10,000
% of support calls completed within standard turnaround time	82%	90%	90%	90%	90%	90%
# Average time to resolve support calls (minutes)	33.29	30.00	32.00	30.00	30.00	30.00
User Satisfaction Rating (on 1-5 scale, in which 5 is best)	4.0	4.5	4.5	5.0	5.0	5.0
% Powerschool Availability	99.63%	99.27%	99.92%	99.98%	99.98%	99.98%
% Munis availability	99.63%	98.65%	99.35%	99.98%	99.98%	99.98%
% Email availability	99.63%	99.98%	99.98%	99.98%	99.98%	99.98%
% Telecom availability	99.63%	99.99%	99.99%	99.98%	99.98%	99.98%
% General Systems availability	99.63%	99.96%	99.96%	99.98%	99.98%	99.98%
# of days training labs utilized	75	118	88	50	35	60
Projects						
% of projects in alignment with Strategic Priorities	36%	40%	60%	30%	60%	60%
% project effort focused on new projects vs. maintenance, enhancements or tickets	<1%	30%	40%	20%	40%	40%
# TOTAL OPEN	50	30	26	30	30	35
# Open - On Time	31	10	7	25	25	25
# Open - Delayed	19	19	11	5	5	5
# Total Closed	17	5	6	15	15	8

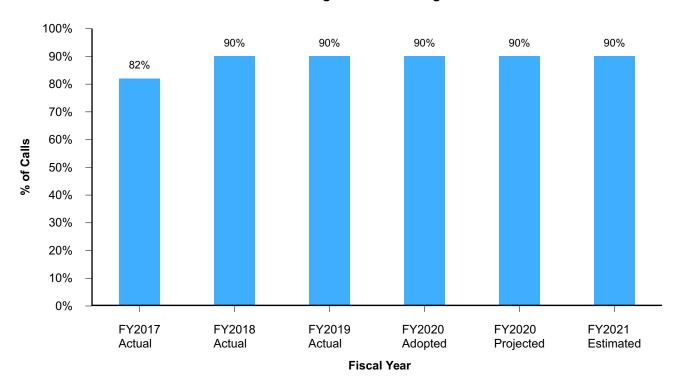
Enterprise System Availability



Total Help Desk Calls to MHIS



Calls to MHIS Meeting Service Level Agreement



Finance

Mission Statement:

The mission of the Finance Department is to ensure the fiscal integrity of the City of Hartford by exercising due diligence and control over the City's assets and resources, and providing timely and accurate reporting under the guidelines of Generally Accepted Accounting Principles (GAAP). Additionally, Finance will provide quality services and support to both our internal and external customers through the efficient and effective use of sound business principles and a dedication to excellent customer service.

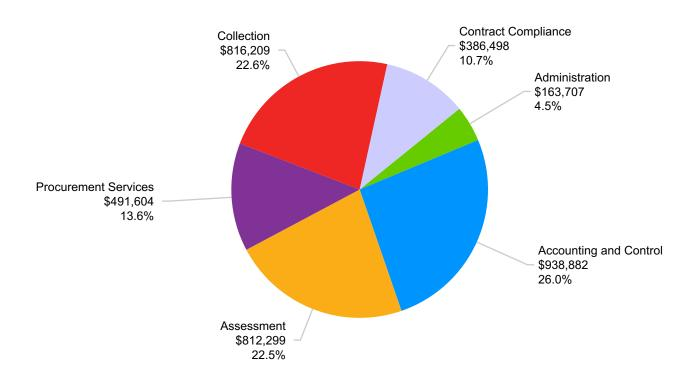
Significant Features:

The Adopted Budget for FY2021 is \$3,609,199. This reflects a decrease of \$193,976 or 5.1% compared to the FY2020 Adopted Budget. The Adopted Budget for FY2021 reflects the transfer of two Human Relations' personnel to the Chief Operating Officer's office. The net decrease is the result of these transfers and the transfer of associated Human Relations' non-personnel accounts.

Strategic Plan Initiatives:

- Ensure that all financial reporting is in accordance with Generally Accepted Accounting Principles (GAAP) as well as the reporting standards promulgated by the Governmental Accounting Standards Board (GASB)
- · Maximize the collection of current and delinquent municipal taxes while ensuring fair and equitable service to all taxpayers
- Enhance applicable contract compliance monitoring and reporting

Department General Fund Budget by Program General Fund Total: \$3,609,199



GENERAL FUND SUMMARY	FY2019	FY2020	FY2020	FY2021	FY2022
	ACTUAL	ADOPTED	REVISED	ADOPTED	FORECAST
000 Administration	248,905	164,197	164,197	163,707	165,443
001 Accounting and Control	873,013	953,908	953,908	938,882	949,313
002 Assessment	729,106	809,793	809,793	812,299	821,427
004 Procurement Services	388,260	486,567	486,567	491,604	496,750
007 Collection	617,201	835,727	835,727	816,209	824,598
008 Contract Compliance	445,166	552,983	552,983	386,498	390,692
General Fund Total	3,301,651	3,803,175	3,803,175	3,609,199	3,648,221

PROGRAM FULL-TIME POSITION AND FTE SUMMARY	FY2020 ADOPTED POSITIONS	FY2020 ADOPTED FTEs	FY2021 ADOPTED POSITIONS	FY2021 ADOPTED FTEs
000 Administration	1	1.00	1	1.00
001 Accounting and Control	13	12.25	13	12.25
002 Assessment	9	9.00	9	9.00
004 Procurement Services	5	5.00	5	5.00
007 Collection	10	10.00	11	11.00
008 Contract Compliance	7	7.00	5	5.00
General Fund Total	45	44.25	44	43.25
Grant Funds Total	1	1.25	1	1.25
MERF Fund Total	0	0.50	0	0.50
Program Total	46	46.00	45	45.00

Summary tables are rounded.

DEPARTMENT PROGRAMS:

Administration Program

The goal of the Administration Program is to maintain and enhance the Department's ability to appropriately account for and manage financial resources through the application of internal controls and the enforcement of established policies and procedures.

General Fund Expenditures:	\$163,707
General Fund Revenue:	\$82,508,164
General Fund Positions:	1
General Fund FTEs:	1.00

Service	Goal	Legal Mandate
Administration	Responsibly manage the programs of the Department, provide direction to staff to meet the Department's goals, objectives and plans, and implement as well as manage programs required by federal laws, State laws, and the City's Charter and Municipal Code as they relate to the sound financial management and fair and equitable treatment for all in the City. This includes financial reporting as well as the supervision and control of all budget appropriations, refinancing of bonds and issuance of debt.	√

Accounting and Control Program

The goal of the Accounting and Control Program is to prepare, control and process all accounting documents, prepare financial statements, and maintain the Munis ERP financial system for the City, the Board of Education, the Hartford Public Library, City golf courses, the Hartford Parking Authority, and the Hartford Stadium Authority in order to provide accurate and timely financial reporting to decision makers, financial institutions, and the public.

General Fund Expenditures:	\$938,882
General Fund Revenue:	\$0
General Fund Positions:	13
General Fund FTEs:	12.25

Program Services:

Service	Goal	Legal Mandate
Accounting	Provide day-to-day financial transaction processing and accounting for the production of the Comprehensive Annual Financial Report (CAFR) and federal and State Single Audit with an unqualified independent audit opinion.	√
Accounts Payable/ Pre-Audit	Account properly for the financial transactions of the City of Hartford.	✓
Payroll	Process timely and accurate payrolls and reports in order to respond to customers' (e.g., employee, retiree, legal authority) inquiries in an efficient manner.	✓

Key Performance Measures	FY2017 Actual	FY2018 Actual	FY2019 Actual	FY2020 Adopted	FY2020 Projected	FY2021 Estimated
Output & Effectiveness			,			
# of days payable outstanding	38	42	40	42	40	40
% of invoices paid within 35 days of receipt	71%	70%	67%	70%	67%	70%
% City employees participating in direct deposit	82%	86%	80%	95%	85%	85%
% City retirees participating in direct deposit	90%	91%	92%	95%	92%	92%

Assessment Program

The goal of the Assessment Program is to discover, list and value all real property, personal property, tax-exempt property and motor vehicles in the City in order to produce a Grand List by January 31st of each year for use by the City Council in establishing the annual appropriation and by the Tax Collector for billing and collection.

General Fund Expenditures:	\$812,299
General Fund Revenue:	\$0
General Fund Positions:	9
General Fund FTEs:	9.00

Service	Goal	Legal Mandate
Grand List Determination	Determine the value of all taxable real property, personal property and motor vehicle Grand Lists. Also assist veteran and elder homeowners with tax relief applications.	✓

Key Performance Measures	FY2017	FY2018	FY2019	FY2020	FY2020	FY2021
	Actual	Actual	Actual	Adopted	Projected	Estimated
Output, Efficiency & Effectiveness						
# of assessment appeals	16	234	1,127	100	300	100
\$ revenue lost per appeal	\$11,906	\$12,214	\$10,457	\$7,500	\$5,000	\$7,500

Procurement Services Program

The goal of the Procurement Services Program is to serve as the purchasing agent for the City of Hartford in order to procure goods and services following federal, State, Charter, and Municipal Code requirements. This includes administration of the City's Supplier Diversity Program, which includes the Minority- and Women-Owned Business Enterprise (MWBE) certification that seeks to ensure equality for all persons and entities, increase economic opportunities for certified MWBEs, and to eliminate barriers to their participation in the procurement and award of contracts for goods and services.

General Fund Expenditures:	\$491,604
General Fund Revenue:	\$26,150
General Fund Positions:	5
General Fund FTEs:	5.00

Service	Goal	Legal Mandate
Procurement Services	Maintain an entity-wide perspective on activities, issues, requirements, policies and statutes in order to distribute timely and accurate information that enables the City to make the best use of its limited resources. Activities in support of this goal include strategic planning, knowledge distribution, purchasing requirements, procurement, contracting, and compliance.	✓
Supplier Diversity Program	Maintains, enhances, and monitors the City of Hartford's supplier diversity program that promotes the City's commitment to MWBE and Small Business Enterprise (SBE) utilization.	✓

Key Performance Measures	FY2017	FY2018	FY2019	FY2020	FY2020	FY2021
	Actual	Actual	Actual	Adopted	Projected	Estimated
Output						
# of closed contracts with MWBE participation stipulations	24	23	12	25	20	25
# of open contracts with MWBE participation stipulations	35	25	40	25	40	45
# of closed contracts with Davis-Bacon and prevailing wage requirements ¹	19	20	12	20	20	25
# of open contracts with Davis-Bacon and prevailing wage requirements	37	18	29	25	40	45
# of closed contracts with minority and woman trade workers participation stipulations	24	23	10	25	20	25
# of open contracts with minority and woman trade workers participation stipulations	40	25	40	25	40	45
# of closed contracts with Hartford Residents workers participation stipulation	24	23	10	25	20	25
# of open contracts with Hartford Residents workers participation stipulation	40	25	40	25	40	45
Effectiveness		,			<u>'</u>	
% of closed contracts in compliance with MWBE participation	88%	83%	92%	95%	95%	95%
% of closed contracts in compliance with Davis-Bacon and Prevailing Wages	100%	100%	100%	100%	100%	100%
% of closed contracts in compliance with minority and woman trade workers participation	100%	91%	92%	95%	95%	95%
% of closed contracts in compliance with Hartford Residents workers participation	46%	65%	92%	75%	75%	75%
% of contracts in compliance with the living wage ²	75%	83%	92%	100%	100%	100%

The Davis-Bacon Act requires that each contract over \$2,000 of construction, alteration, or repair of public buildings or public works shall contain a clause setting forth the minimum wages to be paid to various classes of laborers and mechanics employed under the contract. Under the provisions of the Act, contractors or their subcontractors are to pay workers employed directly upon the site of the work no less than the locally prevailing wages and fringe benefits paid on a project of a similar character.

² FY2019 Actual number is estimated, report is not final.

Collection Program

The goal of the Collection Program is to bill and collect in an efficient and equitable manner all real estate, personal property and motor vehicle taxes that fund the operations of City government and maintain fiscal stability.

General Fund Expenditures:	\$816,209
General Fund Revenue:	\$281,984,623
General Fund Positions:	11
General Fund FTEs:	11.00

Program Services:

Service	Goal	Legal Mandate
Tax Billing and Collection Processing	Collects, processes, balances, deposits, and reports all tax revenue in an efficient and accurate manner.	✓

Key Performance Measures	FY2017 Actual	FY2018 Actual	FY2019 Actual	FY2020 Adopted	FY2020 Projected	FY2021 Estimated
Effectiveness						
# of tax payments paid online	20,310	26,672	37,846	32,000	42,000	52,000

Contract Compliance Program

The goal of the Contract Compliance program is to promote and support the people that live, work, and play in the City of Hartford. This is accomplished by providing contract monitoring and reporting on the City of Hartford's applicable contracts regarding the City's Living Wage and labor standards/prevailing wages, as well as using governmental mechanisms related to affirmative action and equal opportunity to maximize economic opportunities for local businesses, including minority- and woman-owned, and Hartford residents.

General Fund Expenditures:	\$386,498
General Fund Revenue:	\$0
General Fund Positions:	5
General Fund FTEs:	5.00

Service	Goal	Legal Mandate
Prevailing Wages Compliance	Ensure that all construction projects comply with prevailing wage laws, including the Davis-Bacon Act.	✓
Minority and Woman Trade Workers Compliance	Ensure that construction contractors comply with the requirements for hiring minorities and women across all trades.	✓
Hartford Residents Workers Compliance	Ensure that construction contractors comply with the requirements for hiring Hartford residents.	✓
Living Wage Compliance	Verify that service contracts are in compliance with the City of Hartford's Living Wage.	✓
Tax Fixing Agreement	Ensure that development projects receiving tax incentives comply with contractual stipulations regarding the employment participation of Hartford residents and minority trade workers, as well as the utilization of Minority Business Enterprises.	✓
MWBE Participation	Ensure that all construction projects comply with the 15% MWBE participation guidelines.	✓



Human Resources

Mission Statement:

The Department of Human Resources is committed to providing effective guidance and support to all City departments with respect to hiring, managing, developing and retaining employees. By establishing Human Resources policies and procedures, the Department provides fair, consistent and clear standards to be applied by the City of Hartford as an employer. The Department provides direct services in the following areas: Compensation, Classification, Benefits, Employee Relations, Labor Relations, Training and Development, Recruitment, and HR Technology. In addition, the Department serves as a resource to Department Heads and City Administration on matters involving collective bargaining agreements and State and federal employment law.

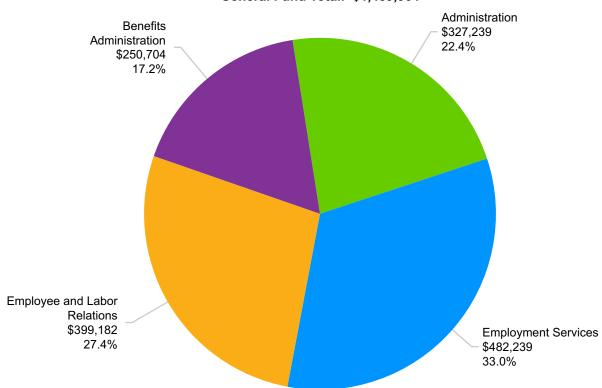
Significant Features:

The Adopted Budget for FY2021 is \$1,459,364. This reflects an increase of \$202,188, or 16.1%, compared to the FY2020 Adopted Budget. The primary driver of the increase is the addition of an Assistant HR Director position and additional part-time resources for employment services and labor relations services, offset by lower salaries budgeted for new employees.

Strategic Plan Initiatives:

- Negotiate collective bargaining agreements that are fair and equitable
- Partner with departments to prioritize the hiring of Hartford residents, particularly within Public Safety positions
- Update polices and department procedures
- · Provide mandated and optional training opportunities to City employees
- Automate HR systems to reduce administrative burden and increase organization effectiveness

Department General Fund Budget by Program General Fund Total: \$1,459,364



GENERAL FUND SUMMARY	FY2019	FY2020	FY2020	FY2021	FY2022
	ACTUAL	ADOPTED	REVISED	ADOPTED	FORECAST
000 Administration	265,422	317,369	317,369	327,239	327,808
001 Employment Services	548,158	493,702	493,702	482,239	484,406
004 Employee and Labor Relations	231,594	197,111	197,111	399,182	401,258
005 Benefits Administration	186,250	248,994	248,994	250,704	251,138
General Fund Total	1,231,425	1,257,176	1,257,176	1,459,364	1,464,610

PROGRAM FULL-TIME POSITION AND FTE SUMMARY	FY2020 ADOPTED	FY2020 ADOPTED	FY2021 ADOPTED	FY2021 ADOPTED
AND FIE SUMMANI	POSITIONS	FTEs	POSITIONS	FTEs
000 Administration	4	4.00	4	4.00
001 Employment Services	5	5.00	4	4.00
004 Employee and Labor Relations	1	1.00	3	3.00
005 Benefits Administration	3	3.00	3	3.00
General Fund Total	13	13.00	14	14.00

Summary tables are rounded.

DEPARTMENT PROGRAMS:

Personnel Administration Program

The goal of the Personnel Administration Program is to oversee the activities of the Department; provide direction and support to ensure that staff conduct all business in compliance with City Human Resources policies and procedures, collective bargaining agreements, and State and federal employment laws; to ensure that the Department fulfills all requirements under the City Charter; and to ensure that staff strive to meet the Department's goals and objectives.

General Fund Expenditures:	\$327,239
General Fund Revenue:	\$22,470
General Fund Positions:	4
General Fund FTEs:	4.00

Service	Goal	Legal Mandate
Administration	Oversee all of the functions in the Human Resources Department and provide direction and guidance to streamline processes and services provided by the Department.	✓
Policies and Procedures	Establish policies and procedures to ensure compliance with State and federal employment laws and the 7 collective bargaining agreements. Follow federal, State and regulatory guidelines to ensure the proper and correct administration to all employees while being mindful of contractual obligations.	✓
City Leadership	Apprise and advise City leadership on issues having significant impact on the City in regard to employees, recruitment, collective bargaining, negotiations, employee and retiree benefits, and workers' compensation. Make recommendations on possible courses of action and strategy.	
Records	Ensure the establishment and maintenance of legally mandated employment records, including hardcopy and electronic versions. Work with MHIS to manage personnel records in Munis and on-board new employees.	√
HR Technology and other Support	Provide a full range of administrative and technical support services to Human Resources Department staff. Manage the ongoing implementation of HR Technology and HR Programs.	
Equal Employment Opportunity	Ensure that all employees and potential employees receive fair and equitable treatment regardless of protected status or lack thereof.	✓

Employment Services Program

The goal of the Employment Services Program is to conduct effective recruitments in order to provide City departments with qualified and diverse candidates for promotional and open competitive opportunities.

General Fund Expenditures:	\$482,239
General Fund Revenue:	\$0
General Fund Positions:	4
General Fund FTEs:	4.00

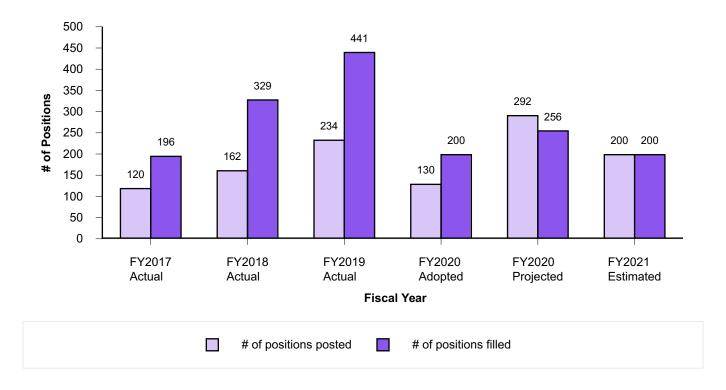
Service	Goal	Legal Mandate
Recruitment	Assist City departments by conducting recruitments to attract qualified candidates to fill vacancies in a timely manner in order to sustain a productive workforce. Identify methods to filter applicants and administer appropriate examinations to ensure that candidates meet the established minimum standards required to perform the work.	✓
Classification	Review and make recommendations regarding the appropriate classifications, modifications and/or creation of new classifications.	✓
Compensation	Verify and input compensation changes in a timely manner. Conduct salary surveys and make recommendations regarding changes.	✓
Liaison	Serve as a point of contact for assigned departments on general issues related to employment. Resolve issues or make referrals as necessary, to other HR Staff members or other available resources as appropriate.	
Training	Establish a training curriculum to keep the City compliant with State and federal mandates and for developing employees based on the knowledge and skills necessary to become an effective and productive employee.	

Key Performance Measures	FY2017	FY2018	FY2019	FY2020	FY2020	FY2021
	Actual	Actual	Actual	Adopted	Projected	Estimated
Output & Effectiveness		·	·			
# of FT Positions Posted ¹	120	162	234	130	292	200
# of FT Positions Filled ²	196	329	441	200	256	200
# Applications Processed	2,054	2,539	3,367	2,500	4,028	3,000
# of New Hires	74	226	147	150	276	140
# of New Hires Filled with Hartford Residents	34	136	57	80	60	70
% of New Hires Filled with Hartford Residents	46%	60%	39%	53%	22%	50%
# of Written, Oral and/or Performance Exams Administered	10	22	13	20	20	25
# of Training Courses Sponsored by HR	3	2	3	10	41	50
# of Full-Time Employees attending at least one training course	82	15	904	150	75	1,400
# of Employees who are Hartford Residents	677	779	669	928	700	700
# FT Hartford Residents	452	436	449	500	450	500
# PT Hartford Residents	225	343	220	428	220	200
# of Employees who are Non-Hartford Residents	891	886	958	1,019	950	900
% of Employees who are Hartford Residents	43%	47%	41%	48%	42%	44%
% of Employees who are Non-Hartford Residents	57%	53%	59%	52%	58%	56%

¹ Positions Posted includes open, competitive and promotional.

² Positions Filled includes new hires and promotions.

Positions Posted and Positions Filled



Employee and Labor Relations Program

The goal of the Employee and Labor Relations Program is to provide consistent contract interpretation, advise Department Heads and City Administration, negotiate collective bargaining agreements, resolve grievances and employee issues, and avoid arbitration/prohibited practice cases.

General Fund Expenditures:	\$399,182
General Fund Revenue:	\$0
General Fund Positions:	3
General Fund FTEs:	3.00

Service	Goal	Legal Mandate
Contract Administration	Ensure compliance with collective bargaining agreements. Provide guidance to City Administration, Department Heads, and managers on employment and labor relations issues. Advise and counsel managers and employees as needed.	✓
Contract Negotiations	Negotiate collective bargaining agreements. Elicit input and foster collaboration among Human Resources, Pension, Finance, Management, Budget and Grants, and departments prior to contract negotiations.	✓
Grievance Hearings	Conduct grievance hearings in an impartial and timely manner. Issue written decisions and/or draft settlement agreements as needed. Attend hearings as required at American Arbitration Association (AAA) or State Board of Mediation and Arbitration (SBMA).	√
Training	Provide training on collective bargaining agreements to eliminate or reduce grievances, especially in those areas where most grievances arise, such as overtime.	
Labor Board Complaints and CHRO Matters	Collaborate with Corporation Counsel in responding to and resolving Commission on Human Rights and Opportunities (CHRO) and Labor Board Complaints, by gathering data, fact-finding, responding to position statements and serving as a witness at hearings.	✓

Key Performance Measures	FY2017	FY2018	FY2019	FY2020	FY2020	FY2021		
	Actual	Actual	Actual	Adopted	Projected	Estimated		
Output & Effectiveness								
# Grievances Filed	26	36	50	40	46	40		
# Grievances Resolved	26	21	21	20	21	30		
# Municipal Prohibited Practice (MPPs) Filed	6	4	2	2	1	1		
# MPPs Resolved	3	1	1	1	1	1		
# EEO Complaints Filed	10	11	15	15	40	30		
# EEO Complaints Closed	8	8	10	8	30	25		

Benefits Administration Program

The goal of the Benefits Administration Program is to develop, coordinate, manage and administer medical, prescription drug, dental, life, accidental death & dismemberment (AD&D), long-term disability, retirement/pension, FMLA and voluntary benefit programs for active and retired employees in a cost-effective manner.

General Fund Expenditures:	\$250,704
General Fund Revenue:	\$0
General Fund Positions:	3
General Fund FTEs:	3.00

Service	Goal	Legal Mandate
Benefits Administration	Administer medical, prescription and dental benefits for active and retired employees and their enrolled dependents. Administer life/AD&D and long-term disability insurance benefits for employees and/or retirees. Educate employees on programs such as: High-Deductible Health Plans, Health Savings Accounts, Flexible Savings Accounts (FSAs), Dependent Care Accounts, College Savings Accounts (CHET 529) plans, voluntary income replacement programs, Long-Term Disability insurance, and the City's discount and wellness financial incentive programs. Provide COBRA notices to terminating employees when warranted.	√
Risk Management and Safety	Work with Department Heads and the Risk Manager to reduce the City's Workers' Compensation liabilities and develop strategies to minimize employee accident risks. Provide injured employees with access to healthcare services in an efficient and effective manner to reduce absenteeism.	√
Health & Wellness	Encourage a healthier workforce by offering opportunities that support healthy behaviors for employees and their dependents. Coordinate clinical services, education, tools and resources. Explore innovative programs and best practices to incorporate into an employee's overall health plan. Make recommendations on wellness initiatives that include career, community, social, financial and physical well-being.	
Cost Containment	Review and make recommendations regarding underutilized or new services to meet the demographics and healthcare needs of employees. Study healthcare trends and make recommendations on possible savings of healthcare costs.	
Pension/Retirement Savings Plans	Collaborate with the Pension Unit to ensure that the appropriate deductions are made for medical and dental insurance for retirees. Assist Pension Unit by providing information regarding the City's 457 Deferred Compensation Plan.	√

Key Performance Measures	FY2017	FY2018	FY2019	FY2020	FY2020	FY2021		
	Actual	Actual	Actual	Adopted	Projected	Estimated		
Output & Effectiveness								
# City Actives - Contracts ¹ Managed	1,310	1,271	1,233	1,221	1,198	1,190		
# City Actives - Members ² Managed	3,437	3,211	2,930	2,930	2,801	2,800		
# Non-Medicare Retirees - Contracts Managed	645	669	655	660	630	630		
# Non-Medicare Retirees - Members Managed	1,251	1,301	1,249	1,249	1,179	1,170		
# Medicare Retirees - Contracts Managed	728	721	734	722	726	720		
# Non-Medicare Retirees - Members Managed	774	759	734	724	727	720		
# Library Actives - Contracts Managed	67	63	59	65	60	60		
# Library Actives - Members Managed	160	135	121	120	130	130		
# Library Retirees - Contracts Managed	4	4	3	4	1	1		
# Library Retirees - Members Managed	8	7	5	6	2	2		

A Contract may include one or multiple members
 Members are actual lives covered

Management, Budget and Grants

Mission Statement:

The mission of the Office of Management, Budget and Grants is to provide professional, robust and accurate financial forecasting, budget development and fiscal control, operations analysis, and grants management to Hartford's elected leadership, executive management, department directors and constituents, enabling them to make informed decisions regarding the allocation and use of resources required to achieve City goals. The Office of Management, Budget and Grants strives to maximize leveraging of state, federal and local grant opportunities to fund programs and services that will benefit the citizenry of the City of Hartford.

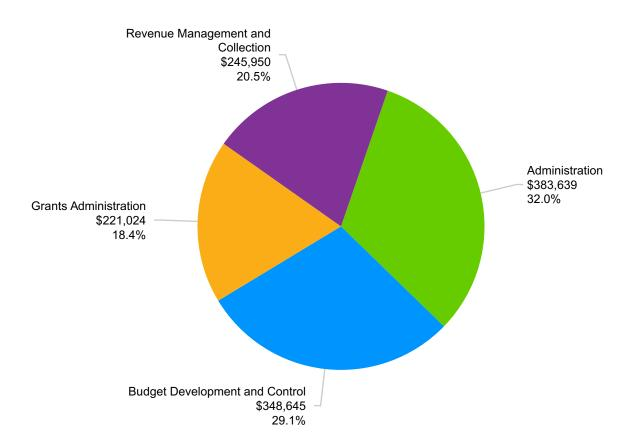
Significant Features:

The Adopted Budget for FY2021 is \$1,199,258. This reflects an increase of \$11,298, or 1.0%, compared to the FY2020 Adopted Budget. The net increase is the result of replacing a Project Manager in the Grants Office with a Senior Project Manager.

Strategic Plan Initiatives:

- · Provide accurate financial reporting and rigorous analysis
- Track progress and maintain adherence to long-term fiscal sustainability plan for the City of Hartford
- Aggressively pursue grant opportunities to support administrative priorities
- Increase focus on delinquent revenue collections for private duty, special events, and use of City property in an effort to reduce delinquencies and increase the percentage of paid accounts

Department General Budget by Program General Fund Total: \$1,199,258



Department Budget Summary:

GENERAL FUND SUMMARY	FY2019	FY2020	FY2020	FY2021	FY2022
	ACTUAL	ADOPTED	REVISED	ADOPTED	FORECAST
000 Administration	152,645	391,035	391,035	383,639	384,666
001 Budget Development and Control	340,589	348,901	348,901	348,645	349,573
002 Grants Administration	163,242	209,734	209,734	221,024	221,807
005 Revenue Management and Collection	200,269	238,290	238,290	245,950	246,578
General Fund Total	856,745	1,187,960	1,187,960	1,199,258	1,202,625

GRANT SUMMARY	FY2019	FY2020	FY2020	FY2021	FY2022
	ACTUAL	ADOPTED	REVISED	ADOPTED	FORECAST
CDBG	3,000,560	3,517,190	3,453,792	6,386,684	3,400,000
ESG/HOPWA	1,443,362	1,448,702	1,619,952	2,810,209	1,450,000
Grant Total	4,443,922	4,965,892	5,073,744	9,196,893	4,850,000

PROGRAM FULL-TIME POSITION AND FTE SUMMARY	FY2020 ADOPTED POSITIONS	FY2020 ADOPTED FTEs	FY2021 ADOPTED POSITIONS	FY2021 ADOPTED FTEs
000 Administration	4	3.90	4	3.90
001 Budget Development and Control	4	4.00	4	4.00
002 Grants Administration	2	1.51	2	1.51
005 Revenue Management and Collection	3	3.00	3	3.00
General Fund Total	13	12.41	13	12.41
Grant Funds Total	3	3.59	3	3.59
Program Total	16	16.00	16	16.00

Summary tables are rounded.

DEPARTMENT PROGRAMS:

Administration Program

The goal of the Administration Program is to provide leadership and direction in order to fulfill the department's mission and achieve its goals and objectives, and to utilize data to review and analyze City operations in order to improve productivity.

General Fund Expenditures:	\$383,639
General Fund Revenue:	\$0
General Fund Positions:	4
General Fund FTEs:	3.90

Service	Goal	Legal Mandate
Administration	Oversee the functions of the department by providing direction to staff in budget development and control, process improvement, capital improvement planning, and grants administration.	

Key Performance Measures	FY2017	FY2018	FY2019	FY2020	FY2020	FY2021		
	Actual	Actual	Actual	Adopted	Projected	Estimated		
Output & Effectiveness	Output & Effectiveness							
# New Lost Time Workers' Compensation Claims Filed	250	119	115	120	125	125		
# New Medical Only Workers' Compensation	165	209	169	200	200	200		
# Lost Time Workers' Compensation Claims Closed	302	71	89	85	100	100		
# Medical Only Workers' Compensation Claims Closed	181	202	188	200	175	175		

Budget Development and Control Program

The goal of the Budget Development and Control Program is to assist in the development of the City's budget, maintain organizational financial control over budget implementation, and provide accurate financial analyses and projections in order to support sound planning and management of fiscal resources to achieve City goals.

General Fund Expenditures:	\$348,645
General Fund Revenue:	\$0
General Fund Positions:	4
General Fund FTEs:	4.00

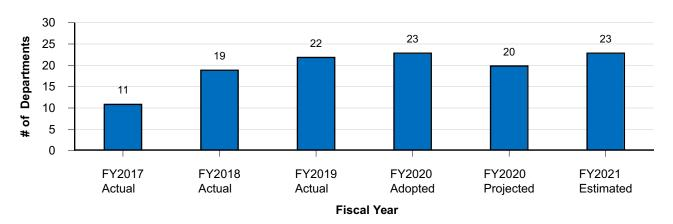
Service	Goal	Legal Mandate
Budget Development	Coordinate the budget process to support the Mayor and Court of Common Council in preparing the budget in order to ensure financial stability by balancing service demands with available resources.	✓
Financial Analysis/ Reporting	Monitor department expenditures and fund transfers, provide sound projections, maintain staffing levels and analyze financial and programmatic components of City operations in order to ensure compliance with the Adopted Budget and City financial management policies.	√
Operations Improvement	Facilitate and provide analytical and technical assistance to ensure data driven decision-making and process improvement to increase the effectiveness and efficiency of City operations.	

Key Performance Measures	FY2017 Actual	FY2018 Actual	FY2019 Actual	FY2020 Adopted	FY2020 Projected	FY2021 Estimated	
Output & Effectiveness	Output & Effectiveness						
# of operating departments managing within adopted General Fund appropriation ¹	11	19	22	23	20	23	
# of management analysis projects conducted ²	5	24	20	20	20	20	

¹ This is a Citywide indicator that the Office of Management, Budget and Grants monitors and is based on 23 departments.

² Starting in FY2018, the number of analysis projects has been updated to reflect expanded analysis activity.

Number of Operating Departments Managing within General Fund Expenditure Appropriations



Grants Administration Program

The goal of the Grants Administration Program is to lead the City's efforts to seek renewal of existing grants and secure new grants in order to provide programs and services to the community while maximizing and diversifying sources of revenue. The Grants Administration Program is also responsible for grant compliance, monitoring funding, and reporting on existing grants within the City's portfolio.

General Fund Expenditures:	\$221,024
General Fund Revenue:	\$0
General Fund Positions:	2
General Fund FTEs:	1.51

Service	Goal	Legal Mandate
Grant Identification	Identification of grant opportunities and other funds at the federal, state and local levels, as well as maximizing philanthropic and partnership support.	
Grant Writing Services	Assist individual departments in the writing of grant applications.	
Grants Coordination and Monitoring	Monitor grant expenditures to ensure that grants are in compliance with funding requirements.	✓
Reporting/Compliance	Allow the City to have better control over grantor-required reporting and compliance.	

Key Performance Measures	FY2017	FY2018	FY2019	FY2020	FY2020	FY2021		
	Actual	Actual	Actual	Adopted	Projected	Estimated		
Output & Effectiveness	Output & Effectiveness							
# of active grants Citywide	151	150	183	160	184	160		
# of new grants awarded	17	21	18	15	19	15		
\$ amount of new grants awarded	\$ 18,212,008	\$ 29,308,551	\$ 17,734,001	\$ 20,000,000	\$ 18,000,000	\$ 20,000,000		
# of grants awarded (total) ¹	52	67	51	50	52	50		
\$ amount of grants awarded (total) ¹	\$ 43,183,614	\$ 56,610,936	\$ 39,830,901	\$ 40,000,000	\$ 39,900,000	\$ 40,000,000		
# low-to-moderate-income youth served by CDBG-funded programs	1,028	2,872	2,473	2,500	2,500	2,500		
# low-to-moderate-income adults served by CDBG-funded programs	1,209	1,099	1,751	1,200	1,800	1,250		
# persons served by Emergency Solutions Grant funded programs	2,059	3,294	2,005	2,500	2,200	2,200		
# households served by Housing Opportunities with AIDS funded programs	159	121	188	155	190	180		

Starting in FY2018, Central Grants Administration added two new key performance measures, which highlight the total "# of grants awarded" and "\$ amount of grants awarded." These measures include any grant awarded and made available for use during the fiscal year in question, regardless of whether it was new or had been awarded previously.

Revenue Management and Collection Program

The goal of the Revenue Management and Collection Program is to maintain and enhance the timely collection of revenue and outstanding financial obligations from the public for the City across all General Fund sources. Those financial obligations can come in a variety of sources: taxes, license fees, fines or use of City facilities. The goals and objectives are to plan, organize and effect the collection of revenue as well as forecast future revenue for the benefit of the City's General Fund.

General Fund Expenditures:	\$245,950
General Fund Revenue:1	\$0
General Fund Positions:	3
General Fund FTEs:	3.00

Collected revenues are assigned to the City departments that provided the services for which revenue is earned, including the Police and Fire Departments.

Service	Goal	Legal Mandate
Revenue Management	Ensure collection of all non-tax related revenue in a timely fashion. Responsible for planning, organizing and forecasting all General Fund revenue.	✓
Tax Billing and Collection Processing	Collects, processes, balances, deposits, and reports all tax revenue in an efficient and accurate manner.	✓

Key Performance Measures	FY2017 Actual	FY2018 Actual	FY2019 Actual	FY2020 Adopted	FY2020 Projected	FY2021 Estimated
Output & Effectiveness						
% of Police Private Duty Job receivable exceeding 60 days	79%	82%	94%	45%	53%	55%
% of Police Private Duty Job receivable exceeding 60 days, single year	68%	63%	76%	10%	27%	35%



Department of Families, Children, Youth and Recreation

Mission Statement:

The mission of the Department of Families, Children, Youth and Recreation is to ensure the well-being and success of all Hartford families. The Department works toward that goal by aligning the efforts of partners and stakeholders to provide early childhood education, workforce development, recreation, and related programs. Getting and keeping young people on safe and productive paths is a core part of the City's mission.

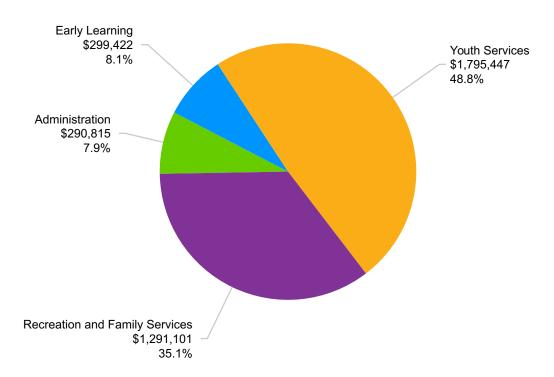
Significant Features:

The Adopted Budget for FY2021 is \$3,676,785. This reflects an increase of \$269,489 or 7.9% compared to the FY2020 Adopted Budget. The net increase is driven by \$100,000 for the Office of Early Learning, which includes one new position, and \$155,000 for after-school recreation programs.

Strategic Plan Initiatives:

- Collaborate for impact and advise system leaders and partners on key topics in child development, youth development, family engagement, and workforce development
- Act as a thought, implementation, and action partner in the development of innovative and effective strategies and approaches
- · Provide and promote high-quality services that ensure holistic learning and development of children, youth, and families
- · Collect, analyze, and share data to assess measurable impact and inform key decision-making
- Empower children, youth, and families to advise, advocate, and lead solutions for themselves, their peers, and city

Department General Fund Budget by Program General Fund Total: \$3,676,785



Department Budget Summary:

GENERAL FUND SUMMARY	FY2019	FY2020	FY2020	FY2021	FY2022
	ACTUAL	ADOPTED	REVISED	ADOPTED	FORECAST
000 Administration	222,952	229,823	229,823	290,815	292,259
001 Early Learning	137,210	175,297	175,297	299,422	300,629
002 Youth Services	1,771,277	1,838,951	1,838,951	1,795,447	1,796,659
003 Recreation and Family Services	1,211,818	1,163,225	1,163,225	1,291,101	1,302,084
General Fund Total	3,343,256	3,407,296	3,407,296	3,676,785	3,691,630

GRANT SUMMARY	FY2019	FY2020	FY2020	FY2021	FY2022
	ACTUAL	ADOPTED	REVISED	ADOPTED	FORECAST
School Readiness/ELC	9,003,245	11,000,000	10,765,714	11,000,000	11,000,000
All Other Grants	3,739,310	5,142,081	2,893,301	2,633,008	2,750,000
Grant Total	12,742,555	16,142,081	13,659,015	13,633,008	13,750,000

PROGRAM FULL-TIME POSITION	FY2020	FY2020	FY2021	FY2021
AND FTE SUMMARY	ADOPTED	ADOPTED	ADOPTED	ADOPTED
	POSITIONS	FTEs	POSITIONS	FTEs
000 Administration	2	2.00	3	3.00
001 Early Learning	2	1.62	3	3.00
002 Youth Services	4	3.63	4	3.43
003 Recreation and Family Services	3	3.00	2	2.00
General Fund Total	11	10.25	12	11.43
Grant Funds Total	33	33.75	34	34.57
Program Total	44	44.00	46	46.00

Summary tables are rounded.

DEPARTMENT PROGRAMS:

Administration Program

The goal of Administration is to provide leadership in achieving the department's mission by setting system-level policy and practice as a convener, investor, and partner to ensure that children and youth have a seamless, positive experience from birth to age 24 so that they can succeed and grow into thriving adults.

General Fund Expenditures:	\$290,815
General Fund Revenue:	\$0
General Fund Positions:	3
General Fund FTEs:	3.00

Service	Goal	Legal Mandate
All In!	Get more Hartford students through college and into the workforce by 2025 by strengthening the talent pipeline from high school through to degree completion, lighting pathways for Hartford high school graduates, and improving quality and outcomes of postsecondary programs.	
Codify systems building and sustain impact	Develop leadership and collaboration of community residents and partners through engagement and training.	
Hartford Partnership for Student Success	Ensure equity in K-12 education for students in Hartford by investing in school-day services, after-school, and summer-school programs and facilitating positive youth and family engagement in schools and neighborhoods to enhance academic success and preparation for career and citizenship.	
Life Course Framework	Build capacity to better understand and impact key benchmarks of child and youth development from prenatal to young adulthood emphasizing critical points in life that can determine if children and youth stay on a path to success and grow into thriving adults.	
Multi-Generational Strategies	Create opportunities for, and address needs of, both children and the adults in their lives together by using whole-family approaches and intentionally working with the parent and child together so that the child is ready for school success and the parent is ready to succeed in a career pathway that leads to family-sustaining wages.	
Parker Memorial Community Center Initiative	Provide a range of services through a family-centered approach at Parker Memorial Community that will make the North Hartford Promise Zone a place where all families have the ability and opportunity to reach their full economic, educational, and social potential that can be scaled to other neighborhoods in the City.	
Youth Violence Prevention and Rapid Response	Develop an immediate and coordinated response that addresses the unmet needs that a young person may have when they are involved in violence and reduce repeat offenses/retaliation.	

Early Learning

The goal of the Office for Early Learning is to provide day-to-day administrative leadership and lead Hartford's early child learning and development initiative. The capacity of the Citywide system to provide high-quality early childhood experiences and family support services for young children and their families is consistently at the forefront of the Office.

General Fund Expenditures:	\$299,422
General Fund Revenue:	\$0
General Fund Positions:	3
General Fund FTEs:	3.00

Service	Goal	Legal Mandate
Citywide Literacy Campaign	Convene educators, parents, providers, funders, and other stakeholder to improve literacy that accelerates and advances Citywide initiatives and magnifies their impact.	
Early Childhood Education Workforce	Contribute to the transformation of the early childhood workforce at the local level and strengthen support for the early childhood workforce in the City.	
Early Childhood Data and Accountability	Provide a tool for early childhood educators to enhance teaching practices, increase family engagement in their child's learning, improve the overall quality of programs, guide professional development priorities, and ensure wise fiscal allocations.	
Early Childhood Provider Network	Convene center-based early childhood providers to promote collaboration among programs, convey State directives and procedures related to early childhood policy, strengthen research-based instructional practices, and uniformly measure progress in order to focus collective efforts on identified priorities that facilitate school readiness outcomes.	√
Early Childhood Quality Enhancement	Convene instructional leaders and institute sessions, peer learning groups, onsite coaching supports, and administrator forums to promote the knowledge and skills of early childhood professionals and parents to ensure high-quality early learning experiences for infants, toddlers and preschool children.	√
Early Learning Centers	Provide high-quality, licensed, and accredited School Readiness and Child Day Care programs to more than 100 infants, toddlers and preschool children and their families at three (3) sites across the City.	✓
Family Child Care Provider Network	Provide professional development opportunities to strengthen the knowledge and practices of family child care providers, support their efforts to become accredited by the National Association for the Education of Young Children (NAEYC), and secure Child and Adult Care Food Program (CACFP) reimbursements.	
Pre-K to Grade 3 Educational Alignment Initiative	Build strong connections between and among Hartford families, community representatives, early care providers and elementary education administrators and teachers to establish an instructional bridge between the CT Early Learning Standards and the Common Core Standards for preschool providers and HPS/CREC K-3 teachers/administrators.	✓
School Readiness	Oversee Hartford's School Readiness program, which includes monitoring funded agencies for compliance, quality, and results to ensure the readiness of Hartford's children for kindergarten.	√

Key Performance Measures	FY2017	FY2018	FY2019	FY2020	FY2020	FY2021
	Actual	Actual	Actual	Adopted	Projected	Estimated
Output & Effectiveness		'				
# of 3- & 4-year-olds residing in Hartford	3,700	3,500	3,500	3,600	3,500	3,500
# of Child Day Care slots for Infant/ Toddlers and preschoolers	173	173	173	221	173	173
# of school readiness slots for 3- & 4-year-olds	1,465	1,415	1,365	1,415	1,365	1,365
% of Preschool Children Entering Kindergarten with Age Appropriate Language & Literacy Skills ¹	N/A	83%	86%	88%	70%	80%
% of Preschool Children Entering Kindergarten with Age Appropriate Math Skills ¹	N/A	88%	88%	89%	70%	80%
% of Preschool Children Entering Kindergarten with Age Appropriate Personal Social/Habits of the Mind Skills ¹	N/A	81%	86%	88%	70%	80%
# of Classrooms at the Insufficient Level of Utilizing Research-Based Teaching Practices	13	18	21	10	15	10
# of Classrooms at the Sufficient Level of Utilizing Research-Based Teaching Practices	48	34	33	39	35	30
# of Classrooms at the Strong Level of Utilizing Research-Based Teaching Practices	29	21	26	27	30	40
# of sites with classrooms reporting unsubstantiated child assessment data	7	9	N/A	2	5	5
# of sites with classrooms reporting substantiated child assessment data	32	28	N/A	35	35	35

¹ Transitioned to new State assessment in FY2020.

Youth Services

The Office of Youth Services includes the Youth Service Bureau for the City of Hartford and its multi-pronged capacity-building initiatives. Mandated by Connecticut General Statue section 10-19m, a Youth Service Bureau (YSB) is an agency operated directly by one or more municipalities that is designed for planning, evaluation, coordination, and implementation of a network of resources and opportunities for children, youth, and their families. In addition, YSBs are responsible for the provision of services and programs for all youth to develop positively and to function as responsible members of their communities.

General Fund Expenditures:	\$1,795,447
General Fund Revenue:	\$0
General Fund Positions:	4
General Fund FTEs:	3.43

Service	Goal	Legal Mandate
Hartford Data Collaborative	Coordinate efforts and resources from multiple cross-sector collaborative to holistically and comprehensively track youth where they are, what their needs are, what services are being provided, and what their progress is over time.	
Hartford Generation Works	Increase the number of young adults completing demand-driven positive youth development and placed in employment or post-secondary education by combining relationships with businesses, factoring in their needs in the local economy, with youth development strategies to prepare young people for work by strengthening a Citywide network of workforce development organizations that serve young job seekers and have strong connections with businesses.	
Hartford Working Cities	Align and coordinate neighborhood-based employment services in three contiguous South Hartford neighborhoods using sector-based and positive youth development strategies so that young adults have improved access to good jobs, employers in key sectors have access to a qualified local labor pool, neighborhood households are more financially secure, and neighborhoods are more stable.	
Hartford Opportunity Youth Collaborative	Address the needs of disengaged and disconnected youth such that they obtain their high school diploma, continue their education, and find sustainable employment.	
Hartford Student Internship Plan	Establish a collaborative system employing rigorous standards and meaningful internship experiences, a proven approach to strengthening Hartford's future workforce in its formative stages.	
Partnerships Advancing Youth Together in Hartford (PATH/P3)	Test a new, innovative strategy that reconnects justice-involved and at-risk youth to success that may prove sustainable at the youth, program, provider and system levels and can be scaled up and across Citywide.	
Hartford Racial & Ethnic Disparities (RED, formerly Disproportionate Minority Contact)	Move the City toward more equal treatment for all our youth and keep more kids out of the juvenile and adult justice systems consistent with our community values.	✓
Truancy	Decrease the number of habitually truant youth and provide support services to youth and family as needed to ensure educational success.	✓
Youth Ambassador	Provide holistic support for high-risk youth from a caring adult 24/7 within their home neighborhood.	
Youth Justice	Strengthen risk-reduction approaches, helping youth avoid domestic and community violence and involvement in the juvenile justice system. Advocate for system reform.	✓
Youth Leadership	Empower youth with leadership training that addresses youth challenges and provides opportunities to transform economic liabilities to economic opportunities.	
Youth Service Corps	Partner with community stakeholders to provide Hartford's young people, including atrisk youth, with part-time, yearlong employment doing valuable community service projects.	
Summer Youth Employment and Learning Program	Provide high-quality career competency development and work experience opportunities by exposing youth to career pathways opportunities through paid work experience, contributing to a local talent pipeline responsive to employers' needs.	

Key Performance Measures	FY2017	FY2018	FY2019	FY2020	FY2020	FY2021
	Actual	Actual	Actual	Adopted	Projected	Estimated
Early Prevention: # of youth enrolled	N/A	32	25	25	25	25
Early Prevention: % of participants demonstrating reduced engagement in risky behaviors	N/A	1	80%	90%	90%	90%
Intervention: # of youth enrolled	143	146	113	100	100	100
Intervention: % of participants demonstrating reduced engagement in violent crime	72%	89%	98%	90%	90%	90%
Re-Entry: # of youth enrolled	N/A	56	100	100	100	100
Re-Entry: % of participants demonstrating reduced engagement in violent crime and risky behaviors	N/A	94%	92%	90%	90%	90%
Truancy: # of youth enrolled	N/A	N/A	38	25	50	75
Truancy: % of participants no longer habitually truant ¹	N/A	N/A	N/A	N/A	40%	40%
Juvenile Review Board: # of youth referred	232	221	236	175	200	200
Juvenile Review Board: % of referred youth enrolled in case management	76%	72%	87%	85%	85%	80%
Juvenile Review Board: % of referred youth fulfilling contract	91%	80%	90%	90%	90%	90%
Summer Youth Employment & Learning Program (SYELP): # of Hartford youth enrolled	633	888	888	850	1,027	850
SYELP: % of youth participants demonstrating gains in workforce competencies	73%	82%	82%	90%	84%	80%
Youth Service Corps: # of youth enrolled	298	267	201	250	250	250
Youth Service Corps: % of participants transitioned to Post-Secondary Education	42%	27%	76%	25%	25%	25%
Youth Service Corps: % of participants transitioned to Employment	32%	36%	59%	40%	40%	40%
Youth Service Corps: % of in-school participants transitioned to Next Grade level	80%	58%	77%	50%	50%	50%

Note: % of youth no longer habitually truant will be determined by the number of truant youth who reengage back in school the following school year. The Actual Numbers for FY 2019 truant youth reengagement are still being verified by HPS and CREC. (Pertains to FY2020-FY2021)

Office of Recreation and Family Services

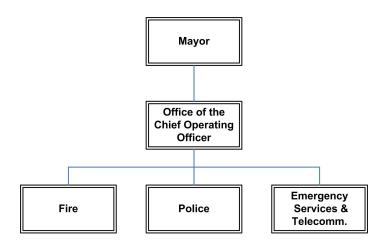
The Office of Recreation and Family Services provides opportunities for "playful learning and growing" to the Hartford community. The office offers hands-on learning opportunities that promote physical activity and health and provides reliable, consistent support when youth ask for help at the City's community and school centers.

General Fund Expenditures:	\$1,291,101
General Fund Revenue:	\$3,000
General Fund Positions:	2
General Fund FTEs:	2.00

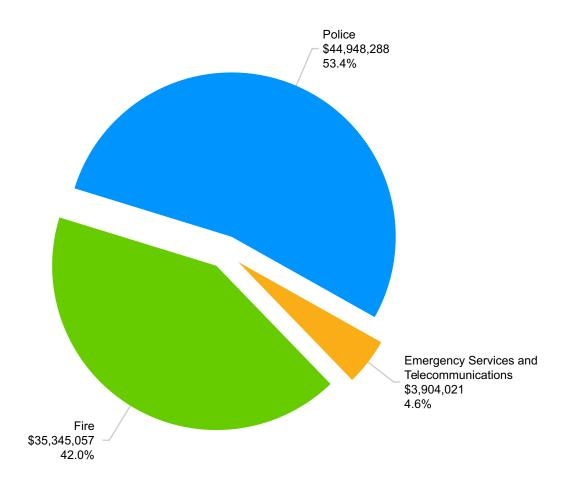
Service	Goal	Legal Mandate
Encourage healthy and active lifestyles	Deliver several core programs and services including active adult and senior lifestyles, adult and youth sports, arts and culture, community, health and wellness, kids and family, science and nature, and volunteering.	
Foster environmental appreciation and enjoyment through programming	Offer a comprehensive environmental education and engagement strategy that covers the full range of programs, facilities, and Parks to provide connections to nature and environmental education for people of color, immigrants, refugees, and other underserved populations.	
Promote equity through creative opportunities and partnerships	Partner with several organizations to provide advanced programs in adaptive and inclusive recreational programs for those with disabilities, arts and culture, youth enrichment and learning, and community giving.	
Build capacity and the City's future talent pipeline	Provide training, exposure, exploration, and work-based learning experiences to the next generation of recreational staff through school and provider partnerships, community service projects, internships, and volunteering.	
Produce comprehensive summer recreation programming	Offer a structured opportunity for children and youth to grow, mitigating summer learning loss, helping to eliminate hunger and food insecurity, and allowing them to become independent and self-confident while socializing, making new friends, learning new skills, and serving the community.	
Offer meals to children and families in need	Feed meals to children (18 years old and under) and, when available, their parents to help eliminate hunger, food insecurity, and malnutrition of families in the City.	

Key Performance Measures	FY2017	FY2018	FY2019	FY2020	FY2020	FY2021		
	Actual	Actual	Actual	Adopted	Projected	Estimated		
Output & Effectiveness								
# of visits to Recreation programs	132,827	167,236	192,360	197,724	206,236	237,218		
# of Recreation programs	15	20	28	30	35	45		
# of individual participants	21,745	24,361	37,635	38,415	31,506	46,097		
# of parent volunteers	102	206	188	266	197	218		
% user satisfaction with Recreation services programming	90%	94%	95%	96%	95%	96%		

Public Safety



Department Expenditures as a Percentage of Public Safety Total of \$84,197,366





Fire

Mission Statement:

The Hartford Fire Department is a highly trained, diverse, internationally accredited and ISO Class 1 agency dedicated to preventing and minimizing the loss of life and property across the City of Hartford.

The Department accomplishes this through professional, high-quality, efficient responses to a variety of situations including fires, medical emergencies, rescues, and hazardous material spills, as well as through fire prevention efforts and public education.

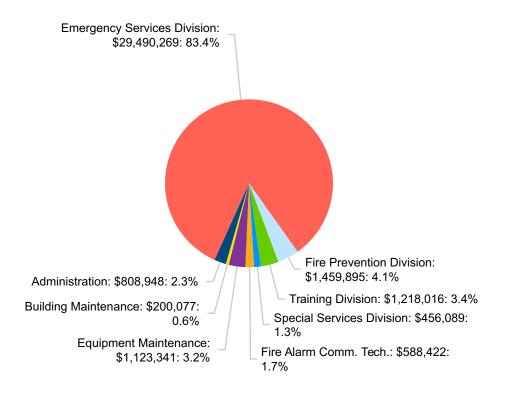
Significant Features:

The Adopted Budget for FY2021 is \$35,345,057, which reflects an increase of \$1,059,828 or 3.1% compared to the FY2020 Adopted Budget. The primary reason for the higher FY2021 Adopted Budget is the Staffing for Adequate Fire and Emergency Response (SAFER) Grant funding roughly 24% of the FY2021 salary expense of 70 recently hired Firefighters compared to the 62% of salary expense that was funded in FY2020. The lower SAFER Grant funding for FY2021 represents \$1,472,000 of additional expense in FY2021. Budgeted department overtime was raised by \$200,000, and additional increases resulted from contractual increases for Hartford Fire Fighters Association, Local 760 personnel. These increases were partially offset by eliminating two Fire Prevention Lieutenant positions and one Training Captain position, which combined for a reduction of approximately \$295,000. The General Fund budget for protective clothing and safety equipment was reduced by \$250,000 because grant funding is available to cover these costs, and the budget for staff training services was reduced by \$100,000 to more closely match average annual expenses during the past two fiscal years. The FY2021 Adopted Budget contains 361 sworn positions and 4 civilian positions.

Strategic Plan Initiatives:

- Update policies and procedures to maximize department personnel and other resources
- Improve training of members to reinforce the HFD Mission Statement and enhance service
- Use data and the Firestat review process to improve department performance
- · Maintain international accreditation and ISO rating

Department General Fund Budget by Program General Fund Total: \$35,345,057



Department Budget Summary:

GENERAL FUND SUMMARY	FY2019 ACTUAL	FY2020 ADOPTED	FY2020 REVISED	FY2021 ADOPTED	FY2022 FORECAST
000 Administration	664,832	806,039	802,539	808,948	820,801
001 Emergency Services Division	26,032,759	28,006,921	28,006,921	29,490,269	30,942,112
002 Fire Prevention Division	1,878,770	1,648,639	1,648,639	1,459,895	1,482,686
004 Training Division	1,011,152	1,424,340	1,264,351	1,218,016	1,234,333
005 Special Services Division	405,356	453,265	453,265	456,089	462,355
006 Fire Alarm Comm. Tech.	682,496	581,614	601,614	588,422	597,122
007 Equipment Maintenance	1,212,181	1,164,334	1,239,823	1,123,341	1,137,767
008 Building Maintenance	219,807	200,077	268,077	200,077	201,077
General Fund Total	32,107,353	34,285,229	34,285,229	35,345,057	36,878,252

GRANT SUMMARY	FY2019	FY2020	FY2020	FY2021	FY2022
	ACTUAL	ADOPTED	REVISED	ADOPTED	FORECAST
SAFER Hiring	4,497,329	3,814,601	3,053,155	1,194,943	3,500,000
All Other Grants	192,999	62,509	62,003	62,509	62,600
Grant Total	4,690,328	3,877,110	3,115,158	1,257,452	3,562,600

PROGRAM FULL-TIME POSITION	FY2020	FY2020	FY2021	FY2021
AND FTE SUMMARY	ADOPTED	ADOPTED	ADOPTED	ADOPTED
	POSITIONS	FTEs	POSITIONS	FTEs
000 Administration	7	6.55	7	6.55
001 Emergency Services Division	320	276.60	320	303.20
002 Fire Prevention Division	16	16.00	14	14.00
004 Training Division	9	9.00	8	8.00
005 Special Services Division	3	3.00	3	3.00
006 Fire Alarm Comm. Tech.	5	5.00	5	5.00
007 Equipment Maintenance	8	8.00	8	8.00
General Fund Total	368	324.15	365	347.75
Grant Funds Total	0	43.85	0	17.25
Program Total	368	368.00	365	365.00

¹ Summary tables are rounded.

DEPARTMENT PROGRAMS:

Administration Program

The goal of the Administration Program is to provide leadership and oversight for all Fire Department functions, services and assets to ensure the department's ability and readiness to effectively and efficiently manage personnel, resources and finances. Each division within the department is held accountable to manage their fiscal and human resources. Personnel development is key to the department's future and is part of the overall administration program.

General Fund Expenditures:	\$808,948
General Fund Revenue:	\$0
General Fund Positions:	7
General Fund FTEs:	6.55

Program Services:

Service	Goal	Legal Mandate
Administration	Provide leadership and oversight for all Fire Department functions and services to ensure the department's ability to effectively and efficiently manage personnel, resources and finances.	✓
Emergency Management	Ensure the City's readiness to respond to disasters and emergency situations through a variety of regional and local planning and preparedness initiatives.	✓
Strategic Planning Unit	Provide short-term direction, build a shared vision, set goals and objectives, and optimize the use of resources.	✓

Emergency Services Division

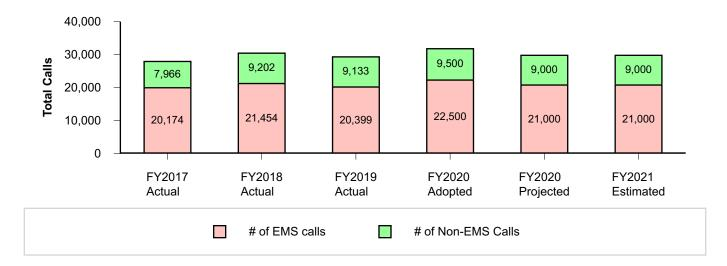
The goal of the Emergency Services Division is to provide the residents, business community, and visitors to the City of Hartford and its region with the highest-quality readiness and response to fire, emergency medical, hazardous materials, technical rescue, and terrorism incidents in order to effectively and efficiently protect lives and property through mandated initiatives such as the certified heavy rescue unit and regional hazmat team.

General Fund Expenditures:	\$29,490,269
General Fund Revenue:	\$0
General Fund Positions:	320
General Fund FTEs:	303.20

Service	Goal	Legal Mandate
Fire & Emergency Services	Respond to and provide fire protection and emergency services to the public in order to protect life and property.	✓
Emergency Medical Services	Respond to and provide emergency medical services to the public in order to minimize injury and increase survivability.	✓

Key Performance Measures	FY2017	FY2018	FY2019	FY2020	FY2020	FY2021
	Actual	Actual	Actual	Adopted	Projected	Estimated
Output & Effectiveness						
# of incidents (calls) responded to	28,140	30,656	29,532	32,000	30,000	30,000
# of EMS calls responded to	20,174	21,454	20,399	22,500	21,000	21,000
% of EMS calls compared to all calls	71%	70%	69%	70%	70%	70%
% of alarms responded to within four minutes	82%	89%	99%	91%	98%	98%
% of EMS calls responded to within four minutes	72%	81%	80%	83%	78%	85%
% of fires contained to room of origin	60%	48%	45%	80%	51%	70%
# of fire deaths per 10,000 residents (Hartford has 124,500 residents)	0.00	0.00	0.00	0.00	0.00	0.00

Number of Emergency Medical Services Calls as Share of Total Calls



Fire Prevention Division

The goal of the Fire Prevention Division is to provide Life Safety and Fire Prevention code compliance through inspections, plan reviews and conducting investigations Citywide.

General Fund Expenditures:	\$1,459,895
General Fund Revenue:	\$408,497
General Fund Positions:	14
General Fund FTEs:	14.00

Service	Goal	Legal Mandate
Inspectional Services	Ensure code compliance with the State Fire Safety Code and all applicable sections of Chapter 541 of the Connecticut General Statutes and relevant City ordinances in order to minimize the number of fire incidents and fire-related injuries.	~
Investigations	Provide investigative services for all fires resulting in property damage and injuries in order to minimize the number of fire incidents and fire-related injuries.	✓

Key Performance Measures	FY2017	FY2018	FY2019	FY2020	FY2020	FY2021
	Actual	Actual	Actual	Adopted	Projected	Estimated
Output & Effectiveness						
# of mandated fire prevention inspections conducted	4,126	5,664	4,519	8,000	4,770	8,000
% of mandated fire prevention inspections conducted	34%	47%	37%	66%	39%	66%
# of structural fires	132	137	108	135	126	120
% of Fire Explorers in the previous five years who have become Hartford firefighters	0%	83%	0%	50%	100%	0%

Training Division

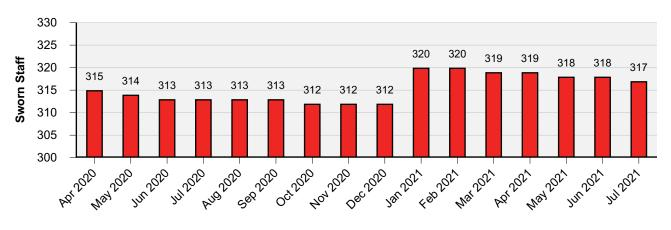
The goal of the Training Program is to train, educate, instruct and certify Hartford Firefighters in order to protect the lives and property of Hartford's communities, residents and visitors.

General Fund Expenditures:	\$1,218,016
General Fund Revenue:	\$0
General Fund Positions:	8
General Fund FTEs:	8.00

Program Services:

Service	Goal	Legal Mandate
Fire and Emergency Services Training	Provide internal fire training to Hartford firefighters in order to maintain certifications, meet OSHA mandates and maintain the Insurance Service Office (ISO) Class 1 rating for an effective firefighting and response force.	✓
Emergency Medical Services Training	Provide medical response technician training to Hartford firefighters in order to maintain a First Responder status.	✓

Projected General and Grant Fund Emergency Services Sworn Staff Between April 1, 2020 and July 1, 2021



Beginning of Month

Amounts include all active sworn, including employees on medical leave, workers' compensation, or run out.

Special Services Division

The goal of the Special Services Division is to promote fire- and life-safety risk reduction strategies through community engagement and fire prevention education services Citywide.

General Fund Expenditures:	\$456,089
General Fund Revenue:	\$0
General Fund Positions:	3
General Fund FTEs:	3.00

Service	Goal	Legal Mandate
Community Relations	Provide interpretative services to refer families and individuals at fire incidents and provide education awareness training in order to increase fire safety awareness.	✓
Public Education	Provide public education to the citizens of Hartford to prevent avoidable incidents from occurring and minimize all forecasted as well as unknown risks.	✓
Fire Explorers	Provide an environment where young men and women, 14- to 20-years old, can experiment with a variety of programs that offer hands-on career activities that promote the growth and development of adolescent youth.	
Fire Cadets	Prepare young women and men for a career in the Hartford Fire Department from entry level through recruit training and on to a career firefighter.	

Fire Alarm Communications Technology Division

The goal of the Fire Alarm Communications Technology Program is to upgrade and maintain the Computer Aided Dispatch System at the Public Safety Dispatch Center and each firehouse and maintain uninterrupted emergency communication between Fire Dispatch and the Firehouse Alert System in order to protect properties and lives. Maintain all of the traffic lights and maintain communication with intersections within the City of Hartford in order to protect properties and lives.

General Fund Expenditures:	\$588,422
General Fund Revenue:	\$0
General Fund Positions:	5
General Fund FTEs:	5.00

Program Services:

Service	Goal	Legal Mandate
Alarm Maintenance	Upgrade and maintain the Computer Aided Dispatch System at the Public Safety Dispatch Center and each firehouse and maintain uninterrupted emergency communication between Fire Dispatch and the Firehouse Alert System in order to protect properties and lives. Continue conversion from hard-wired municipal fire alarm system to a radio master box system.	✓
Signal Maintenance	Maintain all of the traffic lights and maintain communication with intersections within the City in order to protect lives and properties. Continue the LED traffic bulb replacement program to reduce energy consumption. Implement a fiber-optic backbone network to connect all traffic control cabinets for operation and modification of traffic plans and add bandwidth to allow video and traffic monitoring.	√
Information Technology	Maintain and upgrade information technology in order to facilitate departmental functionality, efficiency, and effectiveness.	

Equipment Maintenance Division

The goal of the Equipment Maintenance Division is to schedule and perform preventative and emergency maintenance to all fire apparatus and other equipment, and perform mandated testing in order to provide safe and reliable equipment and to maintain readiness.

General Fund Expenditures:	\$1,123,341
General Fund Revenue:	\$0
General Fund Positions:	8
General Fund FTEs:	8.00

Program Services:

Service	Goal	Legal Mandate
Equipment Maintenance	Schedule and perform preventative and emergency maintenance to all fire apparatus and other equipment, and perform mandated tests in order to maintain safe and reliable equipment.	✓

Building Maintenance Program

The goal of the building maintenance program is to maintain all Fire Department properties for the protection of life and property from all emergencies and natural disasters. The maintenance program is designed to prevent facility issues from occurring, provide ongoing monthly maintenance of building generators and elevators, and address many additional building maintenance issues.

General Fund Expenditures:	\$200,077
General Fund Revenue:	\$0
General Fund Positions:	0
General Fund FTEs:	0.00

Service	Goal	Legal Mandate
	Maintain 12 fire stations and 3 facilities on a 24-hour, 7-day per week basis for the protection of life and property from all emergencies and natural disasters.	✓

Police

Mission Statement:

The mission of the Hartford Police Department is to keep Hartford residents safe by responding to and investigating crimes, reducing crime, and by forging strong relationships between police officers of all ranks and the communities they serve. Building a police force that reflects the diversity of Hartford is part of the Department's commitment to build relationships with those it serves. The Department strives to fulfill its obligations while maintaining the highest professional and ethical standards.

Significant Features:

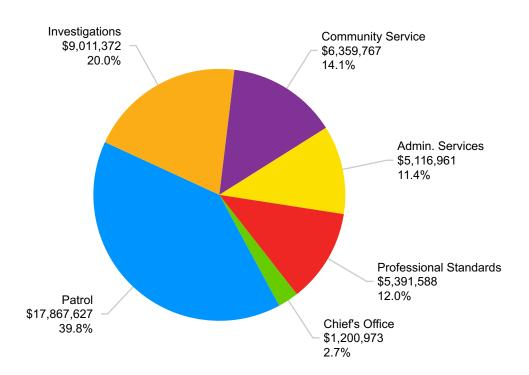
The Adopted Budget for FY2021 is \$44,948,288. This reflects a decrease of \$1,679,406 or 3.6% compared to the FY2020 Adopted Budget. This reduction is primarily due to decreases in the number of department positions, including sworn Police Officer positions and Detention Officer positions and reductions in certain non-personnel expenses, offset by the hiring of a Project Leader position and increases in technical and professional services costs. The budget has reduced funding for Detention and Vice Intelligence and Narcotics, and increased funding for community walk-beats, personnel training, and a permanent Domestic Violence Team. The City anticipates hiring 29 new police officers in FY2021 (one class in July 2020 and one class in January 2021). Page 22-8 illustrates the projected General Fund and Grant Fund estimated monthly staff levels for sworn police officers for the last three months of FY2020 and for FY2021.

Within non-personnel accounts, the FY2021 Adopted Budget for School Crossing Guard costs will continue to be covered by the Hartford Board of Education, consistent with FY2020.

Strategic Plan Initiatives:

- Stabilize Police staffing and expand efforts to recruit Hartford residents
- Build and strengthen partnerships with community members to address public safety concerns
- Use technology such as street cameras to modernize and supplement law enforcement

Department General Fund Budget by Program Category General Fund Total: \$44,948,288



Department Budget Summary:

GENERAL FUND SUMMARY	FY2019 ACTUAL	FY2020 ADOPTED	FY2020 REVISED	FY2021 ADOPTED	FY2022 FORECAST
000 Chief of Police	1,338,946	1,191,374	1,191,374	1,200,973	1,215,128
002 Planning and Accreditation	390,252	214,921	214,921	104,211	105,417
006 Internal Affairs Division	1,152,971	712,740	712,740	720,911	729,212
009 Major Crimes Division	2,636,189	2,293,660	2,293,660	3,140,632	3,176,955
010 Vice Intelligence & Narcotics	4,049,691	3,365,139	3,365,139	3,462,572	3,501,480
012 Special Investigations Division	1,555,878	1,347,705	1,347,705	1,592,927	1,611,564
013 Crime Scene Division	775,434	758,128	758,128	815,241	824,635
014 Support Services Bureau	2,348,433	4,107,373	4,104,711	3,909,921	3,964,000
017 Property Control	283,694	400,012	400,012	359,758	363,952
018 Police Academy	3,191,153	6,789,233	6,789,233	2,973,318	3,011,684
019 Backgrounds / Pistol Permits	71,090	559,481	559,481	622,284	629,034
021 Crime Analysis	530,953	585,520	585,520	515,939	522,016
022 Special Teams Overtime	178,654	125,000	125,000	170,000	171,700
023 North District	7,044,680	7,121,543	7,121,543	6,461,786	6,927,369
025 South District	6,276,697	7,106,379	7,106,379	6,260,328	6,723,527
027 Headquarters	1,856,864	1,371,232	1,371,232	1,434,687	1,451,387
028 Auxiliary Services	184,601	252,676	252,676	183,153	185,274
029 Teleserve	1,122,500	966,537	966,537	1,186,887	1,200,674
030 Detention	1,758,130	2,568,951	2,568,951	1,858,637	1,879,714
031 Court Support	156,052	202,701	202,701	148,190	149,806
032 Traffic Division	1,014,177	945,327	945,327	1,496,932	1,514,406
033 Special Events	531,921	98,667	98,667	208,066	210,510
034 Animal Control	324,637	333,300	333,300	335,099	338,515
035 K-9	357,659	312,421	315,083	465,302	470,891
036 Civil Litigation and FOI	19,772	166,398	166,398	184,078	186,229
037 Snow Removal Operations	37,790	25,000	25,000	30,000	30,300
039 Career Development	22,087	716,550	716,550	786,786	796,004
044 Special Events - DoNo	220,401	300,000	300,000	303,000	303,030
045 Northwest	100,451	388,588	388,588	821,997	831,514
046 Northeast	146,276	297,885	297,885	973,178	984,161
047 Southwest	234,645	540,634	540,634	1,171,351	1,184,661
048 Southeast	98,631	462,619	462,619	1,016,752	1,028,462
049 Special Events - Dillon	0	0	0	33,392	33,392
General Fund Total	40,011,308	46,627,694	46,627,694	44,948,288	46,256,601

GRANT SUMMARY	FY2019	FY2020	FY2020	FY2021	FY2022
	ACTUAL	ADOPTED	REVISED	ADOPTED	FORECAST
COPS Hiring	2,727,393	2,594,279	2,428,773	979,111	797,117
All Other Grants	2,130,872	1,276,005	1,146,633	1,605,870	1,850,000
Grant Total	4,858,265	3,870,284	3,575,406	2,584,981	2,647,117

Summary tables are rounded.

PROGRAM FULL-TIME POSITION	FY2020	FY2020	FY2021	FY2021
AND FTE SUMMARY	ADOPTED	ADOPTED	ADOPTED	ADOPTED
000 Chief of Police	POSITIONS 11	FTEs 11.00	POSITIONS 11	FTEs 11.00
002 Planning and Accreditation	2	2.00	1	1.00
006 Internal Affairs Division	7	7.00	7	7.00
009 Major Crimes Division	25	25.00	33	33.00
010 Vice Intelligence & Narcotics	30	30.00	31	31.00
012 Special Investigations Division	15	15.00	18	18.00
013 Crime Scene Division	8	8.00	8	8.00
014 Support Services Bureau	20	20.00	20	20.00
017 Property Control	6	6.00	5	5.00
018 Police Academy	110	110.84	39	39.00
019 Backgrounds / Pistol Permits	6	6.00	6	6.00
021 Crime Analysis	8	8.00	7	7.00
023 North District	81	85.20	90	91.02
025 South District	81	84.36	89	90.47
027 Headquarters	13	13.00	13	13.00
028 Auxiliary Services	3	3.00	2	2.00
029 Teleserve	12	12.00	14	14.00
030 Detention	35	35.00	22	22.17
031 Court Support	2	2.00	1	1.00
032 Traffic Division	12	12.00	19	19.00
033 Special Events	1	1.00	2	2.00
034 Animal Control	3	3.00	3	3.00
035 K-9	4	4.00	6	6.00
036 Civil Litigation and FOI	2	2.00	2	2.00
039 Career Development	18	18.00	15	15.00
045 Northwest	5	5.00	9	9.00
046 Northeast	4	4.00	10	10.00
047 Southwest	7	7.00	12	12.00
048 Southeast	6	6.00	12	12.00
General Fund Total	537	545.40	507	509.66
Grant Funds Total	40	31.60	15	12.34
Program Total	577	577.00	522	522.00

DEPARTMENT PROGRAMS:

Chief of Police Program

The goal of the Chief of Police Program is to provide leadership, management expertise, and direction to support all police programs and activities in order to achieve their goals.

General Fund Expenditures:	\$1,200,973
General Fund Revenue:	\$0
General Fund Positions:	11
General Fund FTEs:	11.00

Program Services:

Service	Goal	Legal Mandate
Administration	Provide leadership, management expertise, and direction to support all police programs and activities in order to achieve their goals.	✓
Chief of Staff	Effectively administer the internal and external activities involving the department for the Chief of Police.	
Department Advocate	Review incidents of police misconduct and recommend to the Chief of Police appropriate levels of discipline.	✓
Employee Assistance Program	Provide Police Department employees with confidential access to support programs.	✓
Public Information Officer	Assist the Chief of Police in clearly communicating with the public, and to be responsive to all media requests and inquiries.	

Planning and Accreditation Program

The goal of the Planning and Accreditation Division is to guide the department toward State and CALEA (Commission on Accreditation for Law Enforcement Agencies, Inc.) Accreditation, maintain current and lawful policies and procedures, and focus divisional actions and endeavors toward common department goals.

General Fund Expenditures:	\$104,211
General Fund Revenue:	\$0
General Fund Positions:	1
General Fund FTEs:	1.00

Program Services:

Service	Goal	Legal Mandate
Accreditation	Enhance the way the Police Department sets its goals and objectives through standardized policies and procedures that are based on proven best practices.	✓
Planning	Organize and focus all divisional efforts within the Police Department to consistent and common outcomes.	

Internal Affairs Division

The goal of the Internal Affairs Division is to conduct timely and effective investigations into complaints or allegations of misconduct by department personnel, and conduct inspections of operations for compliance with policies and procedures.

General Fund Expenditures:	\$720,911
General Fund Revenue:	\$0
General Fund Positions:	7
General Fund FTEs:	7.00

Service	Goal	Legal Mandate
Internal Investigations	Conduct timely and effective investigations into complaints or allegations of misconduct by department personnel.	✓
Inspections	Review the operations of the department to ensure compliance with policies and procedures.	

Major Crimes Division

The goal of the Major Crimes Division is to investigate criminal activities, arrest criminals, obtain evidence for criminal cases, return fugitive felons from other jurisdictions, testify in court cases, and recover lost or stolen property. Its primary investigative efforts include homicides, robberies, serious assaults, domestic violence, fraud, and pawn shop compliance. This Division also has the goal of investigating cold case homicides, with a focus of developing enough information to close the case and bring the perpetrators to justice.

General Fund Expenditures:	\$3,140,632
General Fund Revenue:	\$0
General Fund Positions:	33
General Fund FTEs:	33.00

Program Services:

Service	Goal	Legal Mandate
Major Crimes Investigation	Investigate criminal activities, arrest criminals, obtain evidence for criminal cases, return fugitive felons from other jurisdictions, testify in court cases, and recover lost or stolen property.	✓
Cold Case Task Force	Investigate older crimes with a focus on developing enough information to close the case and bring the perpetrators to justice.	✓
Ex Parte Orders	Request Ex Parte authority to compel disclosure of telephone and internet records as required for timely information gathering and evidence preservation. The Department is required to report yearly to the Chief State's Attorney each order issued.	✓
Domestic Violence	Follow up on and investigate incidents of domestic violence to increase victim safety, prosecute offenders, and decrease repeat victimization through safety plans, protective/restraining orders, and other services. The Department is required to forward Domestic Violence forms and Lethality Assessment forms to specified agencies.	√

Vice, Intelligence and Narcotics (VIN) Division

The goal of the Vice, Intelligence and Narcotics Division is to collect information about gangs, organized crime, gun traffickers, and crime patterns in the City in cooperation with state and federal agencies. This Division also investigates and procures evidence necessary for the prosecution of those involved with drugs and guns, in addition to addressing prostitution, gambling, auto theft, and the regulation of vice-related businesses. Division goals include investigating and being proactive in limiting shootings and associated violence in the City of Hartford to make the community a safer place to live and work. This Division also works in cooperation with federal and state law enforcement agencies to apprehend wanted fugitives. Members of this Division are responsible for seeking out, implementing, and overseeing programs and technologies relating to violent crime prevention, suspect apprehension, and offender tracking.

General Fund Expenditures:	\$3,462,572
General Fund Revenue:	\$23,660
General Fund Positions:	31
General Fund FTEs:	31.00

Service	Goal	Legal Mandate
Violence Reduction Team	Work in conjunction with federal, state and other local law enforcement agencies to reduce violent crime occurring in the City to make the community a safer place to live and work. This team also includes Project Longevity and the faith-based partnerships.	✓
Fugitive Task Force	Work in cooperation with federal and state law enforcement agencies to apprehend wanted criminal offenders.	✓
Intelligence	Collect information about gangs, organized crime, gun traffickers, and crime patterns in the City, in cooperation with state and federal agencies.	✓
Vice & Narcotic Offenses	Investigate and procure evidence necessary for eliminating the activities of those who are involved with drugs and guns, as well as addressing prostitution, gambling, and the regulation of vice-related businesses.	✓
Special Operations Group	Operate the Real-Time Crime and Data Intelligence Center, oversee and direct activities related to the ShotSpotter, BriefCam, and other software systems and technology programs, and to oversee the implementation and manage the use of the Citywide camera project.	✓
Street Crimes Unit	Actively investigate illegal possession and/or use of firearms, firearms trafficking, aggravated assaults, non-fatal shootings, narcotics possession and sales, and related crimes. The SCU unit also cultivates human intelligence resources to focus policing efforts on offenders with the highest propensity for violence.	

Special Investigations Program

The goal of the Special Investigations Program is to investigate child abuse reports in conjunction with the State Department of Children and Families (DCF), investigate crimes against children, locate missing persons, investigate sexual assaults of adults, and ensure sex offender registration compliance.

General Fund Expenditures:	\$1,592,927
General Fund Revenue:	\$0
General Fund Positions:	18
General Fund FTEs:	18.00

Program Services:

Service	Goal	Legal Mandate
Juvenile Crime Investigation	Investigate child abuse reports in conjunction with the State Department of Children and Families, investigate crimes against children and locate missing persons.	✓
Sexual Assault Investigation	Investigate sexual assaults against adults as well as children.	✓
Sex Offender Registry	Ensure that all sex offenders are registered as required and maintain compliance with the requirements of such registration.	✓
Missing Persons Investigation	Initiate timely and thorough investigations of missing persons within the City. This Division is also responsible for putting out Amber and Silver Alerts regarding missing and abducted persons.	✓
Human Trafficking Investigation	Thwart the modern form of slavery in which people are recruited, harbored, and transported for exploitation. Primarily this includes sex trafficking and any form of sexual exploitation such as prostitution, pornography, or commercial sexual entertainment. Labor trafficking occurs when people work as indentured servants.	√

Crime Scene Division

The goal of the Crime Scene Division is to investigate serious traffic accidents and crime scenes, collect and analyze evidence, and provide crime scene documentation to support investigators. This Division conducts forensic, ballistic and fingerprint analysis to support criminal investigations.

General Fund Expenditures:	\$815,241
General Fund Revenue:	\$0
General Fund Positions:	8
General Fund FTEs:	8.00

Program Services:

Service	Goal	Legal Mandate
Crime Scene Investigation	Investigate serious and fatal traffic accidents, process crime scenes, collect and analyze evidence, and provide crime scene documentation to support detectives.	✓

Support Services Bureau

The goal of the Support Services Bureau is to provide various support services to customers, stakeholders and police personnel so that they may accomplish their goals.

General Fund Expenditures:	\$3,909,921
General Fund Revenue:	\$51,499
General Fund Positions:	20
General Fund FTEs:	20.00

Program Services:

Service	Goal	Legal Mandate
Personnel Unit	Coordinate with Human Resources at City Hall to hire new employees, maintain personnel files, train all employees, and administer level two grievances and unemployment and workers' compensation claims.	√
Records Unit	Collect, maintain and distribute Police activity and incident data in order to provide information to internal and external customers. It has responsibility for permitting bingo games, bazaars and raffles (P.A. 17-231).	✓
Financial Control	Develop and manage the Department's budget including expenditure control, collecting revenues, processing payroll and recommending allocation of financial resources.	✓
Grants Management	Actively seek grants and funding sources, apply for same, and to manage active ones.	✓
Quartermaster	Order, maintain, and disburse non-technology supplies and equipment to Department personnel.	✓
Information Technology	Manage the Kronos time management system, and provide overall support to the Department regarding computers and other technology.	

Property Control Program

The goal of the Property Control Program is to inventory, control and release property that has come into the possession of the department so that it is preserved and readily accessible.

General Fund Expenditures:	\$359,758
General Fund Revenue:	\$0
General Fund Positions:	5
General Fund FTEs:	5.00

Program Services:

Service	Goal	Legal Mandate
Evidence Retention	Inventory, control and release property that has come into the possession of the department so that it is preserved and readily accessible.	✓
Asset Forfeiture	Properly receive, control and process items subject to Asset Forfeiture.	✓

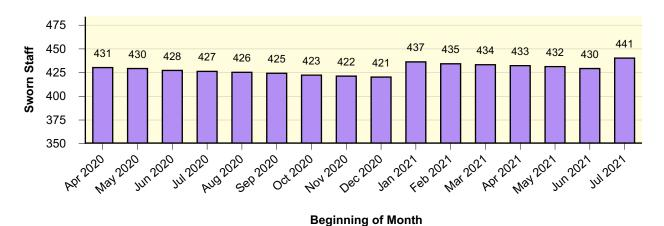
Police Academy Program

The goal of the Police Academy Program is to provide basic training for recruits, as well as continue in-service training for sworn personnel in order to keep City officers certified under required Police Officer Standards and Training Council (POSTC) standards.

General Fund Expenditures:	\$2,973,318
General Fund Revenue:	\$0
General Fund Positions:	39
General Fund FTEs:	39.00

Service	Goal	Legal Mandate
Training Division	Provide basic training for recruits, as well as continue in-service training for sworn personnel in order to meet required POSTC standards.	✓

Projected General Fund and Grant Fund Police Sworn Staff in Service Between April 1, 2020 and July 1, 2021



Includes all active sworn, including employees on medical leave, workers' compensation, or run out. It excludes new police trainees that have not yet completed the training program and assumes full budgeted classes.

Backgrounds / Pistol Permits Program

The goal of the Backgrounds/Pistol Permits Division is to conduct investigations of individuals applying to become police officers as well as City residents that are applying for pistol permits.

General Fund Expenditures:	\$622,284
General Fund Revenue:	\$0
General Fund Positions:	6
General Fund FTEs:	6.00

Program Services:

Service	Goal	Legal Mandate
Background Investigations	Investigate the character and history of individuals who apply for a position in the department.	✓
Pistol Permits	Accept and review applications for permits, check backgrounds related to the application, and issue or deny as appropriate.	✓

Crime Analysis Program

The goal of the Crime Analysis Program is to review all crime incident reports and other reports of suspected criminal activities in order to provide accurate and timely information to patrol officers, detectives and Command Staff.

General Fund Expenditures:	\$515,939
General Fund Revenue:	\$0
General Fund Positions:	7
General Fund FTEs:	7.00

Service	Goal	Legal Mandate
Report Review and Crime Mapping	Review all crime incident reports and other reports of suspected criminal activities in order to provide accurate and timely information to patrol officers, detectives and Command Staff.	✓
Reporting Mandates	Fulfill State and federal reporting mandates including Traffic Stop Data, Uniform Crime Report, and Taser Deployment. The Program is working toward National Incident-Based Reporting System (NIBRS) compliance that is federally mandated by October 2021.	✓

Special Teams Overtime Program

The goal of the Special Teams Overtime Program is to provide support resources to the Special Teams (Emergency Response Team, Bomb Squad, Marine Division, Dive Team, and Crisis Negotiation Team) in order to reduce crime and improve the quality of life in our City.

General Fund Expenditures:	\$170,000
General Fund Revenue:	\$0
General Fund Positions:	0
General Fund FTEs:	0.00

Program Services:

Service	Goal	Legal Mandate
Special Teams Overtime	Provide support resources to the Emergency Response Team (ERT), Bomb Squad, Marine Division, Dive Team, and Crisis Negotiation Team in order to reduce crime and improve the quality of life in our City.	✓
Homeland Security	Work in cooperation with local, state, and federal agencies in matters involving domestic preparedness against threats and acts of terrorism.	✓

North District Program

The goal of the North District Program is to provide and promote public safety by maintaining positive relationships with the community, responding to calls for service, and enforcing criminal and motor vehicle laws.

General Fund Expenditures:	\$6,461,786
General Fund Revenue:	\$1,375,000
General Fund Positions:	90
General Fund FTEs:	91.02

Program Services:

Service	Goal	Legal Mandate
Uniformed Resources	Provide uniformed preventive patrol, timely response to citizen calls for service and, in cooperation with community partners, engage suspects, detect crime and arrest offenders.	✓
Grant Execution and Compliance	Oversight and implementation of Byrne Criminal Justice Innovations Program Grant. Comply with reporting requirements.	✓

South District Program

The goal of the South District Program is to provide and promote public safety by maintaining positive relationships with the community, responding to calls for service, and enforcing criminal and motor vehicle laws.

General Fund Expenditures:	\$6,260,328
General Fund Revenue:	\$1,375,000
General Fund Positions:	89
General Fund FTEs:	90.47

Program Services:

Service	Goal	Legal Mandate
Uniformed Resources	Provide uniformed preventive patrol, timely response to citizen calls for service and, in cooperation with community partners, engage suspects, detect crime and arrest offenders.	✓
Grant Execution and Compliance	Oversight and implementation of Hartford Alternative to Arrest Program Grant. Comply with reporting requirements.	✓

Headquarters Program

The goal of the Headquarters Program is to effectively manage the resources assigned to Police headquarters, including facility appearance, customer service at the entrance, and detention.

General Fund Expenditures:	\$1,434,687
General Fund Revenue:	\$0
General Fund Positions:	13
General Fund FTEs:	13.00

Program Services:

Service	Goal	Legal Mandate
Headquarters Command	Effectively manage the resources assigned to Police headquarters, including facility appearance, customer service at the entrance, and detention.	✓
Fleet Services	Maintain and make available the Department's rolling stock in a safe operating manner. This Program is required to maintain DMV requirements relative to registration and transfer of same as the fleet turns over vehicles.	✓
Faith-Based Officer	Foster a strong relationship with Hartford's faith-based community by engaging with the leaders of various religious denominations to determine how the Department can better serve the community and address their concerns.	

Auxiliary Services Program

The goal of the Auxiliary Services Program is to prepare roll calls for 24/7 coverage and assign Department personnel overtime and special assignments.

General Fund Expenditures:	\$183,153
General Fund Revenue:	\$0
General Fund Positions:	2
General Fund FTEs:	2.00

Program Services:

Service	Goal	Legal Mandate
Police Scheduling	Prepare roll calls for 24/7 coverage and assign Department personnel overtime and special assignments.	✓

Teleserve Program

The goal of the Teleserve Program is to provide non-emergency reporting of minor incidents and information assistance to the public regarding policing matters.

General Fund Expenditures:	\$1,186,887
General Fund Revenue:	\$0
General Fund Positions:	14
General Fund FTEs:	14.00

Program Services:

Service	Goal	Legal Mandate
Front Desk Officer	Provide non-emergency reporting of minor incidents and information assistance to the public regarding policing matters.	✓

Detention Program

The goal of the Detention Program is to operate the City's lock up facilities and to provide temporary, safe detention for custody offenders until they are released to the State courts.

General Fund Expenditures:	\$1,858,637
General Fund Revenue:	\$0
General Fund Positions:	22
General Fund FTEs:	22.17

Service	Goal	Legal Mandate
Prisoner Processing	Operate the City's lock up facilities and to provide temporary, safe detention for custody offenders until they are released to the State courts.	✓
Overnight and Weekend accommodations	The Police Department Detention Division has taken on the role of an overnight holding facility due to a reduction in State Marshal services. Standards have been increased to meet the American Correctional Association and Accreditation requirements and conform to the Prison Rape Elimination Act (PREA).	✓

Court Support Program

The goal of the Court Support Program is to provide support services to the Office of the State's Attorney so that it may prosecute the legal interests of the Department.

General Fund Expenditures:	\$148,190
General Fund Revenue:	\$0
General Fund Positions:	1
General Fund FTEs:	1.00

Program Services:

Service	Goal	Legal Mandate
Court Liaison	Provide support services to the Office of the State's Attorney so that it may prosecute the legal interests of the Department.	✓
Warrant Officer	Provide a liaison to the State's Attorney's Office so that new arrest and failure-to-appear warrants are processed effectively.	✓

Traffic Division

The goal of the Traffic Division is to provide traffic safety, while maintaining the smooth flow of traffic and parking availability.

General Fund Expenditures:	\$1,496,932
General Fund Revenue:	\$0
General Fund Positions:	19
General Fund FTEs:	19.00

Program Services:

Service	Goal	Legal Mandate
Traffic Enforcement	Provide traffic safety, while maintaining the smooth flow of traffic and parking availability.	✓
School Crossing Guards Supervision	Assist elementary school students across busy streets safely. The Supervisor for School Crossing Guards works out of the Traffic Division.	✓
Grant Execution and Compliance	Provide oversight of, and implement, Distracted Driving, Click-It-Or-Ticket, Driving Under the Influence and Speed Enforcement grants. Comply with reporting requirements.	✓

Special Events Program

The goal of the Special Events Program is to plan, staff, assign and deploy Police resources in order to provide safe and secure events.

General Fund Expenditures:	\$208,066
General Fund Revenue:	\$0
General Fund Positions:	2
General Fund FTEs:	2.00

Service	Goal	Legal Mandate
Special Events	Plan, staff, assign and deploy Police resources in order to provide safe and secure events.	

Animal Control Program

The goal of the Animal Control Program is to provide patrol operations directed at complying with the City's animal control ordinances, while treating animals taken into custody humanely.

General Fund Expenditures:	\$335,099
General Fund Revenue:	\$7,361
General Fund Positions:	3
General Fund FTEs:	3.00

Program Services:

Service	Goal	Legal Mandate
	Provide patrol operations directed at complying with the City's animal control ordinances, while treating animals taken into custody humanely.	✓

K-9 Program

The goal of the K-9 Program is to support uniformed officers in locating suspects, missing persons and contraband.

General Fund Expenditures:	\$465,302
General Fund Revenue:	\$0
General Fund Positions:	6
General Fund FTEs:	6.00

Program Services:

Service	Goal	Legal Mandate
K-9	Support uniformed officers in locating suspects, missing persons and contraband.	✓

Civil Litigation and FOI

The goal of the Civil Litigation and FOI Unit is to assist Corporation Counsel with Civil Litigation matters involving Department personnel and to respond to document requests that fall under the Freedom of Information Act.

General Fund Expenditures:	\$184,078
General Fund Revenue:	\$0
General Fund Positions:	2
General Fund FTEs:	2.00

Program Services:

Service	Goal	Legal Mandate
J	Assist Corporation Counsel and other parties in preparing cases of civil action brought against the Department and its personnel. This unit also responds to document requests that are made under the Freedom of Information Act.	✓

Snow Removal Operations Program

The goal of the Snow Removal Operations Program is to assist the Department of Public Works' Street Services Division in its efforts to remove accumulated snow from City streets.

General Fund Expenditures:	\$30,000
General Fund Revenue:	\$0
General Fund Positions:	0
General Fund FTEs:	0.00

Service	Goal	Legal Mandate
Parking Ban Enforcement	Enforce City-sanctioned parking bans during snow storms, to include the issuance of parking tickets and the towing of motor vehicles from City streets.	✓

Career Development Program

The goal of the Career Development Program is to address attrition and retention within the Department, as well as to help the Department better reflect the demographics of the community we serve. We strive to meet these goals by achieving recruitment goals through programs such as the Recruiting Unit, the Police Cadet, Explorers, and Police Activities League (PAL) programs.

General Fund Expenditures:	\$786,786
General Fund Revenue:	\$0
General Fund Positions:	15
General Fund FTEs:	15.00

Program Services:

Service	Goal	Legal Mandate
Recruiting Unit	Provide a vast applicant pool of highly-qualified and diverse individuals seeking the position of Police Officer in the Department.	✓
Explorers Program	Recruit young City residents into the Department and teach them the importance of public service and introduce them to law enforcement.	
Cadet Program	Hire City residents that are pursuing a career in law enforcement, but who do not yet meet the qualifications to apply. As a Cadet, these residents will become gainfully employed and will have an opportunity to learn about the Department while also receiving training to prepare for the application process and the Police Academy.	
PAL Program	Improve the lives of inner-City youth through recreational activities and educational programs that offer an alternative to violence, gang membership, substance abuse, truancy, and other criminal activities.	

Special Events - DoNo Program

The goal of the Special Events - DoNo Program is to plan, staff, assign and deploy Police resources in order to provide safe and secure Hartford Stadium events.

General Fund Expenditures:	\$303,000
General Fund Revenue:	\$0
General Fund Positions:	0
General Fund FTEs:	0.00

Program Services:

Service	Goal	Legal Mandate
Special Events	Plan, staff, assign and deploy Police resources in order to provide safe and secure events.	✓

Northwest Program

The goal of the Northwest Program is to maintain positive relationships with the community by serving as a liaison between the community, faith-based organizations, community businesses, and the Hartford Police Department. As part of this goal, officers work hand-in-hand with community members to identify issues within a neighborhood and develop and implement strategies to address those issues.

General Fund Expenditures:	\$821,997
General Fund Revenue:	\$0
General Fund Positions:	9
General Fund FTEs:	9.00

Service	Goal	Legal Mandate
Northwest Program	Maintain positive relationships with the community by serving as a liaison between the community, faith-based organizations, community businesses, and the Hartford Police Department.	

Northeast Program

The goal of the Northeast Program is to maintain positive relationships with the community by serving as a liaison between the community, faith-based organizations, community businesses, and the Hartford Police Department. As part of this goal, officers work hand-in-hand with community members to identify issues within a neighborhood and develop and implement strategies to address those issues.

General Fund Expenditures:	\$973,178
General Fund Revenue:	\$0
General Fund Positions:	10
General Fund FTEs:	10.00

Program Services:

Service	Goal	Legal Mandate
Northeast Program	Maintain positive relationships with the community by serving as a liaison between the community, faith-based organizations, community businesses, and the Hartford Police Department.	

Southwest Program

The goal of the Southwest Program is to maintain positive relationships with the community by serving as a liaison between the community, faith-based organizations, community businesses, and the Hartford Police Department. As part of this goal, officers work hand-in-hand with community members to identify issues within a neighborhood and develop and implement strategies to address those issues.

General Fund Expenditures:	\$1,171,351
General Fund Revenue:	\$0
General Fund Positions:	12
General Fund FTEs:	12.00

Program Services:

Service	Goal	Legal Mandate
Southwest Program	Maintain positive relationships with the community by serving as a liaison between the community, faith-based organizations, community businesses, and the Hartford Police Department.	

Southeast Program

The goal of the Southeast Program is to maintain positive relationships with the community by serving as a liaison between the community, faith-based organizations, community businesses, and the Hartford Police Department. As part of this goal, officers work hand-in-hand with community members to identify issues within a neighborhood and develop and implement strategies to address those issues.

General Fund Expenditures:	\$1,016,752
General Fund Revenue:	\$0
General Fund Positions:	12
General Fund FTEs:	12.00

Program Services:

Service	Goal	Legal Mandate
Southeast Program	Maintain positive relationships with the community by serving as a liaison between the community, faith-based organizations, community businesses, and the Hartford Police Department.	

Special Events - Dillon Program

The goal of the Special Events - Dillon Program is to plan, staff, assign and deploy Police resources in order to provide safe and secure events at Dillon Stadium.

General Fund Expenditures:	\$33,392
General Fund Revenue:	\$0
General Fund Positions:	0
General Fund FTEs:	0.00

Service	Goal	Legal Mandate
	Plan, staff, assign and deploy Police resources in order to provide safe and secure events at Dillon Stadium.	✓

Emergency Services and Telecommunications

Mission Statement:

The core mission of the City of Hartford Department of Emergency Services & Telecommunications is to provide high-quality emergency services communications to Police, Fire, and emergency medical services personnel, and to the citizens of the City of Hartford. We will carry out this mission by receiving calls for service; dispatching the appropriate resources to such calls; tracking and coordinating information flow and resources to assist responders; initiating records for all emergency events; and enhancing effectiveness, efficiency, coordination and interoperability of emergency services providers.

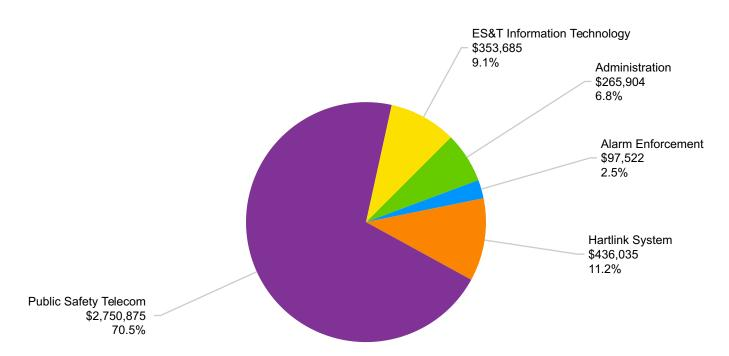
Significant Features:

The Adopted Budget for FY2021 is \$3,904,021. This reflects an increase of \$104,138 or 2.7% compared to the FY2020 Adopted Budget. The net increase is primarily due to the addition of an Administrative Clerk position and a Public Safety Supervisor position. Other personnel and non-personnel line items were kept consistent with the previous fiscal year.

Strategic Plan Initiatives:

- Procure and implement new Computer Aided Dispatch (CAD) system and Records Management System (RMS) with stateof-the-art technology to meet the needs of Public Safety Communications
- Strategically upgrade and replace the Public Safety Radio Infrastructure and end-user equipment to meet the changing needs of the department and the City of Hartford
- Computerize the call intake protocols and Quality Assurance Program to more effectively process and review the call intake process

Department General Fund Budget by Program General Fund Total: \$3,904,021



Department Budget Summary:

GENERAL FUND SUMMARY	FY2019	FY2020	FY2020	FY2021	FY2022
	ACTUAL	ADOPTED	REVISED	ADOPTED	FORECAST
000 Administration	210,285	206,778	206,778	265,904	268,214
004 Alarm Enforcement	53,992	55,883	55,883	97,522	98,502
005 Hartlink System	332,598	419,490	419,490	436,035	439,539
006 Public Safety Telecom	2,720,287	2,771,056	2,771,056	2,750,875	2,775,285
007 ES&T Information Technology	339,901	346,676	346,676	353,685	357,140
General Fund Total	3,657,064	3,799,883	3,799,883	3,904,021	3,938,681

GRANT SUMMARY	FY2019	FY2020	FY2020	FY2021	FY2022
	ACTUAL	ADOPTED	REVISED	ADOPTED	FORECAST
All Grants	608,820	5,604,355	4,266,129	1,952,059	750,000
Grant Total	608,820	5,604,355	4,266,129	1,952,059	750,000

PROGRAM FULL-TIME POSITION AND FTE SUMMARY	FY2020 ADOPTED	FY2020 ADOPTED	FY2021 ADOPTED	FY2021 ADOPTED
	POSITIONS	FTEs	POSITIONS	FTEs
000 Administration	2	2.00	3	3.00
004 Alarm Enforcement	1	1.00	2	2.00
005 Hartlink System	3	3.00	3	3.00
006 Public Safety Telecom	40	40.00	40	40.00
007 ES&T Information Technology	3	3.00	3	3.00
General Fund Total	49	49.00	51	51.00
Grant Funds Total	9	9.00	9	9.00
Program Total	58	58.00	60	60.00

Summary tables are rounded.

DEPARTMENT PROGRAMS:

Administration Program

The goal of the Administration Program is to increase the Department's ability to appropriately manage resources, personnel and finances.

General Fund Expenditures:	\$265,904
General Fund Revenue:	\$0
General Fund Positions:	3
General Fund FTEs:	3.00

Service	Goal	Legal Mandate
Administration	Remain within the approved budget and efficiently manage resources.	
Quality Assurance	Provide oversight of the call intake and dispatch processes and ensure attainment of department goals for improved customer service.	✓
Project Management	Provide oversight of ongoing infrastructure improvement projects.	

Alarm Enforcement Program

The goal of the Alarm Enforcement Program is to continually reduce Police and Fire responses to false alarms, thereby increasing the availability of appropriate Public Safety resources for true emergencies.

General Fund Expenditures:	\$97,522
General Fund Revenue:	\$185,000
General Fund Positions:	2
General Fund FTEs:	2.00

Program Services:

Service	Goal	Legal Mandate
Alarm Enforcement	The goal of the Alarm Enforcement Program is to reduce the frequency of false alarms that negatively impact Public Safety resources.	✓

Key Performance Measures	FY2017 Actual	FY2018 Actual	FY2019 Actual	FY2020 Adopted	FY2020 Projected	FY2021 Estimated
Output & Effectiveness						
# of total Police alarms received	6,229	6,653	6,423	7,500	6,300	6,300
% change in total Police alarms from previous year	-10.2%	6.8%	-3.5%	16.8%	-1.9%	0.0%
# of total Police false alarms received	5,106	5,428	5,217	6,300	5,100	5,100
% change Police false alarms from previous year	-10.5%	6.3%	-3.9%	20.8%	-2.2%	0.0%
Police false alarms as % of total Police alarms	82.0%	81.6%	81.2%	84.0%	81.0%	81.0%
# of total Fire alarms received	1,586	1,644	1,780	1,650	1,700	1,700
% change in total Fire alarms from previous year	-3.5%	3.7%	8.3%	-7.3%	-4.5%	0.0%
# of total Fire false alarms received	1,072	1,167	1,279	1,200	1,225	1,225
% change in Fire false alarms from previous year	-7.0%	8.9%	9.6%	-6.2%	-4.2%	0.0%
Fire false alarms as % of total Fire alarms	67.6%	71.0%	71.8%	72.7%	72.1%	72.1%

Hartlink System Management Program

The goal of the Hartlink System Management Program is to improve the quality and longevity of the City's radio infrastructure and to maintain high quality communication across departments and the City's public safety system.

General Fund Expenditures:	\$436,035
General Fund Revenue:	\$0
General Fund Positions:	3
General Fund FTEs:	3.00

Service	Goal	Legal Mandate
Hartlink System Management	The goal of the Hartlink System Management is to improve and efficiently manage the City's radio infrastructure.	✓
Radio Repair	The goal of the Radio Repair is to provide better servicing for the repair needs of the Hartford Police Department.	✓
Radio Installation	The goal of the Radio Installation is to provide necessary installation services for the Hartford Police Department.	✓

Public Safety Telecommunications Program

The goal of the Public Safety Telecommunications Program is to quickly, accurately and professionally answer, assess and dispatch 9-1-1, Emergency and Non-Emergency calls for service.

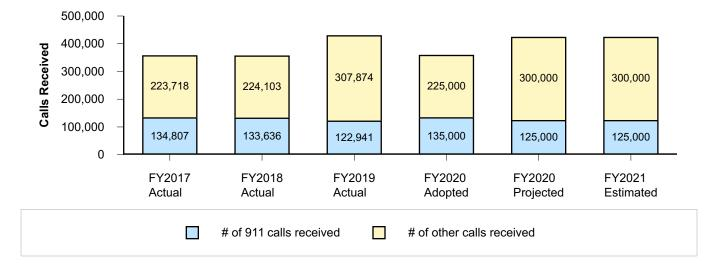
General Fund Expenditures:	\$2,750,875
General Fund Revenue:	\$3,300
General Fund Positions:	40
General Fund FTEs:	40.00

Program Services:

Service	Goal	Legal Mandate
Public Safety Communications Supervision	The goal of Public Safety Communications Supervision is to provide quality assurance, leadership and guidance in day-to-day operations of the Public Safety Communication Center.	✓
911 and Emergency Calls Processing	The goal of 911 and Emergency Call Processing is to accurately and efficiently gather the necessary information in order to provide an appropriate response to an incident with the appropriate resources.	✓
Non-Emergency Call Processing	The goal of Non-Emergency Call Processing is to respond, 24/7, to public inquiries and requests for City services in an efficient and responsive manner.	✓
9-1-1, Emergency and Non-Emergency Call Dispatch	The goal of 9-1-1, Emergency and Non-Emergency Call Dispatch is to quickly and accurately dispatch the appropriate resources to respond to incidents and maintain contact throughout emergency responses.	✓

Key Performance Measures	FY2017	FY2018	FY2019	FY2020	FY2020	FY2021
	Actual	Actual	Actual	Adopted	Projected	Estimated
Output & Effectiveness						
# of total calls received	358,525	357,739	430,815	360,000	400,000	400,000
# of 911 calls received	134,807	133,636	122,941	135,000	125,000	125,000
# of other calls received	223,718	224,103	307,874	225,000	300,000	300,000
% of calls that are 911	38.0%	37.0%	29.0%	38.0%	31.0%	31.0%
Average # of 911 calls per hour	17.3	15.4	15.2	15.4	15.4	15.4
# of Police calls dispatched	171,803	166,862	164,467	170,000	191,430	190,000
# of Fire Emergency Medical Service (EMS) calls dispatched	18,162	20,896	22,955	20,000	23,010	23,000
# of Fire Suppression calls dispatched	7,603	7,476	7,970	7,500	7,742	7,750
# of Ambulance calls dispatched	32,544	33,160	35,597	33,500	35,590	35,500

911 Calls Compared to Other Calls Received



Information Technology Program

The goal of the Information Technology Program is to maintain mission-critical systems and provide technical assistance.

General Fund Expenditures:	\$353,685
General Fund Revenue:	\$0
General Fund Positions:	3
General Fund FTEs:	3.00

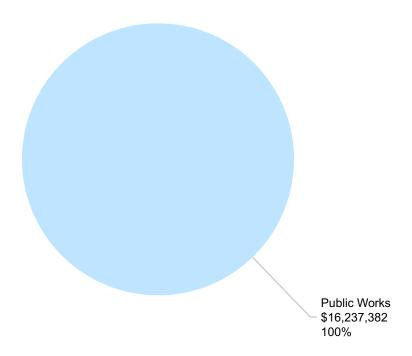
Service	Goal	Legal Mandate
Technology Support	Maintain mission-critical systems; provide technical assistance.	



Infrastructure



Department Expenditures as a Percentage of Infrastructure Total of \$16,237,382





Public Works

Mission Statement:

The mission of the Department of Public Works is to contribute to a safe and healthy environment for Hartford residents, businesses and governmental entities through infrastructure maintenance, enhancements of parks, roadways, traffic systems, municipal buildings, vehicles/equipment and flood control systems, and the collection of solid waste and recyclables in a sustainable, effective, efficient and professional manner. We strive to provide exceptional service through a cohesive and motivated staff dedicated to caring for the welfare and meeting the needs of the residents of Hartford.

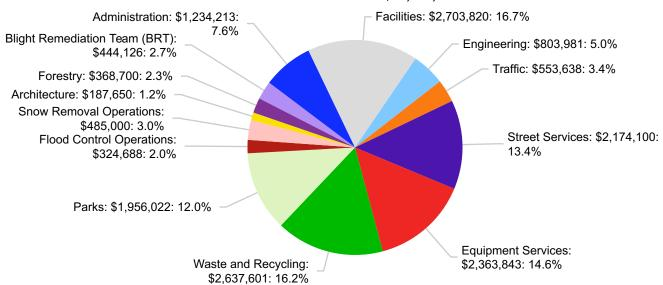
Significant Features:

The Adopted Budget for FY2021 is \$16,237,382. This reflects an increase of \$642,070 or 4.1% compared to the Adopted Budget for FY2020. The most significant feature is the addition of nine permanent staff; specifically, the addition of a Golf Manager, a Plumber, and seven Maintainers to assist with the City's goal of increasing quality of life for its residents. Other payroll increases include overtime funds to further meet the requirements of maintaining a vibrant and functional City of Hartford, specifically as Public Works has been called on to help maintain the Warming Centers as the City combats homelessness. Within non-personnel accounts, funds have been consistently allocated to cover the cost of maintaining recreational equipment and facilities in City parks and athletic fields, as well as funding for seasonal employment for City of Hartford residents to help support our spectacular parks and recreation facilities. Auxiliary funds have been allocated for the repair of the City's aging fleet and the maintenance of many of the grand and historic buildings used by the City of Hartford.

Strategic Plan Initiatives:

- · Improve quality of life through timely, efficient and effective maintenance and waste collection
- · Incorporate Complete Streets and Quality of Life initiatives into all roadways, parks, and facility projects
- Work cooperatively with other applicable City departments on efforts to reduce blight
- Manage expenditures for roadway infrastructure, public buildings and the City fleet of vehicles and equipment managed by Public Works
- Conduct self-assessment review of Public Works policies, procedures and service delivery methods; undergo peer review by other Public Works professionals to measure, benchmark and identify areas of potential performance and technology improvement

Department General Fund Budget by Program General Fund Total: \$16,237,382



Department Budget Summary:

GENERAL FUND SUMMARY	FY2019	FY2020	FY2020	FY2021	FY2022
	ACTUAL	ADOPTED	REVISED	ADOPTED	FORECAST
000 Administration	564,360	1,075,492	985,492	1,234,213	1,245,540
001 Facilities	2,138,051	2,625,802	2,816,485	2,703,820	2,723,081
002 Engineering	646,581	788,076	788,076	803,981	810,468
003 Traffic	266,523	551,925	551,925	553,638	558,257
004 Street Services	1,739,338	2,106,317	2,066,317	2,174,100	2,190,453
005 Equipment Services	2,144,003	2,222,673	2,383,753	2,363,843	2,378,963
006 Waste and Recycling	2,555,464	2,493,334	2,488,334	2,637,601	2,659,171
007 Parks	1,749,890	1,988,166	1,961,757	1,956,022	1,971,096
008 Flood Control Operations	397,466	324,182	324,182	324,688	327,252
009 Snow Removal Operations	563,455	485,000	304,420	485,000	487,425
011 Architecture	174,386	281,423	281,423	187,650	189,170
012 Forestry	0	270,980	267,706	368,700	371,462
080 Blight Remediation Team (BRT)	236,569	381,942	375,442	444,126	447,778
General Fund Total	13,176,086	15,595,312	15,595,312	16,237,382	16,360,117

GRANT SUMMARY	FY2019	FY2020	FY2020	FY2021	FY2022
	ACTUAL	ADOPTED	REVISED	ADOPTED	FORECAST
ALL Grants	3,299,278	27,907,088	8,221,648	30,134,609	26,500,000
Grant Total	3,299,278	27,907,088	8,221,648	30,134,609	26,500,000

PROGRAM FULL-TIME POSITION AND FTE SUMMARY	FY2020 ADOPTED	FY2020 ADOPTED	FY2021 ADOPTED	FY2021 ADOPTED
000 Administration	POSITIONS 8	FTEs 8.00	POSITIONS 10	FTEs 10.00
001 Facilities	32	32.00	32	32.00
002 Engineering	10	10.00	10	10.00
003 Traffic	5	5.00	5	5.00
004 Street Services	31	31.00	32	32.00
005 Equipment Services	14	14.00	14	14.00
006 Waste and Recycling	49	49.00	52	52.00
007 Parks	30	30.00	31	31.00
008 Flood Control Operations	4	4.00	4	4.00
011 Architecture	3	3.00	2	2.00
012 Forestry	4	4.00	5	5.00
080 Blight Remediation Team (BRT)	7	7.00	9	9.00
General Fund Total	197	197.00	206	206.00
Program Total	197	197.00	206	206.00

Summary tables are rounded.

DEPARTMENT PROGRAMS:

Administration Program

The goal of the Administration Program is to guide and support Division efforts to develop staff technically and professionally, initiate new service delivery ideas, formalize plans to manage and care for the City's infrastructure, and develop tools to measure the quality, efficiency and effectiveness of our work.

General Fund Expenditures:	\$1,234,213
General Fund Revenue:	\$0
General Fund Positions:	10
General Fund FTEs:	10.00

Program Services:

Service	Goal	Legal Mandate
Administration	Provide oversight to all functions of the department by providing direction to staff; setting and enforcing policies; managing human resource matters; developing and training staff; developing and controlling budget; providing fiscal management and oversight; continuing to develop comprehensive Standard Operating Procedures (SOPs) for departmental functions and services; conducting continual outreach to NRZs and other neighborhood organizations to gather residents' concerns; continuing to develop and standardize quarterly and annual workflow plans for all operating programs; and tracking performance measures to ensure that services are being provided effectively and efficiently.	

Facilities Program

The Facilities Program provides ongoing maintenance, repair and custodial services for over 84 City-owned buildings and structures, which allows City employees, Hartford residents and the general public to have access to clean and safe public buildings.

General Fund Expenditures:	\$2,703,820
General Fund Revenue:	\$0
General Fund Positions:	32
General Fund FTEs:	32.00

Service	Goal	Legal Mandate
Municipal Facility Repair and Maintenance	Provide maintenance and repair to structural, mechanical, heating, plumbing and electrical building systems of municipal facilities so that work environments and public use areas are safe and may be used to their fullest potential. Implement Facility Maintenance Plan for CIP Maintenance and Rehabilitation of existing structures as well as planning long-term maintenance needs of HPS facilities to be turned over to the City and new facilities to be constructed.	√
Operations and Custodial Services	Provide City employees, Hartford residents and the general public access to clean, healthy, safe and well-maintained work environments and public facilities.	✓
Street Lighting	Provide and maintain street lighting so that the proper level of illumination is maintained on streets and in public areas for the safety and comfort of residents and visitors.	✓
Special Projects	Respond to internal requests for special projects in a timely and efficient manner as budget allows.	

Key Performance Measures	FY2017 Actual	FY2018 Actual	FY2019 Actual	FY2020 Adopted	FY2020 Projected	FY2021 Estimated
Output, Efficiency & Effectiveness						
# of City-maintained streetlights repaired ¹	200	213	677	500	500	*
# of City-maintained LED lights converted ²	*	*	*	*	*	225
% of City-controlled lighting (exterior building, park and ornamental lighting) repairs completed within 8 business days of request for replacement	50%	45%	35%	50%	30%	50%

¹ Converting to new measure in FY2021

² New measure as of FY2021

Engineering Program

The goal of the Engineering and Architectural Program is to provide planning, engineering, architectural services, technical support and contractual management for City Facilities, including Board of Education CIP properties.

General Fund Expenditures:	\$803,981
General Fund Revenue:	\$1,340,200
General Fund Positions:	10
General Fund FTEs:	10.00

Program Services:

Service	Goal	Legal Mandate
Support Services	Provide City employees and the general public with information related to Public Works projects so that they are aware of construction activity.	✓
Engineering and Architectural Services	Provide professional engineering and architectural services for planning, programming and design of projects for City-owned infrastructure. Provide these services for other departments as well as the Department of Public Works so that projects are completed efficiently. Provide coordination and tracking of project requests for capital funding.	√
Construction Supervision	Implement and monitor the construction of various capital improvement projects to ensure that they are completed in accordance with contract documents.	✓
Records and Permits	Maintain records and maps of properties, projects and municipal infrastructure. Issue permits for construction in municipal rights-of-way (ROW) and monitor compliance with regulations.	
GIS and Survey Services	Maintain a Geographic Information System (GIS) to enhance program delivery through the creation of efficient tracking and reporting tools for infrastructure and operational management.	

Key Performance Measures	FY2017 Actual	FY2018 Actual	FY2019 Actual	FY2020 Adopted	FY2020 Projected	FY2021 Estimated
Output, Efficiency & Effectiveness						
# of lane miles of road paved annually				5.2	36	TBD
\$ cost of road paved per lane mile	N/A	N/A	N/A	\$110,000	\$84,000	\$90,000

Traffic Program

The goal of the Traffic Engineering Program is to provide traffic operations services for the purpose of ensuring the safe, coordinated and efficient movement of vehicular and pedestrian traffic on City streets.

General Fund Expenditures:	\$553,638
General Fund Revenue:	\$0
General Fund Positions:	5
General Fund FTEs:	5.00

Service	Goal	Legal Mandate
Traffic Operations	Provide the operation of the traffic control system and equipment for residents and visitors so that traffic moves safely and efficiently through the City. Provide traffic operations services for the purpose of ensuring the safe and efficient movement of vehicular and pedestrian traffic on City streets.	√
Signs and Markings	Provide for the installation and maintenance of signs and markings for residents and visitors so that there is clear indication of traffic and parking use and regulations.	✓
Traffic Engineering Studies	Provide engineering studies to analyze traffic volumes, speeds and patterns, and recommend implementation of traffic control improvements where warranted.	✓

Street Services Program

The Street Services Program is responsible for repairing and maintaining Hartford's roadway system and rights-of-way through street sweeping, pothole patching, milling and paving, curb restoration, curbside leaf removal, drainage improvements, and snow removal for approximately 18.5 square miles and 217 road miles.

General Fund Expenditures:	\$2,174,100
General Fund Revenue:	\$10,647
General Fund Positions:	32
General Fund FTEs:	32.00

Program Services:

Service	Goal	Legal Mandate
Street Construction and Repairs	Provide for the construction and repair of Hartford's streets for its residents so that they have safe and durable roadways.	✓
Leaf Collection	Provide for the removal and disposal of leaves and other plant waste for Hartford residents so that they have attractive streets and properties.	✓
Carcass Collection and Disposal	Provide for the collection of dead animals within the public rights-of-way and their disposal so that Hartford residents have sanitary streets.	✓
Street Sweeping	Sweep City streets for residents and other property owners so that they have a safe and clean environment.	✓

Key Performance Measures	FY2017	FY2018	FY2019	FY2020	FY2020	FY2021	
	Actual	Actual	Actual	Adopted	Projected	Estimated	
Output, Efficiency & Effectiveness							
# of lane miles of road swept annually	29,496	4,146	11,400	18,000	5,000	11,000	
# of potholes repaired	7,292	8,351	11,059	9,000	5,700	7,000	

Equipment Services Program

The Equipment Services Program repairs and maintains Public Works, Police and other City agency vehicles and equipment in a safe and operable condition. Other Program responsibilities are parts inventory and the vehicle replacement program.

General Fund Expenditures:	\$2,363,843
General Fund Revenue:	\$0
General Fund Positions:	14
General Fund FTEs:	14.00

Service	Goal	Legal Mandate
Equipment Maintenance	Maintain and repair the City's small equipment, light and heavy vehicle fleet to ensure that equipment remains in peak operating condition. Coordinate assessments of fleet needs and appropriate vehicle replacement cycles. Work to secure vehicle replacement funding through grants and alternative fuel programs.	
Fuel Service	Maintain and update "Fuel Master" system for monitoring and tracking fleet fuel usage.	

Key Performance Measures	FY2017	FY2018	FY2019	FY2020	FY2020	FY2021	
	Actual	Actual	Actual	Adopted	Projected	Estimated	
Output, Efficiency & Effectiveness							
# of completed repair orders	2,783	2,579	2,698	2,697	2,912	2,828	
# of gallons of diesel fuel dispensed	148,687	188,891	167,163	177,700	160,332	166,745	
# of gallons of gasoline dispensed	340,257	338,301	257,819	356,650	330,417	343,381	

Waste and Recycling Program

The goal of the Waste and Recycling Program is to collect and dispose of refuse, recyclables and bulky waste generated from residential 1-unit to 6-unit properties and City-owned properties, as well as the daily management of the City's transfer station.

General Fund Expenditures:	\$2,637,601
General Fund Revenue:	\$142,865
General Fund Positions:	52
General Fund FTEs:	52.00

Service	Goal	Legal Mandate
Education and Enforcement	Provide education and enforcement activities for residents so that they are knowledgeable of, and comply with, waste and recycling regulations and procedures.	✓
Municipal Solid Waste and Recycling Collection	Provide collection of municipal solid waste, bulky items, e-waste, and recycling to eligible residents of Hartford in order to ensure a safe and clean city. Develop and implement plan to address bulky waste generated by non-residential housing, apartments, and condominiums within the City	√
Transfer Centers	Provide dropoff locations for bulky waste, recycling, green waste, paint, hazardous waste, and e-waste for eligible residents of Hartford.	✓

Key Performance Measures	FY2017	FY2018	FY2019	FY2020	FY2020	FY2021
	Actual	Actual	Actual	Adopted	Projected	Estimated
Output, Efficiency & Effectiveness					'	
# of tons of recyclables collection	5,870	5,348	5,047	6,000	4,000	4,000
\$ amount of tipping fees avoided through recycling	\$375,686	\$363,664	\$410,573	\$432,000	\$332,000	\$364,000
# of tons of all recycling waste streams (curbside, leaves, scrap metal, organics, paving millings, etc.)	7,412	10,155	9,168	11,000	8,400	8,600
# of enforcement notices issued	5,458	2,527	511	6,500	2,596	3,000
# of public outreach presentations & NRZ meetings attended	12	12	8	15	12	12
% of State recyclable goal met	40%	40%	42%	40%	38%	40%
# of permits, users, transactions	875	1,043	1,123	1,300	1,300	1,500
# tons of bulky waste collected	3,477	5,663	5,346	4,702	8,500	7,500
\$ revenue*	\$243,125	\$223,697	\$78,100	\$172,500	\$90,410	\$704,000

^{*} FY2019 Actual Revenue collection was lower because Public Works was no longer receiving landfill gas credits.

Parks Program

The goal of the Parks Program is to provide residents and visitors with attractive and well-maintained parks, cemeteries, athletic fields, urban forest system, playgrounds, and other designated areas including traffic medians and horticultural displays.

General Fund Expenditures:	\$1,956,022
General Fund Revenue:	\$86,476
General Fund Positions:	31
General Fund FTEs:	31.00

Service	Goal	Legal Mandate
Park Maintenance	Provide the residents of Hartford and the region with well-maintained parks, athletic fields, play areas, and playgrounds for recreation, events, and passive activities. Integrate comprehensive Integrated Pest Management (IPM) strategies into all maintenance activities.	
Horticulture	Provide residents of Hartford with high-quality seasonal landscaping and garden displays for recreational activities and scenic areas.	
Cemetery Operations	Provide residents and families of Hartford with burial operations for efficient internment of deceased and to ensure appropriate landscaping for cemeteries.	✓
Golf Courses	Provide and maintain a high-quality golf experience at both City golf courses through coordination of stakeholders and continual monitoring of contractor performance in the operation of the courses.	
Special Events	Provide staffing and coordination with other City departments for the special events in City parks that will provide high-quality experiences for City residents and visitors while maintaining the City's parks in a safe and clean condition.	

Key Performance Measures	FY2017	FY2018	FY2019	FY2020	FY2020	FY2021
	Actual	Actual	Actual	Adopted	Projected	Estimated
Output, Efficiency & Effectiveness		'				
\$ amount to staff special events	\$59,622	\$45,209	\$43,740	\$80,000	\$52,000	\$55,000
# of athletic field permits issued	450	474	980	500	900	1,000
% of 311 completed within 48 hours	*	*	*	*	75%	80%
% of soccer and ball fields lined weekly	*	*	*	*	95%	95%
% of baseball, soccer, and cricket fields cut weekly	*	*	*	*	90%	95%
# of annuals, perennials, and bulbs planted	*	*	*	*	5,100	5,250

^{*} New measure for FY2021

Flood Control Program

The goal of the Flood Control Program is to provide for the operation of pumping stations for Hartford residents and commercial properties so that they are protected from flood damage; provide preventive maintenance and repair to the flood control infrastructure so that the system is usable in a flood control event; and take actions necessary to maintain certifications of City's Flood Control Levee System as issued by the US Army Corps of Engineers and FEMA. This will involve making certain critical capital improvements and engineering certification of system integrity.

General Fund Expenditures:	\$324,688
General Fund Revenue:	\$0
General Fund Positions:	4
General Fund FTEs:	4.00

Program Services:

Service	Goal	Legal Mandate
Flood Control Operations	Provide for the operation of pumping stations for Hartford residents and commercial properties so that they are protected from flood damage, provide preventive maintenance in accordance with federal certification requirements, and provide repair to the flood control infrastructure so that the system is usable in a flood control event.	√
Flood Control Maintenance	Take actions necessary to maintain certifications of City's Flood Control Levee System as issued by the US Army Corps of Engineers and FEMA to protect lives and property. Develop long-term plan to upgrade control, pumping and monitoring systems for energy efficiency and SCADA operation.	✓

Snow Removal Operations Program

The goal of the Snow Removal Operations Program is to remove snow and ice from City roadways to ensure safe, passable access by residential, commercial, and visiting motorists, and emergency vehicles.

General Fund Expenditures:	\$485,000
General Fund Revenue:	\$0
General Fund Positions:	0
General Fund FTEs:	0.00

Program Services:

Service	Goal	Legal Mandate
Snow and Ice Operations	Maintain streets during winter storms with anti-icing agents, snow plowing, and snow removal to ensure safe, passable access. Monitor and enforce the clearing of private walks and ways to ensure four-season walkability of the City.	✓

Architecture Program

The goal of the Architecture Program is to provide professional and fiscally responsible planning, design and construction project management services. These services are for all Parks, Energy, Building and School Capital Improvement Projects (CIP) throughout the City. The Architecture Program focuses on quality customer service in order to improve the quality of life in City neighborhoods. The improvements to City infrastructure also create a more livable and sustainable City. CIP projects utilize programs and partnerships that enhance local minority, female and Hartford resident participation in order to support businesses and maximize jobs.

General Fund Expenditures:	\$187,650
General Fund Revenue:	\$0
General Fund Positions:	2
General Fund FTEs:	2.00

Service	Goal	Legal Mandate
Support Services	Provide the general public and City employees with information concerning Parks, Energy, Building and School CIP projects.	
Architectural Services	Provide professional planning, design and construction project management services for all Architecture CIP projects for all departments, including DPW-assigned projects, in order to complete projects efficiently.	
Records	Provide complete project records, including construction documents and project financial documents.	✓

Key Performance Measures	FY2017	FY2018	FY2019	FY2020	FY2020	FY2021
	Actual	Actual	Actual	Adopted	Projected	Estimated
Output, Efficiency & Effectiveness						
# of Architecture projects started in design	7	14	10	4	16	14
# of Architecture projects completed design	5	18	14	4	14	10
# of Architecture projects started in construction	0	6	8	16	13	5
# of Architecture projects completed construction	1	4	8	23	6	15

Forestry

The goal of the Forestry Program is to provide the residents of Hartford, and the region, with a healthy and safe urban forest, vibrant streetscapes, and parks to enjoy, as well as to rapidly respond to tree-related issues in the City and improve customer service for our residents, while also significantly reducing the costs needed to fund the work of private tree contractors. The Forestry Program substantially increases the number of tree removal and tree maintenance work orders that can be addressed by the City and augments its ability to perform routine maintenance to the urban forest, which will extend the life span of the City's trees and thereby reduce costs associated with tree removal and replanting.

General Fund Expenditures:	\$368,700
General Fund Revenue:	\$0
General Fund Positions:	5
General Fund FTEs:	5.00

Program Services:

Service	Goal	Legal Mandate
Tree Inspection	Provide comprehensive tree inspection services to identify sick, damaged, dead, or otherwise hazardous trees for either treatment or removal.	
Tree Pruning	Provide selective removal of branches, buds, and roots to improve the health and extend the life of the City's trees.	
Tree Removal	Provide removal and disposal services for dead or sick trees, and other trees that are deemed to pose a specific hazard to the public.	✓
Downed Tree and Branch Cleanup	Provide removal and disposal services of downed trees and limbs in public areas such as parks, City facilities, and the public right-of-way, including storm response activities.	✓
Other Tree Maintenance	Provide additional general maintenance services and specific tree care practices for the City's trees including: treatment for diseases or pest infestations; mulching; soil management; installation of tree protection measures; and managing tree and turf grass conflicts.	
Tree Planting	As available grant and capital funds permit, coordinate internally and with outside organizations for the planting of new trees to replace those lost to age, disease and environmental factors.	
Coordination and Planning for Urban Forest Activities	Provide staffing and coordination with other City departments, boards, and commissions on multiple stakeholder activities that support health, maintenance, and safety of the City's urban forest, and provide medium- and long-range planning guidance in support of the City's environmental goals as they relate to trees.	

Key Performance Measures	FY2017	FY2018	FY2019	FY2020	FY2020	FY2021
	Actual	Actual	Actual	Adopted	Projected	Estimated
Output, Efficiency & Effectiveness						
# of trees pruned	442	745	140	1,500	500	700
# of trees removed	270	670	163	1,000	250	350
# of trees & shrubs planted	280	0	510	250	500	1,000

Forestry Program was added in the FY2020 Adopted Budget; these performance measures previously were reported for Parks Program.

Blight Remediation Team (BRT)

The goal of the BRT Program is to improve the quality of life of City residents by providing cleanup of blighted properties.

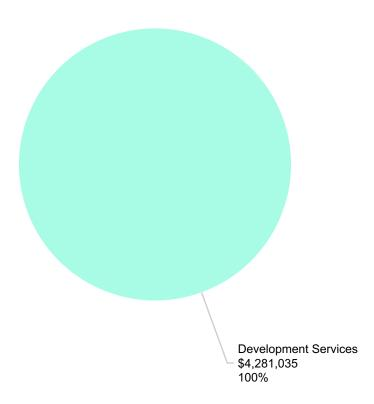
General Fund Expenditures:	\$444,126
General Fund Revenue:	\$0
General Fund Positions:	9
General Fund FTEs:	9.00

Service	Goal	Legal Mandate
Property Cleanup	Complete planned cleanups of City-owned and private properties so that neighborhoods are clean and free of blight.	

Development Services



Department Expenditures as a Percentage of Development Services Total of \$4,281,035





Development Services

Mission Statement:

The Department of Development Services is comprised of five programs that work together to improve the quality of life in City neighborhoods by focusing on creating vibrant public spaces, ensuring building and occupant safety, increasing homeownership, supporting business growth, maximizing job retention, and providing residents and visitors with enjoyable opportunities through public events.

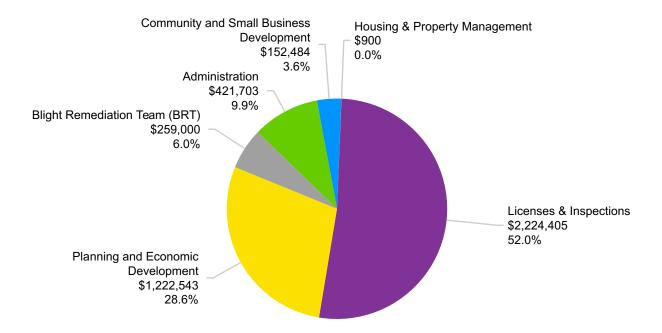
Significant Features:

The Adopted Budget for FY2021 is \$4,281,035. This reflects an increase of \$260,956 or 6.5% compared to the Adopted Budget for FY2020. The net increase is the result of adding an additional Deputy Director, Principal Planner, Housing Inspector, and Program Manager to further the City's goal of continuing its economic revival. Through a combination of federal programs and City funds, Development Services is consistently able to promote a vibrant and sustainable community through the Planning and Zoning Process, as well as enliven Hartford's cultural environment through support of a broad array of community events.

Strategic Plan Initiatives:

- · Recruit and retain employers in order to increase meaningful and sustainable employment for City residents
- · Grow the Grand List
- Increase the availability of safe, decent and affordable rental and homeownership opportunities for all of Hartford's residents
- · Facilitate the growth, relocation, and development of commercial and retail businesses in the City of Hartford
- Accelerate City's efforts to remediate brownfields and blighted properties

Department General Fund Budget by Program General Fund Total: \$4,281,035



Department Budget Summary:

GENERAL FUND SUMMARY	FY2019	FY2020	FY2020	FY2021	FY2022
	ACTUAL	ADOPTED	REVISED	ADOPTED	FORECAST
000 Administration	488,395	330,158	330,158	421,703	425,754
001 Community and Small Business Development	135,202	198,442	198,442	152,484	153,974
004 Housing & Property Management	49,455	10,900	10,900	900	905
009 Licenses & Inspections	1,813,223	2,141,816	2,141,816	2,224,405	2,246,002
015 Planning and Economic Development	546,640	1,025,140	1,025,140	1,222,543	1,234,596
080 Blight Remediation Team (BRT)	257,295	313,623	313,623	259,000	261,531
General Fund Total	3,290,211	4,020,079	4,020,079	4,281,035	4,322,762

GRANT SUMMARY	FY2019	FY2020	FY2020	FY2021	FY2022
	ACTUAL	ADOPTED	REVISED	ADOPTED	FORECAST
Section 8	47,546,756	41,100,000	49,306,973	41,100,000	43,100,000
All Other Grants	2,327,600	10,859,000	2,318,182	11,610,330	8,500,000
Grant Total	49,874,356	51,959,000	51,625,155	52,710,330	51,600,000

PROGRAM FULL-TIME POSITION AND FTE SUMMARY	FY2020 ADOPTED	FY2020 ADOPTED	FY2021 ADOPTED	FY2021 ADOPTED
	POSITIONS	FTEs	POSITIONS	FTEs
000 Administration	3	3.00	4	4.00
001 Community and Small Business Development	2	2.70	2	2.00
009 Licenses & Inspections	29	29.00	30	30.00
015 Planning and Economic Development	13	13.00	16	16.00
080 Blight Remediation Team (BRT)	5	4.72	4	3.72
General Fund Total	52	52.42	56	55.72
Grant Funds Total	10	9.58	9	9.28
Program Total	62	62.00	65	65.00

Summary tables are rounded.

DEPARTMENT PROGRAMS:

Administration Program

The goal of the Administration Program is to ensure the Department and all its Programs operate in a fiscally accountable, efficient, and effective manner and achieve results that advance the City's interests.

General Fund Expenditures:	\$421,703
General Fund Revenue:	\$0
General Fund Positions:	4
General Fund FTEs:	4.00

Program Services:

Service	Goal	Legal Mandate
Leadership and Policy Direction	Integrate the goals and work plans for the entire Department in order to optimize operational efficiency and enhance the productivity of both internal and public meetings. Provide policy guidance to support department's goals and objectives.	✓
Department Management	Ensure that all Development Services programs run in a fiscally accountable manner, and implement new initiatives.	✓
Fiscal Management	Centralize and manage key department fiscal functions such as Payroll, Personnel, Accounts Payable, and Accounts Receivable. Implement and manage the Department's budget and improve internal controls.	✓
Strategic Management	Actively identify and address emerging issues affecting the Department. Continue to research and apply for grant funding for the Department.	
Operational Efficiency	Implement policies and measures, both large and small, to operate more efficiently. Enhance cooperation and coordination between programs for an integrated and streamlined financial approval process.	
Human Resources Organizational Management	Hire staff and prepare for future succession. Create and sustain a productive workplace environment and ensure morale is high among employees.	

Community and Small Business Development Program

The Community and Small Business Development Program recruits, retains and supports neighborhood small businesses, providing loan packaging, marketing and business planning services. The program also manages the City of Hartford Neighborhood Revitalization Strategy Area (NRSA) Program and all City special events.

General Fund Expenditures:	\$152,484
General Fund Revenue:	\$0
General Fund Positions:	2
General Fund FTEs:	2.00

Service	Goal	Legal Mandate
Special Events	Manage all events, festivals, weddings, and parades on public property in the City of Hartford.	
NRSA Program	Support and encourage community and small business development; provide assistance with marketing, loan packaging, and capacity building.	
Community Development	Support neighborhood locations where there is a confluence of City, State and private investment, creating sustainable commerce while providing jobs for local youth.	

Key Performance Measures	FY2017	FY2018	FY2019	FY2020	FY2020	FY2021
	Actual	Actual	Actual	Adopted	Projected	Estimated
Output & Effectiveness						
# Small Business requests*	*	*	*	750	750	750
# Small Businesses expanded*	*	*	*	30	60	80
# new Small Businesses recruited*	25	32	*	30	80	60
# jobs created	250	244	*	160	170	300
# Special Events permitted	85	86	*	89	95	96
# Atrium Events permitted	*	*	*	60	90	100
# Special Event attendance*	*	*	*	300,000	400,000	500,000

^{*} Data unavailable (newer measure)

Housing and Property Management Program

The Division of Housing focuses on creating an environment conducive to the development and maintenance of affordable and market rate homeownership and rental housing for current and future Hartford residents. The Division administers several loan programs funded through the U.S. Department of Housing and Urban Development (HUD), and utilizes existing and leveraged resources as it partners with homeowners, community-based organizations, developers, local contractors, lenders and housing professionals to create a growing number of successful housing outcomes. From providing down payment assistance to prospective buyers, to the rehabilitation of Hartford's existing housing stock, to providing rental assistance to residents, and to building residential units, the activity spearheaded by the Division of Housing is crucial in promoting economic activity, stable neighborhoods, and an improved tax base. By working diligently to create workforce housing choices for an ethnically diverse and mixed income demographic, the Division helps to ensure that Hartford continues to be a vibrant Capital City where residents want to live, work and play.

General Fund Expenditures:	\$900
General Fund Revenue:	\$90,205
General Fund Positions:	0
General Fund FTEs:	0.00

Service	Goal	Legal Mandate
HOME Investment Partnerships	Provides funding to eligible property owners, for-profit and non-profit agencies, and Community Housing Development Organizations (CHDO) for the new construction or rehabilitation of quality affordable housing in Hartford. The creation of both homeownership and rental housing is supported through this program.	~
Appraisal Gap	Creates a financial incentive for builders, developers, and non-profits to develop owner-occupied single and two-unit residential homes. The developer is able to fill the "gap" between what it costs to build a home and the appraised value or sales price of that home, affording a low-income family the opportunity of homeownership.	✓
HouseHartford	Provides down payment assistance to low-to-moderate-income buyers for the purpose of achieving sustainable and affordable homeownership.	✓
Housing Preservation Loan Fund	Provides financing for the preservation of Hartford's housing stock and the revitalization of its neighborhoods. The program is designed to help low-to-moderate-income households fix up their properties, and support efforts to beautify and improve neighborhoods.	√
Sustainable Housing Solutions	Provides financing to address general repairs, improvements, and housing code violations in Hartford's federally designated Promise Zone.	✓
Section 8 Housing Choice Voucher Program	Provides rental subsidies that support very low-income families, the elderly, and the disabled in their efforts to secure decent, safe, and affordable housing in Hartford and surrounding towns.	✓
Residential Tax Abatement	Abates real property taxes for residential properties when such housing is to be occupied solely by low-to-moderate-income persons or families, or elderly and disabled. The program is designed to assist property owners with maintaining quality standard affordable housing for low-to-moderate-income residents of the City.	~
Fair Rent Commission	Empowered by State and local law, the Fair Rent commission addresses complaints from residential tenants in Hartford who believe that their rents are unreasonably increased.	✓
Fair Housing	Promotes Fair Housing opportunities in all City programs and housing development activities and takes affirmative action through education and implementation to ensure equal housing opportunities for all persons and families, regardless of race, color, religion, sex, sexual orientation, marital status, national origin, ancestry, creed, lawful source of income, disability, age, or because the individual has children.	√

Key Performance Measures	FY2017	FY2018	FY2019	FY2020	FY2020	FY2021
	Actual	Actual	Actual	Adopted	Projected	Estimated
Output & Effectiveness						
\$ total of funds available for loans	\$1,204,631	\$3,085,359	\$5,460,511	\$2,850,000	\$6,933,509	\$5,377,940
\$ total of funds committed	\$3,150,000	\$1,182,330	\$2,752,407	\$2,700,000	\$3,248,881	\$4,124,998
# of HPLF, Gap, HOME, HouseHartford loans closed	82	46	65	72	76	76
\$ value of loans closed by type:						
HPLF	\$750,000	\$497,765	\$811,491	\$700,000	\$700,000	\$700,000
SHS	N/A	N/A	\$0	\$0	\$145,000	\$99,998
Gap	\$0	\$162,017	\$0	\$0	\$0	\$0
HOME	\$1,250,000	\$300,000	\$1,000,000	\$610,000	\$1,553,881	\$2,475,000
HouseHartford	\$600,000	\$213,072	\$849,535	\$1,000,000	\$850,000	\$850,000
% of loans awarded by type: (by #)						
HPLF	49%	61%	57%	49%	46%	46%
SHS	N/A	N/A	0%	0%	4%	3%
Gap	0%	13%	0%	0%	0%	0%
HOME	2%	2%	2%	3%	4%	5%
HouseHartford	49%	24%	42%	49%	46%	46%
# of units receiving housing development/rehab financing	149	64	125	112	96	208
\$ amount of private and other public funds leveraged for properties financed through City investment in housing programs	\$8,560,000	\$4,965,869	\$19,198,426	\$13,900,000	\$8,662,649	\$52,410,150

Licenses & Inspections Program

The Licenses & Inspections (L&I) Division champions building safety in Hartford, by enforcing compliance with city, state and international building codes governing construction, new buildings, and existing structures. L&I responsibilities include building plan review and permit issuance; construction, structural, housing code and blight inspections; monitoring and demolishing of dangerous buildings; emergency response; addressing public complaints; license issuance; inspecting weights and measures; educating and advising property and business owners, the building industry, and the public.

General Fund Expenditures:	\$2,224,405
General Fund Revenue:	\$5,634,156
General Fund Positions:	30
General Fund FTEs:	30.00

Service	Goal	Legal Mandate
Leadership and Management	Ensure that the L&I Program is run in a fiscally accountable manner, and implement new initiatives to increase the revenues in the department. Create and maintain a professional, diverse and responsive workforce in the L&I Program. • Establishment of Audits Unit • Using online data analytics to improve building safety • Increase funding for demolition program • Commitment to transparency	✓
Licensing	Assure the City's residents and visitors that certain businesses are certified to operate in compliance within applicable health, safety and business operation regulations by providing licenses to those businesses, issuing vending identifications and parking permits for food and merchandise vendors, and issuing permits for commercial parking lots.	✓
Housing Code Enforcement (HCE)	Respond to complaints in a timely manner, cite violations for remediation, and follow up to ensure compliance. Ensure the health, safety and welfare of residents of the City of Hartford by effectively enforcing that dwellings are in compliance with State statutes and municipal ordinances.	√
Building and Trades	Review building permit applications and plans for code compliance, issue building permits, and conduct ongoing building inspections to assist and ensure that property owners and contractors build and repair housing, industrial, and commercial structures in compliance with applicable building codes.	1
Weights and Measures	Ensure that City residents and visitors receive the quality and quantity of goods and services they purchase.	✓

Key Performance Measures	FY2017	FY2018	FY2019	FY2020	FY2020	FY2021
	Actual	Actual	Actual	Adopted	Projected	Estimated
Output & Efficiency						
# of building and trades permit applications received	5,170	5,309	5,285	5,000	5,000	5,000
# of building and trades permits issued	5,218	4,187	4,140	5,000	5,500	5,500
# of housing code complaints received	3,277	2,695	2,663	3,500	3,500	3,500
# of building and trades and housing code inspections performed	9,846	10,866	12,294	11,000	12,500	12,500
# of building and trades permits issued same day	224	1,263	1,716	1,500	2,000	2,000
# of building and trades permits issued within 30 days	2,210	3,573	3,492	3,500	3,500	3,500
# of CAOs (Certificate of Apartment Occupancy) issued	1,004	541	741	600	1,000	1,000
# of vacates issued	185	142	180	150	250	250
# of placards issued	105	91	76	70	100	100
# HCE orders to correct issued	1,051	1,115	1,303	1,200	1,500	1,500
# HCE violations issued	1,001	893	685	900	900	900
# building and trades violations issued	662	824	696	700	700	700
# of weights and measures inspections performed	158	239	254	200	250	250

Planning and Economic Development Program

The Planning and Economic Development Program is charged with thoughtfully and methodically realizing the community development goals set forth in master plans for neighborhoods, the City, and the region. These goals celebrate Hartford's rich history, conserve its natural resources, capitalize on existing infrastructural and transit investments, and create cohesion from one block to another. This program is also charged with administering the local zoning and subdivision code with aptitude and courtesy toward all applicants, as well as providing professional staff support to Hartford's land use boards. The program works to create an environment in Hartford conducive to growing and attracting business throughout the City and its neighborhoods. This program also secures and maintains City-owned property, reduces the number of abandoned blighted problem properties and disposes of City-owned property for purposes of returning parcels to the tax rolls and enhancing neighborhoods.

General Fund Expenditures:	\$1,222,543
General Fund Revenue:	\$83,110
General Fund Positions:	16
General Fund FTEs:	16.00

Service	Goal	Legal Mandate
Planning for Growth and Improvement	Modify zoning regulations, design guidelines and/or implement techniques that outline and enable the future visions and plans of the City and the region. Provide the best thinking for future growth and give direction to both public and private development. Promote a balanced variety of land use types within the city that will enhance the living conditions and environmental quality of the area, and facilitate efficient provision of public services to support this growth. Ensure that new development is consistent with the goals, policies, and guidelines of the Plan of Conservation and Development.	✓
Urban Design/ Projects	Promote and develop transportation systems and streetscape designs that include provisions for public transportation, bicycles and pedestrians. Research and obtain public funding sources for development and maintenance of public transportation systems and transportation networks.	
Land Use Administration	Provide professional staff reports for all applications before land use boards; prepare resolutions; issue agendas, minutes, legal notices and decision letters in accordance with State statutes; review all site plan and permit applications for regulatory compliance and advise applicants accordingly; coordinate with Licenses and Inspections Program to complete permits and certificates of occupancy.	✓
Constituent Services/ Community Engagement	Ensure that planning is a continuous and evolutionary process that involves the City's residents.	
Zoning Enforcement	Ensure properties are in conformance with local land use regulations through inspections, soft letters, notices of violation, cease and desist notices, and citations with fines Ensure properties are in conformance with local land use regulations through issuance of zoning verification letters and certificates of planning compliance.	
Business Development	Work with commercial firms, industrial companies, real estate professionals, and retailers on projects that retain and create jobs while also catalyzing investment in the City. Assist corporate citizens in identifying sources of private and public funding, gain access to available tax credits and incentives, and navigate the permitting and approval process. Projects are enhanced by seeking additional assistance from grants and alternative funding sources in order to leverage existing resources and assets. Provide site selection assistance to ensure that Hartford is considered for expansion, recruitment and retention opportunities.	
Neighborhood Redevelopment	Provide assistance to developers and neighborhood groups addressing blighted and underutilized properties with the goal of eliminating blight, growing the City's tax base and ensuring the health, wealth and welfare of City residents. The City of Hartford Redevelopment Agency will conduct activities such as property acquisition, remediation, business relocation, etc. to ensure these goals.	
Property Management	Manage City-owned property with future development potential to ensure properties are safe, clean and secure. Manage the acquisition and disposition of City-owned property.	

Key Performance Measures	FY2017	FY2018	FY2019	FY2020	FY2020	FY2021
	Actual	Actual	Actual	Adopted	Projected	Estimated
Output & Efficiency						1
# of Wetlands Applications	3	3	2	3	3	3
# of Historic Applications	285	252	187	250	75	75
# miles of bike lane installed	*	*	*	*	15	25
# of community meetings attended	*	*	*	*	200	250
# of Certificates of Planning Compliance issued	*	*	*	*	40	100
# of inspections conducted	*	*	*	*	375	450
# of notices of violation	*	*	*	*	250	300
# of cease and desist notices	*	*	*	*	50	50
# of zoning citations	*	*	*	*	50	50
# of Properties to Dispose (includes sale and ground leases)	*	*	*	*	16	13
# of RFPs issued	*	*	*	*	2	8
# of assisted projects	*	*	*	*	10	10
# of updated MDPs	*	*	*	*	*	2

^{*} Data unavailable (newer measure)

Blight Remediation Team (BRT)

The goal of the Blight Remediation Team (BRT) is to improve the quality of life in City neighborhoods and communities by reducing the number of properties that are vacant, abandoned, and in blighted condition. The purpose is to protect the health, safety, welfare, and economic well-being of Hartford's residents by rehabilitating, reconstructing, demolishing, and/or reusing vacant, abandoned, and blighted properties to provide decent, safe, and sanitary housing and commercial facilities, and to eliminate, remedy, and prevent the adverse effects of blighted properties.

General Fund Expenditures:	\$259,000
General Fund Revenue:	\$0
General Fund Positions:	4
General Fund FTEs:	3.72

Service	Goal	Legal Mandate
Blight Violations and Liens	Ensure properties are in conformance with State and local law and community standards prohibiting blight through inspections, notices of violations, nuisance abatement or citations with fines, and blight liens.	
Minimum Property Maintenance Standards	Establish a set of minimum property maintenance standards and educate property owners on how to maintain their properties to avoid and prevent blight.	
One Block per NRZ	Reverse the negative impact of blighted properties on at least one block per year in each of Hartford's Neighborhood Revitalization Zones.	
Open Data Portal	Develop and maintain an open data portal that allows Hartford residents and the public to track the City of Hartford's fight against blight, property by property and neighborhood by neighborhood.	

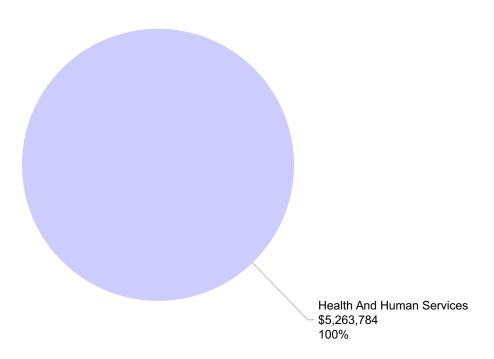
Key Performance Measures	FY2017	FY2018	FY2019	FY2020	FY2020	FY2021
	Actual	Actual	Actual	Adopted	Projected	Estimated
Output & Efficiency						
# of properties identified as priorities (One Block per NRZ)	197	100	126	100	100	100
# of notices of violations	*	87	110	100	100	100
# of blight citations	*	40	58	60	60	60
# of blight hearings	*	31	47	60	60	60

^{*} Data unavailable (newer measure)

Health and Human Services



Department Expenditures as a Percentage of Health and Human Services Total of \$5,263,784





Health and Human Services

Mission Statement:

The Department of Health and Human Services aims to protect the well-being of Hartford residents, to promote an environment conducive to healthy lifestyles, and to prevent adverse health outcomes through needs assessment and the provision of quality services.

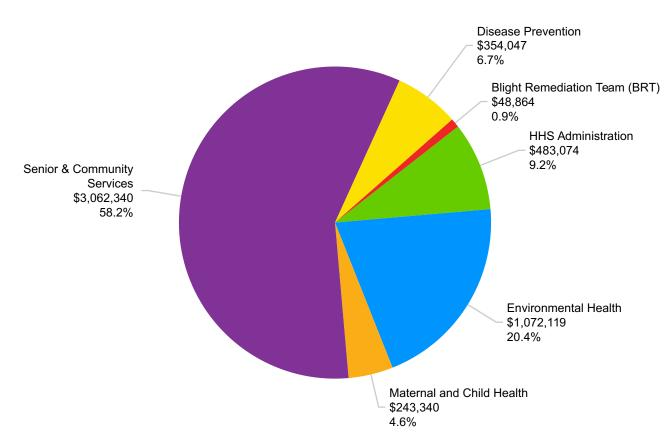
Significant Features:

The Adopted Budget for FY2021 is \$5,263,784. This reflects an increase of \$200,065, or 4.0%, compared to the FY2020 Adopted Budget. The net increase to the FY2021 Adopted Budget is predominantly driven by the addition of two Health Inspector positions, as well as increased funding for: Senior Centers, the City's No Freeze/Warming Center, and Hartford Deportation/Relocation services.

Strategic Plan Initiatives:

- Develop a Citywide strategy to reduce health disparities with attention to chronic medical conditions (specific to cardiovascular disease and obesity)
- Lead Citywide public health efforts in response to COVID-19
- Develop capacity to address violence prevention as a public health issue
- Apply for full accreditation from the Public Health Accreditation Board
- Implement changes to retention policies, procedures and controls

Department General Fund Budget General Fund Total: \$5,263,784



Department Budget Summary:

GENERAL FUND SUMMARY	FY2019 ACTUAL	FY2020 ADOPTED	FY2020 REVISED	FY2021 ADOPTED	FY2022 FORECAST
000 HHS Administration	249,590	456,115	456,115	483,074	488,739
001 Environmental Health	613,509	931,977	931,977	1,072,119	1,085,764
010 Maternal and Child Health	233,488	323,030	323,030	243,340	244,633
017 Senior & Community Services	1,950,710	2,905,851	2,905,851	3,062,340	3,078,238
018 Disease Prevention	210,341	348,644	348,644	354,047	358,479
080 Blight Remediation Team (BRT)	68,170	98,102	98,102	48,864	49,504
General Fund Total	3,325,808	5,063,719	5,063,719	5,263,784	5,305,356

GRANT SUMMARY	FY2019	FY2020	FY2020	FY2021	FY2022
	ACTUAL	ADOPTED	REVISED	ADOPTED	FORECAST
Lead Hazard Reduction	422,743	1,166,000	302,843	400,000	400,000
Ryan White	3,313,535	2,300,000	2,224,422	2,300,000	2,300,000
WIC	1,310,408	1,392,949	1,485,677	1,297,255	1,500,000
All Other Grants	4,093,198	3,972,659	2,866,471	2,524,326	2,800,000
Grant Total	9,139,884	8,831,608	6,879,413	6,521,581	7,000,000

PROGRAM FULL-TIME POSITION AND FTE SUMMARY	FY2020 ADOPTED POSITIONS	FY2020 ADOPTED FTEs	FY2021 ADOPTED POSITIONS	FY2021 ADOPTED FTEs
000 HHS Administration	5	4.20	5	4.45
001 Environmental Health	15	14.60	18	17.60
010 Maternal and Child Health	1	1.00	1	0.10
017 Senior & Community Services	6	6.05	6	6.06
018 Disease Prevention	4	3.28	3	3.36
080 Blight Remediation Team (BRT)	2	2.00	1	1.00
General Fund Total	33	31.13	34	32.57
Grant Funds Total	36	37.87	44	45.43
Program Total	69	69.00	78	78.00

Summary tables are rounded.

DEPARTMENT PROGRAMS:

Administration Program

The goal of the Administration Program is to provide administrative and educational support to the other programs and services within the Department of Health and Human Services, and to provide documentation of program outcomes and City health statistics and trends to community agencies and the public.

General Fund Expenditures:	\$483,074
General Fund Revenue:	\$65,582
General Fund Positions:	5
General Fund FTEs:	4.45

Program Services:

Service	Goal	Legal Mandate
Administration	Provide citizens with a sound, efficient, financially viable, effective, compassionate, responsive, customer-friendly and state-of-the-art health and human services delivery system.	✓
Support for Boards and Commissions	Ensure that City-sanctioned committees receive adequate information and support to be able to perform their charged duties.	✓
Health Education	Provide culturally appropriate health information services to Hartford residents in order to improve health outcomes.	

Environmental Health Program

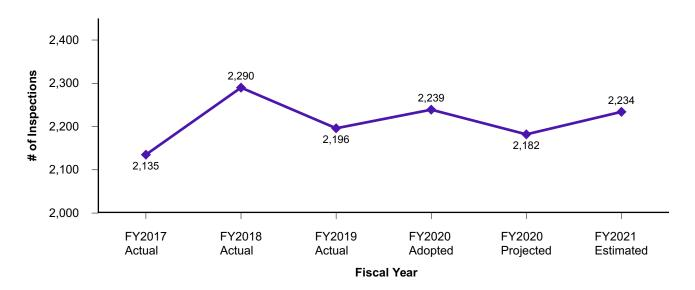
The goal of the Environmental Health Program is to address the physical, chemical, and biological factors that impact the health of those who live and work in Hartford by promoting healthy lifestyles through diet and exercise, controlling and preventing diseases that are exacerbated by poor environmental conditions, and enforcing the public health code.

General Fund Expenditures:	\$1,072,119
General Fund Revenue:	\$338,562
General Fund Positions:	18
General Fund FTEs:	17.60

Service	Goal	Legal Mandate
Environmental Health/ General Inspections	Improve conditions that will foster good health. Ensure compliance with State and local health codes to protect the safety of the community.	✓
Food Inspections	Ensure compliance with State and local food safety codes to protect the health and well-being of the community.	✓
Lead Prevention	Ensure compliance with State and local health codes to prevent lead poisoning.	✓
Nuisances/Rodent Control	Ensure compliance with State and local health codes to improve cleanliness and reduce and control the rodent population in the City, thus protecting the health and well-being of the community.	✓
Research, Evaluation and Planning	Maintain up-to-date information and data that is used to inform City leaders as to the status of health and social services issues in Hartford, to inform staff in developing effective responses to City needs, and to develop department programs and strategies to meet Hartford's health and human service needs.	
Health Education	Provide culturally appropriate health information services to Hartford residents in order to improve health outcomes.	
LSNI	Complete inspections and planned cleanups of City-owned and private properties so that neighborhoods are clean and free of blight.	✓

Key Performance Measures	FY2017 Actual	FY2018 Actual	FY2019 Actual	FY2020 Adopted	FY2020 Projected	FY2021 Estimated
Output & Effectiveness		l l		<u> </u>		
# of inspections of food establishments conducted according to State mandates	2,135	2,290	2,196	2,239	2,182	2,234
# of Food Service Licenses, by Class:	<u>'</u>	<u>'</u>				
Class 1 Food Service Licenses	137	134	125	135	135	132
Class 2 Food Service Licenses	226	187	168	208	208	210
Class 3 Food Service Licenses	347	335	318	339	341	333
Class 4 Food Service Licenses	384	326	380	358	366	357
% of all mandated food establishment inspe-	ctions complete	ed by Class:				
Class 1 (1 inspection per year)	70%	174%	126%	113%	108%	140%
Class 2 (2 inspections per year)	63%	119%	82%	93%	81%	97%
Class 3 (3 inspections per year)	47%	41%	81%	85%	40%	62%
Class 4 (4 inspections per year)	46%	55%	66%	96%	41%	59%
# Farmers Market Licenses	27	23	15	41	21	23
# regulated barbershops and salons	180	187	175	320	154	193
# Temporary Food Service Licenses	547	345	366	527	452	446
# Temporary Body Arts Licenses	144	187	225	152	168	182
# Mobile Food Service Licenses	187	125	125	170	159	155
# Public Nuisance Inspections (routine and re-inspections)	964	1,052	1,182	1,340	946	1,093
# lead-contaminated housing units investigated	121	79	28	97	100	77
# children up to 6-years old screened for lead	122	72	55	98	100	88
# children up to 6-years old provided case management for lead	303	703	505	318	480	488
# of investigations conducted of lead poisoning in children according to State mandates	10	7	10	10	9	9

Food Establishment Inspections Conducted According to State Mandates



Maternal and Child Health Program

The goal of the Maternal and Child Health Program is to improve the access and quality of health services offered to expecting and young mothers, their children, and their families by offering free services to facilitate the challenges of parenthood.

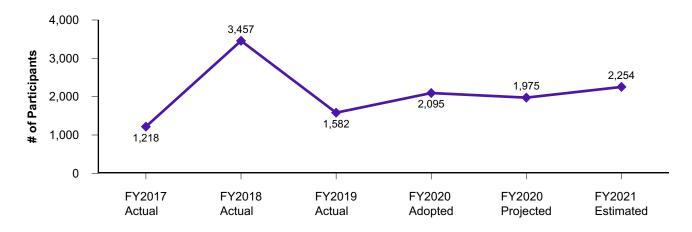
General Fund Expenditures:	\$243,340
General Fund Revenue:	\$0
General Fund Positions:	1
General Fund FTEs:	0.10

Program Services:

Service	Goal	Legal Mandate
Maternal and Child Health	Increase the proportion of pregnant women who receive early and adequate prenatal care in order to improve birth outcomes and to improve infant health.	✓
Women and Infant Children	Provide nutrition education and counseling, breastfeeding education and support, and nutrition resources to women with infant children in the Hartford area.	✓
Adolescent Parenting and Development	Improve maternal and infant health while enabling young parents to develop long-term self-sufficiency through continuation of educational or vocational training.	✓

Key Performance Measures	FY2017	FY2018	FY2019	FY2020	FY2020	FY2021
	Actual	Actual	Actual	Adopted	Projected	Estimated
Output & Effectiveness		'				
# visits/participants receiving complete case management services through the Maternal and Child Health Programs	1,218	3,457	1,582	2,095	1,975	2,254
% all Maternal and Child Health case management program participants with healthy infants	94%	91%	95%	95%	93%	93%
# children tracked up to age 3	1,987	1,779	2,225	2,120	1,901	2,011
% children fully immunized up to age 3	81%	85%	85%	85%	82%	83%
Infant mortality rate of children in Maternal and Child Health case management programs (per thousand)	0.0	0.0	0.0	0.0	0.0	0.0
Infant mortality rate Citywide (per thousand) (data lags by two years)	11.5	9.7	6.3	9.0	10.8	9.0

Participants Receiving Complete Case Management Services through Maternal and Child Health Program



Fiscal Year

Senior and Community Services Program

The goal of the Senior and Community Services Program is to promote self-sufficiency and independent living while strengthening families; the programs under this Program propagate a healthy community through human development by facilitating access to a variety of children, youth, adult, senior, and family services and initiatives.

General Fund Expenditures:	\$3,062,340
General Fund Revenue:	\$0
General Fund Positions:	6
General Fund FTEs:	6.06

Service	Goal	Legal Mandate
Senior Services	Promote the health and quality of life in the City of Hartford's senior population through the development of policies and programs designed to assist in maintaining health, social connectedness, and independence. Promote self-sufficiency in the senior population by providing access to financial resources.	
Community Services	Promote human development, self-sufficiency and independent living, and strengthen families by facilitating and/or providing access to a variety of high-quality services and initiatives. Support adults experiencing difficulties in their lives, and assist them in obtaining the necessary services to maintain/improve their standard of living.	
Family Services	Provide a variety of support services to parents and families to ensure the achievement of positive outcomes in various socioeconomic indicators.	✓
Community Court	Improve quality of life by reducing misdemeanor offenses and nuisances in the City of Hartford.	
Dial-A-Ride	Help Hartford seniors to stay vital and connected to appropriate services, and to live independent and enriched lives.	
Shelters/No Freeze Policy	Provide housing and support services, and prevent homelessness in the City of Hartford.	✓
Emergency Housing Services	Comply with the mandates of the Urban Relocation Assistance Act and provide assistance to families with special housing needs.	✓

Key Performance Measures	FY2017	FY2018	FY2019	FY2020	FY2020	FY2021
	Actual	Actual	Actual	Adopted	Projected	Estimated
Output & Effectiveness						
# of visits to senior centers	47,029	47,679	35,477	50,316	45,476	42,760
# of individual senior center members	1,085	1,206	1,254	1,134	1,140	1,170
# of unit-hour elderly-received homemaker services	4,267	4,313	4,836	4,355	4,325	4,515
% of total senior population who are members	7%	9%	9%	8%	8%	8%
# of rent rebate applicants	5,993	5,897	6,225	5,941	5,988	6,045
\$ amount of rent rebates issued	\$3,179,030	\$3,188,525	\$3,198,208	\$3,303,905	\$3,159,771	\$3,198,218
# of riderships provided through Dial-a- Ride	56,565	51,205	54,348	52,678	54,977	53,823
# average of monthly Dial-a-Ride participants	210	378	367	289	277	300
# average monthly utilization of McKinney and No-Freeze Shelters	3,274	2,961	2,883	2,984	3,168	3,061
% of total McKinney and No-Freeze Shelter clients denied services due to shelter capacity	1%	0%	1%	1%	1%	1%
# of housing crises responded to	192	127	137	192	161	160
# of individuals served by emergency placement program	458	294	225	394	382	342

Disease Prevention and Health Promotion Program

The goal of the Disease Prevention and Health Promotion Program is to develop and maintain Hartford as a healthy community by focusing specifically on controlling and preventing diseases and promoting healthy lifestyles.

General Fund Expenditures:	\$354,047
General Fund Revenue:	\$16,056
General Fund Positions:	3
General Fund FTEs:	3.36

Program Services:

Service	Goal	Legal Mandate
Public Health Emergency	Develop and implement effective responses to crises that occur in Hartford. Intervene in situations that require immediate assistance in order to protect the health of Hartford residents.	✓
HIV/AIDS Services Ryan White	Prevent the spread of HIV in our community and help improve the quality of life of people living with AIDS. Ensure the provision of comprehensive AIDS services for persons affected or infected by HIV/AIDS in the Hartford Metropolitan Epidemiological Area.	✓
Public Health Nursing/ STD/TB Clinic	Prevent the spread of contagious diseases such as tuberculosis, salmonella, shigellosis, and hepatitis in our community. Provide confidential testing and treatment for sexually transmitted diseases to persons of all ages.	✓
Research, Evaluation and Planning	Maintain up-to-date information and data that is used to inform City leaders as to the status of health and social services issues in Hartford, to inform staff in developing effective responses to City needs, and to develop department programs and strategies to meet Hartford health and human service needs.	✓
Epidemiology	Conduct surveillance and research of the distribution, vectors and determinants of disease-related states or events and use this information to control health problems in the City of Hartford.	✓

Key Performance Measures	FY2017	FY2018	FY2019	FY2020	FY2020	FY2021
	Actual	Actual	Actual	Adopted	Projected	Estimated
Output & Effectiveness	,	'	,			
# of STD screenings conducted for chlamydia, gonorrhea & HIV	2,310	1,781	912	2,689	1,883	1,715
% of individuals who test positive for STD that receive treatment	99%	99%	88%	99%	98%	94%
# of positive TB cases	4	10	22	6	8	12
% of City-based shelters receiving communicable disease outreach services	96%	97%	95%	96%	96%	96%
# of foodborne complaints and illnesses investigated	19	28	25	23	22	24

Blight Remediation Team (BRT)

The goal of the BRT is to stabilize and revitalize Hartford neighborhoods by systematically confronting blight, coordinating infrastructure improvements and aligning relevant programs.

General Fund Expenditures:	\$48,864
General Fund Revenue:	\$0
General Fund Positions:	1
General Fund FTEs:	1.00

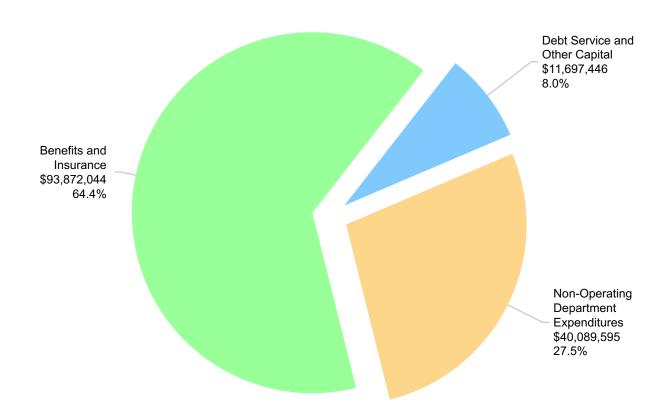
Service	Goal	Legal Mandate
BRT	Complete inspections and planned clean-ups of City-owned and private properties to ensure neighborhoods are clean and free of blight.	✓



Sundry

- Benefits and Insurances
- Debt Service and Other Capital
- Non-Operating Department Expenditures
- The Hartford Parking Authority¹

Department Expenditures as a Percentage of Sundry Total of \$145,659,085



¹ The Hartford Parking Authority is an Enterprise Fund entity and therefore is not funded from the City's General Fund budget.



Benefits & Insurances

Significant Features:

The Adopted Budget for FY2021 is \$93,872,044. This represents a decrease of \$276,521 or 0.3% from the FY2020 Adopted Budget. While there is an increase in pension expenses, those costs are being offset by lower expenses in cashouts, health care claims, general liability insurance, Social Security taxes, and unemployment insurance.

Health Benefits reflects a decrease of approximately \$0.49 million compared to the FY2020 Adopted Budget, which is due to favorable claims trends offset by an increase in health insurance waiver costs. The Medicare Advantage Plan has 718 members, of which 498 members contribute 100% premium, 218 members contribute 0% premium and the remaining 2 members pay a fixed monthly amount of \$69.85. This projection reflects 7% industry standard medical inflation and a 2% claims margin. The City of Hartford is self-insured and therefore the Health Benefits budget reflects the net medical, pharmacy and dental costs after employee contributions for approximately 2,798 active members and 1,894 retirees.

In total, the City's pension budget increases by \$1.20 million from the FY2020 Adopted to the FY2021 Adopted Budget. Expenses for the City's Municipal Employees Retirement Plan (MERF) increase by \$2.79 million, based on actuarial valuation as of July 1st, 2019 prepared by Hooker and Holcombe as approved entirely by the City's Pension Commission. The ADEC for FY2021 is \$50.92 million, comprised of \$43.65 million for the City's Police, Fire and municipal employees, \$1.03 million for the Hartford Public Library (funded within the HPL appropriation) and \$6.24 million for the Board of Education. The Adopted Budget fully funds the ADEC, consistent with historical practice and in line with the contract assistance agreement executed with the State of Connecticut. Higher MERF expenses are partially offset by a \$1.73 million reduction in cashouts.

In the FY2021 Adopted Budget, the City's Connecticut Municipal Employee Retirement System (CMERS) plan for the Local 1716 union is funded at \$1.95 million due to an increase in 1716 actual payroll and the total contribution rate going up from 13.73% to 14.95%.

The FY2021 Adopted Budget includes a wage reserve of \$88,482, representing savings realized by the introduction of two furlough days per year for a bargaining unit. Property, liability and other insurance premiums have increased. The City has taken great steps to renegotiate insurance premiums to attain the best coverage at the most efficient cost, causing a slight increase in non-workers' compensation insurance premium pricing. General liability loss funding has decreased to reflect the lower weekly claim trend experienced due to the City's active role in preventing risk. Insurances cover all municipal operations against fire, auto and general liability; cyber insurance and fidelity bonds are among other coverages.

Other benefit-related expenses include expenditures for workers' compensation, Social Security taxes, unemployment insurance, and fringe reimbursements from grants. Primary variances from the prior year include an increase of workers' compensation costs due to a higher weekly claim trend. The budgeted Social Security and unemployment insurance amounts have decreased to stay consistent with historical actual spending at similar rates of City employment.

Department Budget Summary:

GENERAL FUND SUMMARY		FY2019	FY2020	FY2020	FY2021	FY2022
		ACTUAL	ADOPTED	REVISED	ADOPTED	FORECAST
001	Pension Expense	43,406,819	48,109,987	48,109,987	49,316,611	51,795,655
002	Health Benefits	31,260,540	35,195,175	35,195,175	34,702,117	37,113,065
003	Insurance Expense	4,839,402	4,890,000	4,890,000	4,557,677	4,648,831
005	Other Benefits	4,565,226	6,564,609	6,564,609	6,384,121	7,089,703
012	Mitigation Strategies	0	(611,206)	(611,206)	(1,088,482)	(61,706)
Gen	eral Fund Total	84,071,987	94,148,565	94,148,565	93,872,044	100,585,548

DEPARTMENT PROGRAMS:

Pension Expense Program

The goal of the Pension Expense Program is to provide retirement, disability, and survivorship benefits for retired municipal employees, in accordance with all City policies and agreements. Employee contributions are compulsory for all plans. An actuarial valuation is performed annually, and at least every five years for the Police Benefit Fund, the Firemen's Relief Fund, Retirement Allowance Fund, and the cost-sharing State of Connecticut Plan (MERF-B). Pension Expense also includes funding for the excess benefit plan permitted under Internal Revenue Code Section 415 and payments made to current employees who retire and have "cashed out" their vacation, sick and/or other benefits.

General Fund Expenditures:	\$49,316,611
General Fund Revenue:	\$0
General Fund Positions:	0
General Fund FTEs:	0.00

Program Services:

Service	Goal	Amount	Legal Mandate
Pension	Provides retirement, disability and survivorship benefits for retired municipal employees in accordance with all City policies and agreements. Also includes benefits for Local 1716 (active and retired) through the State of Connecticut Plan (MERF-B), Police Benefit Fund, the Firemen's Relief Fund and Retirement Allowance Fund.	46,046,611	√
Cashout Payments	Provides payments to current employees who retire and "cash out" their vacation, sick and/or other benefits, including a one-time adjustment for payouts associated with layoffs.	3,250,000	
Professional Services	Provides payments to actuarial consultants for employee pension valuation.	20,000	
	Total	49,316,611	

Health Benefits Program

The goal of the Health Benefits Program is to include funding for comprehensive health insurance for City of Hartford municipal employees and eligible pensioned retirees. The Hartford Public Schools, the Hartford Public Library and Hartford Parking Authority have incorporated health insurance in their respective budgets. The City operates on a self-insured model and is responsible for the administrative costs associated with plan administration and the total claim expense, net of employee contributions and required co-payments.

General Fund Expenditures:	\$34,702,117
General Fund Revenue:	\$0
General Fund Positions:	0
General Fund FTEs:	0.00

Service	Goal	Amount	Legal Mandate
Employee Health Insurance	Provides comprehensive medical, pharmaceutical and dental insurance for municipal employees pursuant to various collective bargaining agreements, Court of Common Council resolutions and State statutes.	34,702,117	✓
	Total	34,702,117	

Insurance Expense Program

The goal of the Insurance Expense Program is to reflect insurance costs and projected claims necessary to cover municipal and Library operations, as well as the Hartford Parking Authority, against fire, auto liability and general liability, and to provide cyber insurance and fidelity bonds, among other coverages.

General Fund Expenditures:	\$4,557,677
General Fund Revenue:	\$0
General Fund Positions:	0
General Fund FTEs:	0.00

Program Services:

Service	Goal	Amount	Legal Mandate
Premiums	Reflect premium expenses for various insurance coverages required by the City of Hartford.	2,523,927	✓
Claims	Reflect claims expenses related to accidents and other claims against insurance protection provided by the City of Hartford.	2,033,750	✓
	Total	4,557,677	

Other Benefits Program

The goal of the Other Benefits Program is to include funding for comprehensive group life insurance, workers' compensation, unemployment compensation and Social Security for employees of the City of Hartford.

General Fund Expenditures:	\$6,384,121
General Fund Revenue:	\$0
General Fund Positions:	0
General Fund FTEs:	0.00

Service	Goal	Amount	Legal Mandate
Life Insurance	Provides life insurance pursuant to various union agreements, Court of Common Council resolutions and State statutes.	315,652	
Workers' Compensation Claims and State Fees	Complies with State and federal regulations for payments of workers' compensation claims and expenses.	5,453,750	✓
Social Security	Complies with State and federal regulations in collecting and remitting required withholding for all its employees.	4,144,719	✓
Unemployment Compensation	Complies with State and federal regulations in reimbursing the State for claims paid for former City employees.	250,000	✓
Tuition Reimbursement	Reimbursement of tuition to employees who present required documentation.	20,000	
Fringe to Grant Fund	Transfer of fringe expense from General Fund to the appropriate Grant Fund accounts.	(3,800,000)	
	Total	6,384,121	

Mitigation Strategies (Wage Reserve) Program

The Mitigation Strategies Program historically includes Citywide estimated attrition outside of the Police and Fire Departments, which have separate attrition accounts directly within their respective budgets. This program also includes a wage reserve for collective bargaining agreements under negotiation or savings due to agreed-upon collective bargaining.

General Fund Expenditures:	(\$1,088,482)
General Fund Revenue:	\$0
General Fund Positions:	0
General Fund FTEs:	0.00

Service	Goal	Amount	Legal Mandate
Attrition	Recognize attrition for departments that do not have budgeted attrition accounts.	(1,000,000)	
Mitigation Strategies	Represents a placeholder for wages under negotiation via collective bargaining agreements or savings to be realized due to agreed-upon collective bargaining.	(88,482)	
	Total	(1,088,482)	

Debt Service and Other Capital

As of the end of FY2020, the City will have approximately \$649 million in aggregate outstanding debt service for general obligation (GO) bonds, excluding Hartford Stadium Authority Revenue Bonds. Approximately \$488 million in outstanding principal and \$161 million in outstanding interest payments comprise this total. The current general obligation debt profile rises to \$56 million in FY2021 before gradually decreasing nearly each year through FY2032, at which point it reaches \$39 million and then decreases substantially each year before maturing in FY2036.

In FY2018, the City entered into a contract assistance agreement with the State of Connecticut as authorized in PA 17-2, which allows fiscally strained municipalities to apply for assistance in exchange for accepting stringent oversight, accountability and reporting requirements. Under the contract assistance agreement, the State assumed the responsibility for paying the City's annual debt service payments for all general obligation debt, beginning with an \$11 million debt service payment on April 1, 2018, for a total of approximately \$12 million in FY2018 and approximately \$49 million in FY2019. In FY2020, the State is projected to pay more than \$45 million for the City's GO bond debt service and in FY2021, this amount is expected to be \$56,314,629. This contract assistance agreement is backed by the full faith and credit of the State of Connecticut.

Significant Features:

The Adopted Budget for FY2021 is \$11,697,446. This reflects a decrease of \$4,612,590, or a 28.3% decrease from the FY2020 Adopted Budget due to a reduction in the City's capital reserve for PAYGO (pay-as-you-go) capital expenditures. The FY2021 Adopted Budget for Debt Service and Other Capital does not include any new borrowing. The capital reserve for PAYGO capital expenditures of \$6,840,000 is funded in FY2021 as part of the approximately \$35.4 million CIP budget.

The GILOT (Grant in Lieu of Taxes) debt service relates to a CBRA (Connecticut Brownfields Redevelopment Authority) project with the University of Hartford that the City has funded. Debt Service and Other Capital is the cost of principal and interest payments on bond maturities and other obligations for the construction and renovation of schools, libraries, streets, public facilities and vehicles.

Distribution of Debt Service and Other Capital

FUNCTION	FY2020	FY2020	FY2021	FY2021	FY2021
	ADOPTED	PROJECTED	PRINCIPAL	INTEREST	TOTAL
Municipal / GO Bonds	0	0	0	0	0
Education / GO Bonds	0	0	0	0	0
Subtotal Municipal and Education / GO Bonds	0	0	0	0	0
GILOT	95,108	95,107	96,912	0	96,912
Clean Water Loan	115,584	115,584	101,422	14,162	115,584
City's Lease Payment to Stadium Authority ¹	4,649,344	4,643,344	1,680,000	2,964,950	4,644,950
Subtotal GILOT, CWL and Stadium Lease	4,860,036	4,854,035	1,878,334	2,979,112	4,857,446
Capital Reserve	11,450,000	12,450,000	6,840,000	0	6,840,000
Subtotal Other Capital	11,450,000	12,450,000	6,840,000	0	6,840,000
TOTAL	16,310,036	17,304,035	8,718,334	2,979,112	11,697,446

The Hartford Stadium Authority, as the issuer of the debt for ballpark construction, is responsible for meeting the annual debt service requirements. The FY2021 Adopted Revenue Budget includes \$0 in Downtown North revenues, due to the effects of COVID-19. It had previously been projected that revenues from this source would partially offset the cost noted above for the City's Lease Payment to the Stadium Authority.

Department Budget Summary:

GENERAL FUND SUMMARY	FY2019	FY2020	FY2020	FY2021	FY2022
	ACTUAL	ADOPTED	REVISED	ADOPTED	FORECAST
Debt Service and Other Capital	77,971,699	16,310,036	16,310,036	11,697,446	13,161,977
General Fund Total	77,971,699	16,310,036	16,310,036	11,697,446	13,161,977

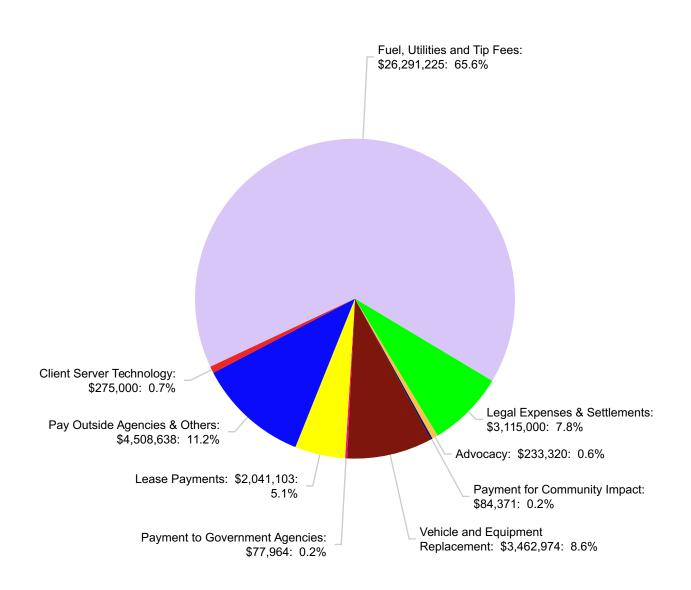


Non-Operating Department Expenditures

Significant Features:

The Adopted Budget for FY2021 is \$40,089,595, which reflects a decrease of \$2,339,278, or 5.5%, compared to the FY2020 Adopted Budget. The net decrease is primarily due to a \$1,251,217 reduction in the Contingency Fund account and a reduction of \$1,141,000 for legal expenses and settlements, but also reflects reductions of \$323,950 for vehicles, equipment and technology, and \$160,675 in elections expenses. These declines offset increases of \$425,617 for fuel, utility, and tipping fee accounts, \$55,000 for client server technology, and \$44,167 for office space and parking lease payments. Other accounts had less substantial increases or decreases.

Department General Fund Budget by Program General Fund Total: \$40,089,595



Department Budget Summary:

GENERAL FUND SUMMARY	FY2019 ACTUAL	FY2020 ADOPTED	FY2020 REVISED	FY2021 ADOPTED	FY2022 FORECAST
002 Payment for Community Impact	34,371	79,371	79,371	84,371	84,396
003 Vehicle and Equipment Replacement	10,084,948	3,786,924	4,262,614	3,462,974	3,439,174
004 Payment to Government Agencies	57,653	58,000	77,964	77,964	77,964
005 Lease Payments	1,532,490	1,996,936	2,144,813	2,041,103	2,101,678
006 Pay Outside Agencies & Others	2,146,815	5,933,798	4,839,443	4,508,638	4,191,225
007 Client Server Technology	102,868	220,000	324,720	275,000	275,000
008 Fuel, Utilities and Tip Fees	23,415,165	25,865,608	25,865,608	26,291,225	27,776,833
009 Legal Expenses & Settlements	6,905,165	4,256,000	4,256,000	3,115,000	3,160,600
013 Advocacy	180,423	232,236	232,236	233,320	233,320
General Fund Total	44,459,898	42,428,873	42,082,769	40,089,595	41,340,190

DEPARTMENT PROGRAMS:

Payment for Community Impact

The goal of the Payment for Community Impact Program is to fund efforts that strengthen residents' quality of life, with a primary focus on job creation and civic engagement.

General Fund Expenditures:	\$84,371
General Fund Revenue:	\$0
General Fund Positions:	0
General Fund FTEs:	0.00

Program Services:

Service	Goal	Amount	Legal Mandate
Honorarium	Fund honorariums for the City's appointed honorary positions.	5,000	
Hartford Public Access Television (HPATV)	Funding supports HPATV in its mission to provide the City of Hartford's community, government and educational institutions free and unrestricted access to the cable television system.	54,371	
Civic Engagement	Funding provides small subsidies to support events in the City. The allocation will fund some of the support services provided by City employees for these events, which could include security, emergency services, and other support.	25,000	
	Total	84,371	

Vehicle and Equipment Replacement Program

The goal of the Vehicle and Equipment Replacement Program is to fund existing vehicle and equipment leases, and to replace vehicles, equipment, and technology.

General Fund Expenditures:	\$3,462,974
General Fund Revenue:	\$0
General Fund Positions:	0
General Fund FTEs:	0.00

Service	Goal	Amount	Legal Mandate
Body-worn and in-car cameras	Provide funding for annual licensing, support, and cloud storage fees.	271,690	
Camera maintenance	Provide funding for maintenance of surveillance cameras.	95,000	
Vehicle and Equipment Provide funding for new and prior-year vehicle, equipment, and technology leases and purchases.		3,096,284	✓
	Total	3,462,974	

Payment to Government Agencies Program

The goal of the Payment to Government Agencies Program is to provide funding to governmental agencies and other organizations that provide services to the City of Hartford or that are required by State statute.

General Fund Expenditures:	\$77,964
General Fund Revenue:	\$0
General Fund Positions:	0
General Fund FTEs:	0.00

Program Services:

Service	Goal	Amount	Legal Mandate
Greater Hartford Transit District	Provide a membership contribution to the Greater Hartford Transit District, a regional and regulatory body in transit-related matters providing standards for transit systems under Connecticut State statutes.	19,964	
Probate Court	Provide the City's payment of operating costs for the Probate Court per State statute.	58,000	✓
	Total	77,964	

Lease Payments Program

The goal of the Lease Payments Program is to fund contractual payments for Constitution Plaza, facilities, technology, copier equipment and parking.

General Fund Expenditures:	\$2,041,103
General Fund Revenue:	\$0
General Fund Positions:	0
General Fund FTFs:	0.00

Service	Goal	Amount	Legal Mandate
Constitution Plaza	Fund contractual payments for rental of office space at Constitution Plaza.	1,531,853	✓
Rental of Offices	Fund rent for the City's use of office space in other locations.	235,000	
Copier Machine	Fund existing contractual payments for technology and copier equipment.	215,000	✓
Parking	Fund parking for City fleet vehicles and employees of nearby City departments.	59,250	
	Total	2,041,103	

Pay Outside Agencies & Others Program

The goal of the Pay Outside Agencies & Others Program is to fund employee development, professional services and the contingency reserve.

General Fund Expenditures:	\$4,508,638
General Fund Revenue:	\$0
General Fund Positions:	0
General Fund FTEs:	0.00

Program Services:

Service	Goal	Amount	Legal Mandate
Employee Development	Provide funds for professional staff development Citywide.	70,000	
Contract Compliance & Demographics	Provide investigative services for citizen complaints and demographic services.	35,000	✓
Public Safety Complex Maintenance	Provide maintenance funding for the Public Safety Complex.	425,000	
Elections	Provide funding for election expenditures.	297,471	
Employee Recruitment	Provide advertising for employee recruitment.	19,000	
Document Conversion	Provide funding for the Licenses and Inspections Program to convert documents from printed to electronic format.	73,232	
Contingency	Provide contingency funds for critical unanticipated expenditures.	2,770,935	
Single Audit Financial Services	Produce the City's yearly external audit.	185,000	✓
Learning Corridor	Provide energy fixed costs to the Learning Corridor.	393,000	
Golf Enterprise Fund	Provide funding to eliminate negative fund balance in the Golf Enterprise Fund for City-owned public golf courses, as required by the Municipal Accountability Review Board.	240,000	
	Total	4,508,638	

Client Server Technology Program

The goal of the Client Server Technology Program is to provide technological infrastructure.

General Fund Expenditures:	\$275,000
General Fund Revenue:	\$0
General Fund Positions:	0
General Fund FTEs:	0.00

Service	Goal	Amount	Legal Mandate
Technology Support	Ensure the planning, support and maintenance of software programs and technologies.	275,000	
	Total	275,000	

Fuel, Utilities and Tip Fees Program

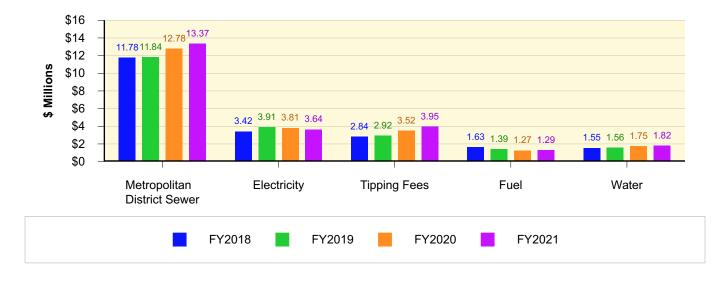
The goal of the Fuel, Utilities and Tip Fees Program is to provide energy sources for City operations and pay waste disposal fees.

General Fund Expenditures:	\$26,291,225
General Fund Revenue:	\$0
General Fund Positions:	0
General Fund FTEs:	0.00

Program Services:

Service	Goal	Amount	Legal Mandate
Fuel, Utilities and Tip Fee Services	Ensure environmental waste cleanup and compliance.	399,000	
Fuel	Ensure vehicle and equipment refuels.	1,287,000	
Metropolitan District Sewer	Pay fees to the MDC for processing Citywide sewer waste.	13,367,100	
Utilities	Ensure City facilities have electricity, piped heat, fuel oil, piped gas and water.	7,284,500	
Tipping Fees	Pay fees for the disposal of solid waste.	3,953,625	
	Total	26,291,225	

Fuel, Utilities and Tip Fees: Five Major Account Expenditure Drivers



Legal Expenses and Settlements Program

The goal of the Legal Expenses and Settlements Program is to provide the City with specialized legal counsel, refund tax appeals, and pay Court of Common Council-approved settlements.

General Fund Expenditures:	\$3,115,000
General Fund Revenue:	\$0
General Fund Positions:	0
General Fund FTEs:	0.00

Service	Goal	Amount	Legal Mandate
Litigation Expenses	Utilize outside legal counsel for specialized legal matters and settle legal claims and tax appeals. The Corporation Counsel's Office represents the City in claims brought against it and may, with the approval of the Court of Common Council, compromise and settle any such claims.	2,640,000	√
Tax Appeal/Refund	Provide funding for tax appeals.	475,000	✓
	Total	3,115,000	

Advocacy Program

The goal of the Advocacy Program is to promote effective representation of the City's interests on policy and planning matters.

General Fund Expenditures:	\$233,320
General Fund Revenue:	\$0
General Fund Positions:	0
General Fund FTEs:	0.00

Service	Goal	Amount	Legal Mandate
Capitol Region Council of Governments (CRCOG)	Provide community development and support funds to CRCOG, a voluntary regional planning and policy organization for central Connecticut that is guided by its member municipalities.	88,571	
Connecticut Conference of Municipalities (CCM)	Provide support funds to CCM, which lobbies for resources to operate local programs that benefit the residents of Hartford and other towns and cities in Connecticut.	84,749	
Legislative Services	Provide funding to represent the City's legislative and policy interests.	60,000	
	Total	233,320	

Hartford Parking Authority

Mission Statement:

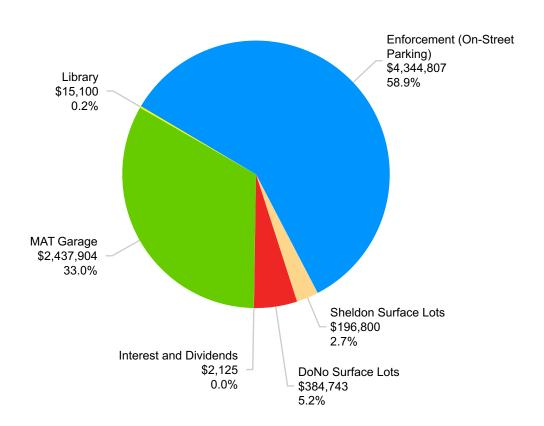
The Hartford Parking Authority (HPA) meets the needs of its customers Citywide by consistently providing clean, safe, accessible parking, both on and off street. HPA strives to be a leader by incorporating parking industry best practices and is an active partner with the City to promote economic and community development.

Operational Section:

The Hartford Parking Authority currently manages the MAT Garage, Library deck, several surface lots, and all of the on-street parking within the City. The Hartford Parking Authority has continued to improve the efficiency of its operations and customer experience, which has provided cost savings and increased customer utilization of HPA facilities. The combined effect of these activities has resulted in the ability to increase the income that is transferred to the City year after year. Specifically, the Hartford Parking Authority's FY2021 budget provides for a net income to the City's General Fund of \$2,076,496 from ongoing operations. This reflects a decrease of \$619,141 in revenue from the FY2020 Adopted Budget due to the COVID-19 pandemic.

The following graphic and page represents the HPA financial summary for FY2021.

Hartford Parking Authority Revenue FY2021 Total: \$7,381,479



Hartford Parking Authority

Budget Summary for Fiscal Year 2021

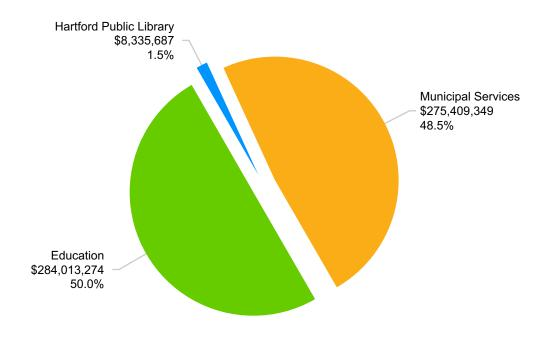
	FY2020	FY2021
	Budget	Budget
MAT GARAGE		
Revenue	2,419,960	2,437,904
Operating Expenses	(1,269,290)	(1,087,746)
Operating Income	1,150,670	1,350,158
LIBRARY		
Revenue	15,100	15,100
Operating Expenses	(43,420)	(45,486)
Operating Income	(28,320)	(30,386)
SHELDON SURFACE LOTS		
Revenue	226,800	196,800
Operating Expenses	(260,058)	(232,837)
Operating Income	(33,258)	(36,037)
DOWNTOWN NORTH SURFACE LOTS		
Revenue	998,160	384,743
Operating Expenses	(489,328)	(384,743)
Operating Income	508,832	0
ENFORCEMENT (ON STREET PARKING)		
Parking Revenue	2,320,150	1,969,000
Citation Revenue	2,600,000	2,269,800
Other Revenue	82,700	106,007
Operating Expenses	(2,538,171)	(2,641,712)
Operating Income	2,464,679	1,703,095
SALES, GENERAL & ADMINISTRATION		
Revenue	2,125	2,125
Payroll & Related Expenses	(451,140)	(345,227)
Professional Services	(49,612)	(163,712)
General Administration	(40,154)	(82,540)
Real Estate Lease	(32,353)	(33,977)
Total Sales, General & Administration	(571,134)	(623,331)
RENEWAL AND REPLACEMENT RESERVES		
Garage Renewal and Replacement Reserve	(237,000)	(237,003)
Surface Lot Renewal and Replacement Reserve	(50,000)	(50,000)
Total Renewal and Replacement Reserve	(287,000)	(287,003)
Net Income After Renewal and Replacement Reserve	3,204,469	2,076,496
Modified Cash Flow Statement (Fund 605 Net Income, Including Downtown North Operating Income	3 and 6054) 3,204,469	2,076,496
Less: Downtown North Operating Income to Enterprise Fund	(508,832)	2,070,490
Net Income To General Fund	2,695,637	2,076,496
Net income to deneral runu	2,093,037	2,070,430

Education
Section

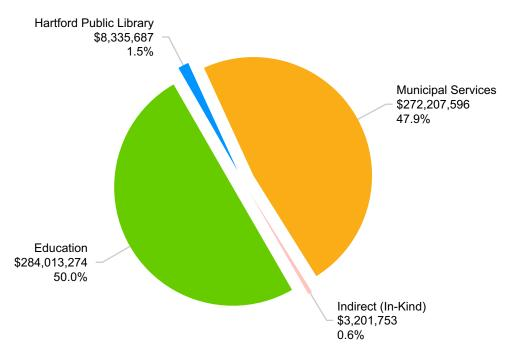


Education

Education Expenditures as a Percentage of the General Fund Total of \$567,758,310



Education and Indirect Appropriation Expenditures as a Percentage of the General Fund Total of \$567,758,310





Education

Vision

Developed by the Board of Education, the vision of Hartford Public Schools defines the future we intend to create.

At Hartford Public Schools, all students will graduate with the ability to lead and thrive in their communities.

Mission

Also crafted by the Board of Education, the mission of Hartford Public Schools defines who we are and what we do, and grounds our organizational decision-making.

The HPS staff, community, and the board will work together to:

- · Provide the resources that meet all students where they are and the best instructional practices to all students
- Create a community where teachers and staff see and lift the gifts that each student brings and a partnership between parents and teachers that leverages everyone's expertise
- Prepare all students for college and career

Budget Priorities for Fiscal Year 2021

The Hartford Board of Education has a separate timeline for development and presentation of its budget for board approval.

Our Strategic Priorities

Our strategic priorities outline the most important areas of focus for the 2020-2021 school year. These priorities were developed to provide the district with clarity about the critical steps we must take to achieve our long-term vision of success. They will also allow district staff to ensure that *all* efforts and resources are focused on meeting the metrics articulated for each school and the district.

- Priority 1: Ensure effective implementation of rigorous, standards-aligned curriculum and assessments
- Priority 2: Develop a school performance framework to assess and promote strong academic performance across all HPS schools
- Priority 3: Build strong teacher and leadership pipelines to ensure all schools are staffed with the best instructional teams
- Priority 4: Implement a multi-tier system of support designed to provide access to high-quality instruction for all students
- Priority 5: Ensure the district is a high-performing and financially stable organization

Significant Features:

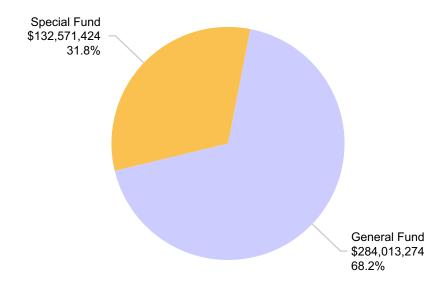
The Adopted General Fund Budget for FY2021 is \$284,013,274 and is flat at the FY2020 Adopted General Fund Budget level, which is consistent with the City's Minimum Budget Requirement. It is anticipated that the Board of Education will provide a transfer for Crossing Guard staff and related costs.

Hartford Public Schools is dependent on State, federal and other funding sources that are categorized as the Special Funds Budget. The projected FY2021 Special Funds Budget totals \$132,571,424. This reflects a decrease of \$10,682,250 or 7.5% from the FY2020 Adopted Special Funds Budget.

The projected Indirect Municipal Contribution for the Board of Education is \$3,201,753. This cost is attributed to projected capital expenditures that the City will fund within the PAYGO capital expenditure model in the amount of \$13,820,000. The balance of \$3,201,753 is an estimate related to the projected In-Kind¹ Services (ED-001) the municipality provides to the Hartford Public Schools throughout the fiscal year. Therefore, the combined all funds budget for the Hartford Public Schools, including General Fund, Special Funds, and the indirect appropriation for capital costs and In-Kind expenditures, totals \$433,606,451.

¹ In-Kind Services represents payments made by the City of Hartford for goods and services provided to the Board of Education.

General Budget and Special Funds Total: \$416,584,698



State Pass-Through Grants and Hartford's Municipality Support for Education	Hartford's Municipality General Fund	Hartford's Municipality Total Support	
	FY2021	FY2021	
	Adopted	Adopted	
How the State Supports Education (pass-through grant)	\$187,974,890		
How Hartford Supports Education			
Total City Tax Dollars to BOE-Direct Budget	96,038,384	96,038,384	
Capital Improvement Plan (City PAYGO CapEx) Projected		13,820,000	
In-Kind Services (ED-001) FY2021 Projected*		3,201,753	
TOTAL	\$284,013,274	\$113,060,137	

Budget Summary:	FY2019	FY2020	FY2020	FY2021	FY2022
	ACTUAL**	ADOPTED	REVISED	ADOPTED	FORECAST
General Fund	281,242,396	284,013,274	284,013,274	284,013,274	284,013,274
Special Fund	133,824,416	143,253,674	145,652,646	132,571,424	127,268,567
TOTAL	415,066,812	427,266,948	429,665,920	416,584,698	411,281,841

^{*} In-Kind Services represents payments made by the City of Hartford for goods and services provided to the Board of Education.

^{**} City Council Resolution item number 21, dated August 2019, committed \$2.9M of the General Fund fund balance in FY2019 to be used for education services.

Library
Section



Library

Mission Statement:

Hartford Public Library provides free resources that inspire reading, guide learning, and encourage individual exploration.

Significant Features:

The Adopted Budget for FY2021 is \$8,335,687. This reflects an increase of \$134,370 or 1.6% compared to the FY2020 Adopted Budget. The net increase is primarily due to increased hospitalization costs, MERF annual required contribution, employer share of Social Security costs and translation services expense.

Vision:

Critical thinking and multiple literacies are the keys to success in today's society. In a complex landscape of information, people must have strong critical-thinking skills to make the best choices for themselves, their families, and their communities. Critical thinking is predicated on multiple literacies: on the page, on screen, in images, in data, in numbers, in culture, in ideas.

Education is the key to literacy, and public libraries support education for all.

- For adults, public libraries offer support for lifelong learning and skill building.
- For students, public libraries provide valuable reinforcement of classroom learning.
- · For everyone, public libraries offer resources and programming that enrich and inform.

HPL aims to ensure that all Hartford residents have the multiple literacy skills to make informed choices that improve their lives and communities.

Values:

- Literacy is a basic human right.
- A library is more than a repository of resources. It is most effective when staff have the skills and capacity to create relationships with customers.
- A library can increase its impact by tailoring services to fit customers' needs and lives. This is true when thinking about location, language, culture, skills, age level, interests, ability, and experience.
- · Long-term impact comes from in-depth services. Repeated, consistent interaction and genuine relationships are key.
- Everyone has a role in creating a supportive community for learning. At-risk populations are not defined by their needs; they have valuable skills, interests, expertise, and experiences to share.
- Lifelong learners can contribute to a supportive community for learning through donations and volunteerism.

Department Budget Summary:

GENERAL FUND SUMMARY	FY2019	FY2020	FY2020	FY2021	FY2022
	ACTUAL	ADOPTED	REVISED	ADOPTED	FORECAST
000 Hartford Public Library	1,483,334	8,201,317	8,201,317	8,335,687	8,629,584
General Fund Total	1,483,334	8,201,317	8,201,317	8,335,687	8,629,584
Other Funds Total	2,455,531	2,540,484	2,727,089	2,783,327	2,838,993
Grand Total	3,938,865	10,741,801	10,928,406	11,119,014	11,468,577

DEPARTMENT PROGRAMS:

General Library Services

HPL provides free and open access to safe and welcoming environments to support the educational, cultural and civic needs of the communities we serve. To accommodate the diverse needs of our communities, information is available in a wide array of formats and languages. Library locations are open at various times of the day including mornings, afternoons, evenings and weekends. We issue Hartford City IDs on behalf of the City of Hartford at the Downtown, Park and Albany libraries.

Youth and Family Services

Hartford Public Library provides access to high-quality early literacy materials, and assists children, parents and caregivers in language development that supports reading skills. Hartford Public Library provides resources and programming for youth that foster learning for their personal, academic, civic, economic (job/employment), and/or social development. The Library features YOUmedia, an innovative digital learning and experience lab for teens at the Downtown Library and the Albany Library that encourages teens to develop digital and other skills based on their individual interests with the goal of supporting high school completion, continuing education and career planning.

In partnership with Hartford Public Schools, the Library works to help Hartford students read at grade level by grade 3 and support creating a collaborative learning environment for students in school and out. Boundless is a robust and dynamic learning partnership between Hartford Public Library and Hartford Public Schools that offers a unique combination of integrated systems, innovative programs, shared collections and multimedia resources. Boundless offers budget efficiencies in addition to learning benefits. By sharing resources, the Schools and the Library leverage taxpayer dollars and resources to support community educational resources and ensure students and families have access to the tools they need for educational and career success. A first in the country initiative, Boundless@Rawson was launched in early 2019 and embeds a Hartford Public Library employed school media specialist in the Rawson school library to support students, teachers, parents and the community.

Adult Services and Programming

HPL's services are free and open to anyone who walks through its doors. HPL intentionally directs its services to three specific service populations:

- · Educational and skill outcomes for children and youth, for teens/opportunity youth and for lifelong learners
- Specialized services for targeted populations: job seekers, immigrants, adults seeking to improve literacy and referrals for individuals/families
- Civic anchor for civically engaged residents and the broader community

HPL offers service in three modes:

- Direct Service (programs that HPL designs, plans, and implements)
- Partnerships and Collaborations (programs that HPL designs, plans, and implements in equal partnership with another agency)
- Venue (programs implemented by other agencies at an HPL location)

The American Place (TAP) at Hartford Public Library welcomes adults seeking to improve their language skills, pursue a GED or other educational/vocational goal, or obtain career and skill development assistance, and facilitates the transition of immigrants and refugees into their new home city. TAP promotes Hartford's shared civic values and its vibrant cultural multiplicity. Services include classes, self-study resources and reading materials to acquire basic literacy skills so that they can participate successfully in jobs, family and community life. The Library connects adults to educational opportunities and resources that foster lifelong learning for their personal, academic, civic, economic (job/employment), and/or social development. Adults can increase their knowledge and skills in critical areas, such as: job and career development; personal finance; technology equipment and software; small business and non-profit development. Also, Adult Services fosters civic engagement through U.S. history/civic classes, community forums, and citizenship classes. HPL maintains workforce development partnerships with Billings Forge and Capital Workforce Partners.

- Legal Services: HPL is recognized by the U.S. Department of Justice, Board of Immigration Appeals to provide legal advice and representation by accredited staff in matters before United States Citizenship and Immigration Services.
- Education: HPL provides free English language, Spanish language and citizenship classes as well as independent study resources for individuals unable to attend class.
- Cultural Navigators: TAP recruits and trains volunteers to offer mentoring and tutoring to new immigrant arrival families.
- Career Pathways: residents can earn ServSafe, food handling, Guard Card, and other job-specific certificates through HPL sponsored free classes.

Hartford History Center and ArtWalk

The Hartford History Center is an archive and museum featuring objects, books, artworks and digital repositories covering three centuries of Hartford history, functioning as Hartford's unique historical society. These extraordinary collections are not only available to the public, they serve as the source for a broad and multicultural spectrum of programs related to heritage, the arts, culture, self-identity, and human knowledge.

ArtWalk, a premier public gallery space, features local artists and showcases HHC collections and offers engaging programming to connect our community with arts, culture and history in new and ever-evolving ways.

Information Technology Services

Hartford Public Library provides equal access to current and emerging technologies so that users have the means to participate, compete, and prosper in our community and the digital society. Over 200 computers with access to the internet were available to the citizens of Hartford throughout the entire library system, and 24-hour Wi-Fi is available at all library locations. Various training programs and ongoing staff support at library locations help our citizens develop digital skills.

Key Performance Measures	FY2017	FY2018	FY2019	FY2020	FY2020	FY2021
	Actual	Actual	Actual	Adopted	Projected	Estimated
General Library Services	1	'	'			
# Annual Service Hours	16,773	16,074	15,296	15,275	15,885	15,885
# Library Visits	860,561	822,199	837,949	846,864	835,000	835,000
# Registered Resident Borrowers	63,977	60,327	64,440	61,000	61,000	61,000
% of Residents with Library Cards	52%	49%	50%	49%	50%	50%
# Internet Computers	211	314	206	350	206	242
# Internet Computer Sessions	145,665	151,131	134,222	206,018	118,116	120,478
# Wi-Fi	N/A	69,762	78,376	N/A	78,000	79,159
# Reference Transactions	113,613	107,977	97,774	184,688	86,096	90,000
# Circulation Total	355,919	293,372	383,528	284,422	379,693	387,363
Programming		·				
# Total Children's Programs	3,011	2,981	2,333	3,130	2,162	2,300
# Children's Program Attendance	56,513	63,708	46,398	57,975	45,500	45,532
# Young Adult Programs	835	774	1,042	843	921	921
# Young Adult Program Attendance	5,886	6,870	8,958	8,000	8,792	8,792
# Adult Programs	637	1,710	1,713	2,000	1,420	1,600
# Adult Program Attendance	18,081	36,982	38,321	38,000	40,000	40,000
# Total All Programs	4,483	5,465	5,088	5,973	5,000	5,100
# Total All Program Attendance	80,480	107,560	93,677	103,975	94,292	94,292
Collections						
# Adult Print Material	201,763	156,598	139,792	188,637	171,831	171,831
# Young Adult Print Material	14,663	14,529	13,774	15,119	14,364	14,364
# Juvenile Print Material	77,144	84,316	78,007	92,398	86,089	86,089
# Number of Serial Subscriptions	228	214	236	279	236	236
# Total Print Collection	293,798	255,657	231,809	296,433	272,585	272,585
# Physical Audio Collection	19,602	16,986	15,064	14,000	12,078	12,078
# Physical Visual Materials Collection	44,029	40,420	39,209	39,741	39,741	39,741
# Databases (including research IT CT)	49	53	59	55	61	61
# Other Physical Non-Print Items Held	202	282	359	250	327	327
# Total Physical Non-Print Collection	63,833	57,688	54,632	53,991	53,991	53,991
# Total Physical Collection (Print & Non- Print)	357,631	313,345	286,441	350,424	326,576	326,576



Capital Budget Section



FY2021 CAPITAL IMPROVEMENT PLAN

Presented in this section are the essential capital needs that comprise the Capital Improvement Plan (CIP). The City's CIP maintains and preserves critical infrastructure such as: streets, sidewalks and bridges, educational facilities, municipal facilities, parks, levies and public safety structures and equipment. A closer look at the City's capital infrastructure will reveal an extensive network of assets requiring careful consideration to balance priorities.

The City's fiscal reality creates limitations on its ability to fund CIP projects. More projects are requested each year than are possible to financially support and the total number of accepted projects represents only a portion of the total projects submitted. Though the CIP has been reduced, this must continue in order to operate within the City's financial constraints. In FY2017, the City drastically reduced its CIP program and committed to living within the remaining bond funds it had available. Since FY2019, the City has operated within a reduced program that is funded solely from the City's General Fund using a pay-as-you-go (PAYGO) capital expense model. School construction grant reimbursements are being actively pursued as part of the overall strategy to fund CIP, with particular attention being paid to obtain old school construction reimbursements. The FY2021 CIP will continue to be entirely funded on a PAYGO basis and does not include the issuance of new debt.

Accepted projects in the FY2021 CIP were vetted to ensure that they are consistent with the City's goals and to maintain fiscal responsibility. Four (4) main criteria were considered for all projects: investments that preserve the City's existing capital assets; items of criticality that present a material risk if not funded; projects that are essential to government functions or enhancing quality of life; and projects that prioritize health and safety.

The City will maintain a lean CIP and demonstrate continued fiscal prudence. Existing authorizations will be utilized for projects that currently are underway and new authorizations will be limited to those that are required and can be afforded. The total authorization requested for FY2021 is \$37.0 million. This total includes additional funds from State and federal sources that will contribute to certain projects. The City's CIP anticipates a net cash flow of \$35.4 million, which includes spending that did not occur in the prior fiscal year, projects and funding previously authorized, and new authorizations. Projects will be subject to available funding and out-year forecasts may be reduced as funding adequacy changes.

GENERAL INFORMATION

I. What is the Capital Improvement Plan?

The CIP is a multi-year plan that is used to coordinate the annual authorization and timing of major public improvements for the City of Hartford. It contains a comprehensive list of all capital projects proposed for the ensuing fiscal year and four planned fiscal years thereafter and is influenced by the recommendation of the Planning & Zoning Commission and City staff. The Planning & Zoning Commission regulates certain land use applications made to the City and its decisions on these applications are informed by the City's Plan of Conservation and Development and its zoning regulations. In addition, the Planning & Zoning Commission recommends the annual Capital Improvement Plan to the Mayor and approves updates to the Plan of Conservation and Development. The CIP identifies each proposed project and presents a description, cost estimate, method of financing and implementation schedule. The CIP constitutes a rational plan for preserving, as well as adding to, the capital assets of the City.

II. What are Capital Assets and Capital Projects?

Capital assets are tangible and intangible assets of significant value having a useful life that extends beyond one year. The capital assets included in the accounting system are land, buildings, land improvements, infrastructure, furniture and equipment, rolling stock, leasehold improvements and intangible assets.

Capital projects are undertaken to construct, improve, preserve or acquire capital assets. Examples of capital projects include land acquisitions, construction or major improvements to public facilities, road construction, and the acquisition of large equipment. Equipment acquisitions are not typically considered capital projects unless they are for new facilities or major investments costing more than \$50,000. The combination of all general government and the BOE capital projects constitutes the *City of Hartford's Capital Improvement Plan*.

III. Why do we need a CIP?

The CIP provides a means of coordinating and centralizing the capital project requests of various units and agencies, thus eliminating wasteful overlap, duplication and delay. It focuses attention on items of criticality and material risk while ensuring Hartford maintains its financial capability by comprehensively considering not only which capital projects Hartford needs but, equally as important, which it can afford. Additionally, the development process allows time for the study of projects, encourages public discussion of proposed undertakings, and provides our citizenry with the opportunity to provide input, advice and recommendations with respect to proposed projects and expenditures.

IV. How are Capital Projects financed?

An annual appropriation typically is included in the General Fund budget for capital expenditures as one of several funding sources to finance select capital projects. Other financing sources for Hartford's capital projects include State and federal grants, corporate donations and capital outlay funds. Historically, the single largest source of financing for capital projects has been borrowing through the issuance of general obligation bonds. Issuing debt allows the City to acquire costly assets or fund construction projects by spreading the cost over their useful life. In addition, debt allows current and future beneficiaries to share the cost of long-term capital improvements such as new open space, schools or roads that they will utilize. All borrowing is done in accordance with the City Charter and applicable federal and State laws and regulations.

As a Tier 3 municipality under State Municipal Accountability Review Board oversight, the City has developed a Municipal Recovery Plan and will be monitored periodically. The City will submit monthly financial reports to demonstrate its ability to maintain fiscal balance.

Under the City's Municipal Recovery Plan, the City does not intend to issue any new debt for FY2021-FY2025 and has shifted to a PAYGO capital expenditure model funded primarily by general revenues, estimated school construction reimbursements, and pledged funds from corporate partners. Planned CIP expenditures will be subject to available funds.

V. How is the CIP developed?

The CIP is developed through a collaborative process involving community groups, boards and commissions, City technical staff and elected officials. City technical staff work with residents and officials to develop a long-term plan for addressing capital needs that will benefit Hartford residents. The CIP is then reviewed by various boards and commissions, submitted to the Mayor for consideration and recommendation, and finally approved by the Court of Common Council ("City Council"). This blend of unique perspectives promotes a plan that is both broad in community perspective and sound in technical expertise.

Proposed projects are prioritized based on criteria such as health and safety factors, legal obligations and mandates, fiscal impact, environmental impact, community economic effects, and aesthetic and social effects on the quality of life and character of the City. Special attention is paid to projects that focus on items of criticality and material risk. Projects are also examined in terms of their relationship to other current projects, and the Plan of Conservation and Development, and their compatibility with City goals and objectives. The prioritization of projects first occurs at the staff level, then again during the Mayor and City Council review and public comment period. Listed below is an outline of the steps that are followed in the preparation of the Capital Improvement Plan.

- · In January, the Mayor's technical staff asks department heads to submit proposals for capital projects for the next five years.
- · In February, projects are reviewed and information is organized into a draft CIP for the Mayor's review.
- · In February/March, the draft CIP is submitted by the Mayor to the Planning & Zoning Commission for review and comment.
- · In April, City and BOE projects are recommended by the Mayor to the City Council and a public hearing is held.
- The City Council reviews, amends as necessary, and approves the CIP in May and adopts the funding ordinances.

VI. Why must the CIP be continually updated?

The CIP must be annually reviewed to ensure its effectiveness as a flexible, mid-range strategic plan that links the annual budget with the more static long-term Plan of Conservation and Development. Each year, the City Council reviews the capital projects recommended by the Mayor through the CIP development process and decides which projects will actually receive spending authorization in the coming fiscal year. Those projects identified in years 2-5 of the plan are acknowledged on a planning basis only and do not receive spending authorization until they are approved by the City Council in accordance with the City Charter. In this respect, the CIP can be thought of as a "rolling" process because plan years 2-5 roll forward with each annual budget.

However, it is important to note that each project contained in the CIP must be adopted each subsequent year and as priorities and monetary constraints change, project timing may be adjusted or even eliminated from the plan. The comprehensive annual review is critical to maintaining fiscal responsibility as well as ensuring the safety, education, and welfare of Hartford residents.

Part I Statistical and Financial Information

STATISTICAL AND FINANCIAL INFORMATION

As a foundation for reviewing the CIP, it is important to note some of the factors that impact Hartford's capital needs and ability to finance proposed improvements. Statistical and financial factors must be reviewed so that proposed projects may be placed into an overall City of Hartford context. However, statistical and financial information can be challenging to understand and its direct relationship to the CIP unclear. We have included additional background information.

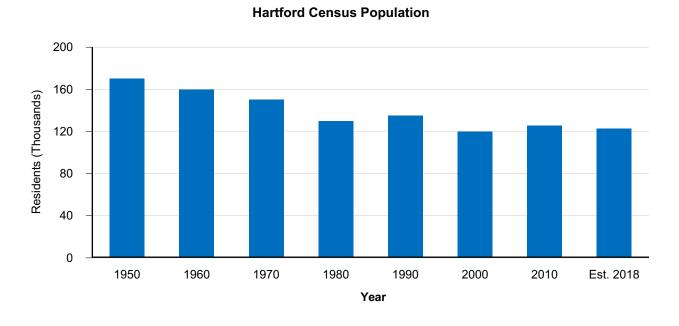
As an example, a private citizen would ask several questions before undertaking a large personal expenditure such as purchasing or renovating a home, buying a new vehicle or even building a swimming pool. These decisions have far-reaching financial and standard-of-living implications and require thoughtful consideration. Information is required about factors that influence decisions such as ability to responsibly finance the project and afford the payment. One would need knowledge of current and past income patterns, savings and information on the level and status of existing obligations. The ultimate objective of the process is to responsibly balance all critical needs against financial constraints, understanding that collective needs are greater than the ability to fund.

The following pages analyze trends in Hartford's growth, its past and present revenue and debt service expenditure patterns, and its approach to the management of long-term debt. These figures afford an insight into Hartford's financial and demographic trends that can be used as a measure of the City's fiscal responsibility and its ability to satisfy and afford its capital needs. As the City attempts to balance its requirement to maintain its infrastructure and enhance its neighborhoods within its limited resources, this statistical section provides contextual information that supports the management of the City's CIP.

POPULATION TRENDS

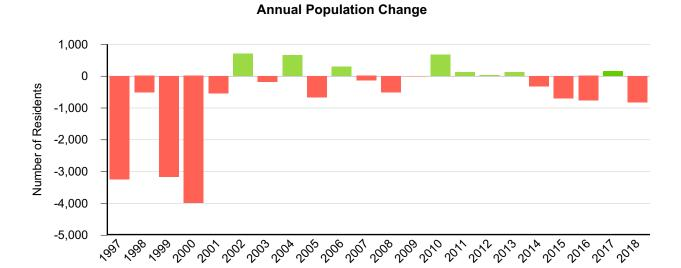
Hartford's population declined during the last half of the 20th century. In 2002, Hartford's annual population decline trend ended, signaling a change in the historical shift from urban to suburban living. However, new growth also impacts Hartford's capital demands, requiring continued improvement and expansion of the City's infrastructure and other capital assets.

Hartford Census Population: Census data shows a consistent decline in population during the last half of the 20th century.



Source: U.S. Census Bureau

Annual Population Change: Annual population change data shows an annual trend of declining population from 1999 to 2001. From 2002 to 2013 population fluctuated, and from 2014 to 2018 it mostly declined.

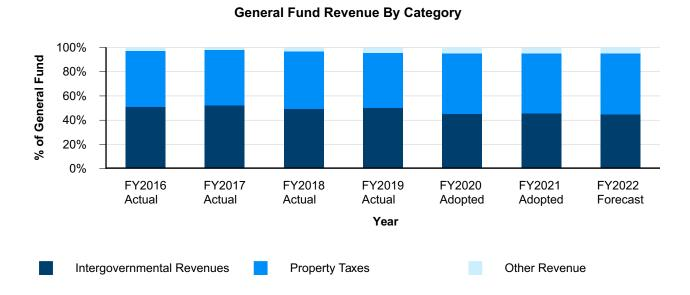


Source: Connecticut State Department of Public Health

REVENUES

Historically, tax (real estate, personal property, and motor vehicle) revenues and intergovernmental (federal and State) revenues have provided approximately 96% of the General Fund operating budget each fiscal year. The remaining 4% of General Fund revenues are derived from licenses and permits, fines, forfeits and penalties, revenue from money and property, charges for services, reimbursements, other revenues and other financing sources.

The Adopted Budget for revenues for fiscal year 2021 totals \$567,758,310 and will be financed from tax revenue of \$281,967,014 and non-tax revenue of \$285,791,296. Tax revenue includes the current year taxes of \$272,347,014. The estimated October 1, 2019 taxable Grand List prepared by the City Assessor in accordance with Connecticut General Statutes is \$4,057,947,303. An estimated collection rate of 95.96% will require a tax levy of 74.29 mills, or \$74.29 on each \$1,000 of assessed value. At this collection rate of 95.96%, the value of a mill is approximately \$3,894,006.



For Intergovernmental Revenues, FY2018 Actual State Contract Assistance (\$11.9 million) and Restructuring Funding (\$20.0 million), and FY2019 Actual State Contract Assistance (\$48.6 million), are included above. The State's Contract Assistance amounts for FY2020 and FY2021 are not reflected in the budgeted amount above.

NET TAXABLE GRAND LIST

Hartford's Grand List of all taxable property is vital to the success of CIP because property tax revenues are the primary source of income used in funding CIP. Growth of the Grand List is important to support the critical needs of capital infrastructure.

Hartford's Grand List of all taxable property had grown from the \$3.5 billion total Net Taxable Grand List in 2004 (FY2006) to an estimated \$4.06 billion in the 2019 Grand List (FY2021) before adjustments by the Board of Assessment Appeals. The 2019 Grand List represented a 0.69% increase from the estimated 2018 Grand List amount of \$4.03 billion. Almost all of the growth in the Grand List can be attributed to growth in business personal property assessments supplemented by an increase in personal property assessments. The residential assessment ratio continues to remain at 35% of fair market value.

Grand List History \$4.2 \$4.0 Billions \$3.8 \$3.6 \$3.4 \$3.2 2005 2010 2013 2007 2000 2017 2012 2014 2015 2016 2017 2018 2010 2000 2008 **Grand List**

* Revaluation

DEBT SERVICE

The City's legal debt limit is based upon its tax collections for the most recently completed fiscal year, including interest and lien fees as well as tax relief for the elderly. For FY2019, Hartford's base for establishing its debt limit was \$280,869,000. State law establishes various debt percentage limitations based on the purposes for which the debt is issued. The following limitations are currently in effect: (1) General Purpose, 2.25 times the base, (2) Schools, 4.50 times the base; (3) Sewer, 3.75 times the base; (4) Urban Renewal, 3.25 times the base; (5) Pension Funding, 3.00 times the base. At the end of FY2018, the City's total direct and overlapping indebtedness totaled \$839,220,000 and amounted to 17.8% of the total legal debt limitation.

CONTRACT ASSISTANCE, MUNICIPAL OVERSIGHT AND LONG-TERM FINANCIAL PLANNING

Over the past three years, the City has had a significant focus on achieving long-term fiscal sustainability with particular focus on the cost drivers of debt service, pension costs, healthcare and labor costs, coupled with the fact that approximately 50% of property in the City is not taxable. In December 2017, the City of Hartford requested Tier 3 designation under the Municipal Accountability Review Board (MARB) in order to access additional tools in achieving long-term fiscal sustainability in exchange for significant accountability and oversight. The City was approved as a Tier 3 municipality in 2018. As a Tier 3 municipality under MARB oversight, the City of Hartford is required to submit and present at a public meeting monthly financial reports to ensure the City is operating with fiscal diligence in conformity with the annual budget and broader financial plan. The City's General Fund Recommended Budget for the upcoming fiscal year must be reviewed by the MARB on an annual basis and the revenue assumptions must be approved by the MARB. Any tentative union agreements must also be reviewed by the MARB.

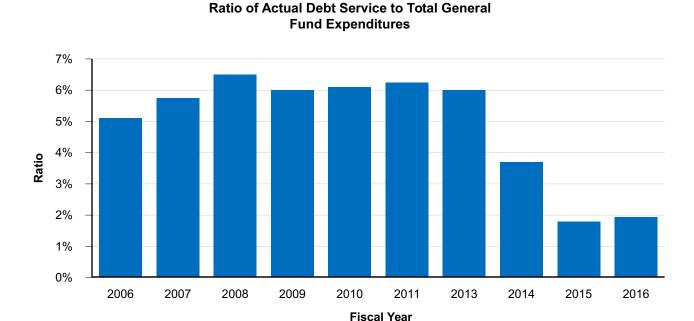
In March 2018, the City entered into a contract assistance agreement with the State of Connecticut under which the State will make debt service payments for the City on its outstanding general obligation debt, totaling approximately \$540 million in principal, until such debt was retired. This agreement is backed by the full faith and credit of the State of Connecticut. As part of this agreement, the City of Hartford is subject to considerable financial oversight and is precluded from accessing the bond market for at least the next five years. There are also limitations on the issuance of new debt for a ten-year period following the end of MARB oversight. Under the contract assistance agreement, the City must fully fund the Municipal Employee Retirement Fund (MERF) actuarially determined employer

contribution (ADEC) and is precluded from accumulating General Fund operating deficits above 1% or more per the most recently completed fiscal year's independent audit. The City is also precluded from having an operating General Fund deficit that is 1.5% or greater of average General Fund revenue over two consecutive years, or having a cumulative unassigned fund balance deficit of 1.5% or more. Lack of compliance with such requirements would trigger a default, thus placing the City in Tier 4 full oversight.

The City of Hartford provided a 5-year Municipal Recovery Plan to the MARB in March 2018, which identified revenue and expenditure assumptions, contract assistance for debt service, labor concessions, economic development goals and initiatives to generate Grand List growth, as well as revenue and expenditure initiatives. This Plan provided a pathway to fiscal balance, and required the City to shift to a pay-as-you-go Capital Improvement Program, whereby the capital expenditure program is funded primarily from the General Fund. The City also is required to submit an updated Five-Year Financial Forecast annually in concert with the Mayor's Recommended General Fund Budget. The Plan was reviewed in detail by the full MARB and a subcommittee thereof and approved in June 2018.

DEBT MANAGEMENT

As of the end of FY2020, the City will have approximately \$649 million in aggregate outstanding debt service (principal and interest) for general obligation (GO) bonds, excluding Hartford Stadium Authority Revenue Bonds. As authorized in PA 17-2, the State assumes the responsibility for paying the City's annual debt service payments for all general obligation debt. As part of the City's municipal recovery plan, no new debt will be issued for FY2021-FY2025 and the City has established a PAYGO capital expenditure model. It is assumed that the City will manage its CIP to meet basic City infrastructure needs on a PAYGO basis for FY2021-FY2025.



Part II Adopted Capital Improvement Plan

FY2021 CIP

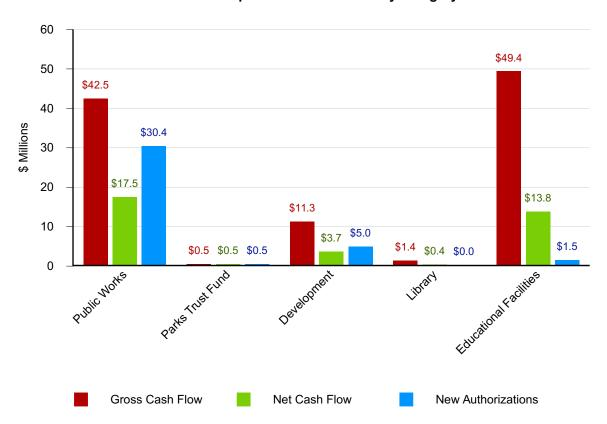
The City intends to manage its Capital Improvement Program (CIP) to meet basic municipal infrastructure needs on a PAYGO basis for fiscal years 2021-2025, without issuing new debt. The total expenditures planned (net cash flow CIP spend) for the FY2021 Capital Improvement Program are approximately \$35.4 million in FY2021. Anticipated expenditures of \$35.4 million are subject to change based on final available funding.

Source of Revenue	Amount
GF Capital Investment Reserve	\$10,635,764
School Construction Reimbursements & Other	\$24,777,077
Total FY2021	\$35,412,841

The FY2021 Capital Improvement Program includes new authorizations and a cash flow spending plan for existing and new authorizations. New authorizations represent the total project cost requested after prior year authorizations have been accounted for. For the FY2021 anticipated CIP, new authorizations total \$37.0 million. New authorizations requested and approved in FY2021 will not necessarily be expended in the current year; the timing of expenditures depends upon project schedules.

Gross cash flow represents the total cost of each project for FY2021 prior to any reimbursements scheduled to occur in FY2021. For the FY2021 anticipated CIP, the gross cash flow amounts to \$103 million. Net cash flow represents the gross cash flow minus anticipated reimbursements or contributions from other funding sources to be received in FY2021. For the FY2021 anticipated CIP, the net cash flow amounts to \$35.4 million, which represents the CIP expenditures that will be funded on a pay-as-you-go basis.

FY2021 Anticipated CIP Cash Flows by Category



CITY OF HARTFORD FY2021 - FY2025 CAPITAL IMPROVEMENT PLAN

Projects listed in the tables shown in pages 33-10 thru 33-13 have assigned net FY2021 cashflow and/or assigned authorization(s) in FY2021 - FY2025. Single-page project summaries are provided after these pages for only the projects with assigned authorization(s) in FY2021.

		AUTHORIZATION					
	NET FY2021	FY2021	FY2022	FY2023	FY2024	FY2025	TOTAL
Educational Facilities	CASHFLOW	ADOPTED	PROJ	PROJ	PROJ	PROJ	FIVE YEAR
Martin Luther King School	11,880,000	0	0	0	0	0	0
Board Of Education Relocation	440,000	0	0	0	0	0	0
Bulkeley High School Renovation	0	0	14,945,000	32,800,000	74,160,000	8,690,000	130,595,000
Burns Latino Studies	0	0	20,114,000	12,391,230	2,334,230	0	34,839,460
Masonry And Brick Repointing	300,000	300,000	0	0	0	0	300,000
Roof Replacement - Sports Medical Science Academy	1,200,000	1,200,000	0	0	0	0	1,200,000
Betances Early Reading Lab School	0	0	1,780,000	8,900,000	10,949,187	17,408,752	39,037,939
Kennelly Elementary School	0	0	1,780,000	8,900,000	11,369,967	22,858,526	44,908,493
Wish Elementary School	0	0	1,780,000	8,900,000	11,288,321	23,235,703	45,204,024
Roof Replacement	0	0	2,800,000	0	0	0	2,800,000
Vehicle Replacement	0	0	300,000	0	0	0	300,000
Parkville School	0	0	0	1,780,000	8,900,000	8,900,000	19,580,000
McDonough Middle School	0	0	0	1,780,000	8,900,000	8,900,000	19,580,000
Moylan Elementary	0	0	0	1,780,000	8,900,000	8,900,000	19,580,000
Building Improvements	0	0	0	400,000	0	0	400,000
Parking Lot Improvements	0	0	0	400,000	0	0	400,000
Energy Efficiency Upgrades	0	0	0	500,000	0	0	500,000
Moylan Magnet Montessori	0	0	0	1,780,000	8,900,000	8,900,000	19,580,000
S.A.N.D. School	0	0	0	1,780,000	8,900,000	8,900,000	19,580,000
Sanchez Elementary	0	0	0	1,780,000	8,900,000	8,900,000	19,580,000
Carpet Replacement	0	0	0	0	250,000	0	250,000
Elevator Hydraulics	0	0	0	0	250,000	0	250,000
Asbestos Abatement	0	0	0	0	500,000	0	500,000
Playscapes & Resurfacing	0	0	0	0	375,000	0	375,000
Hartford Public High Parking Lot	0	0	0	0	0	1,000,000	1,000,000
Subtotal:	13,820,000	1,500,000	43,499,000	83,871,230	164,876,705	126,592,981	420,339,916

CITY OF HARTFORD FY2021 - FY2025 CAPITAL IMPROVEMENT PLAN

		AUTHORIZATION					
	NET FY2021	FY2021	FY2022	FY2023	FY2024	FY2025	TOTAL
Development	CASHFLOW	ADOPTED	PROJ	PROJ	PROJ	PROJ	FIVE YEAR
Parkville Environmental Development Project	250,000	250,000	500,000	0	0	0	750,000
Acquisition Of Blighted Properties	300,000	300,000	300,000	300,000	100,000	0	1,000,000
Bicycle and Pedestrian Safety Improvements	500,000	500,000	50,000	500,000	0	0	1,050,000
Sigourney / Homestead Remediation	347,000	600,000	500,000	500,000	0	0	1,600,000
Bartholomew Avenue Streetscape Phase II	1,000,000	1,000,000	0	0	0	0	1,000,000
Emergency Demolition	500,000	0	100,000	100,000	100,000	100,000	400,000
Redevelopment, Planning and Economic Development	600,000	0	500,000	500,000	500,000	500,000	2,000,000
State And Federal Grant Match	150,000	0	250,000	250,000	250,000	250,000	1,000,000
175 Maher Street	0	0	500,000	0	0	0	500,000
Citywide Façade Improvement	0	0	250,000	250,000	0	0	500,000
Farmington Avenue Streetscape	0	2,350,000	2,350,000	0	0	0	4,700,000
Housing Subsidy	0	0	250,000	250,000	250,000	250,000	1,000,000
Main Street Streetscape	0	0	400,000	0	0	0	400,000
Riverfront Park Walk And Bike Path	0	0	500,000	0	0	0	500,000
Hartford Decides	40,000	40,000	0	0	0	0	40,000
Subtotal:	3,687,000	5,040,000	6,450,000	2,650,000	1,200,000	1,100,000	16,440,000

			AUTHORIZATION				
	NET FY2021	FY2021	FY2022	FY2023	FY2024	FY2025	TOTAL
Library	CASHFLOW	ADOPTED	PROJ	PROJ	PROJ	PROJ	FIVE YEAR
Library Renovation	400,000	0	0	0	100,000	0	100,000
Subtotal:	400,000	0	0	0	100,000	0	100,000

33-17

CITY OF HARTFORD FY2021 - FY2025 CAPITAL IMPROVEMENT PLAN

		AUTHORIZATION					
	NET FY2021	FY2021	FY2022	FY2023	FY2024	FY2025	TOTAL
Public Works	CASHFLOW	ADOPTED	PROJ	PROJ	PROJ	PROJ	FIVE YEAR
Traffic Signalization	2,329,110	9,431,589	3,628,235	0	0	0	13,059,824
Underground Storage Tank Replacement - Various Locations	200,000	200,000	150,000	1,000,000	800,000	200,000	2,350,000
Managed Pavement Maintenance	3,000,000	3,000,000	3,000,000	3,000,000	3,000,000	3,000,000	15,000,000
Municipal Facilities Renovations	1,250,000	2,250,000	1,250,000	1,250,000	1,250,000	1,250,000	7,250,000
Neighborhood Environmental Improvements - Trees	500,000	38,503	305,000	405,000	505,000	505,000	1,758,503
Sidewalk Replacement	250,000	250,000	1,250,000	1,250,000	1,250,000	1,250,000	5,250,000
Streetlight Poles And Fixtures (Subrogation)	200,000	200,000	200,000	200,000	200,000	200,000	1,000,000
Metzner Center	330,000	26,375	0	0	0	0	26,375
Coltsville Phase II	359,278	2,616,000	1,108,000	0	0	0	3,724,000
Colt Park	661,500	2,402,000	0	0	0	0	2,402,000
McKinney Shelter	50,000	550,000	500,000	1,150,000	0	0	2,200,000
Firehouse #11	1,400,000	495,215	0	0	0	0	495,215
Columbus Ave Pedestrian Bridge Repair Project	515,000	215,000	0	0	0	0	215,000
Bushnell Park Pump House Gallery Improvements	77,611	114,187	670,000	0	0	0	784,187
Truck Scale House	50,000	50,000	500,000	0	0	0	550,000
Albany Ave Mini Park	0	30,000	1,470,000	0	0	0	1,500,000
HPSC Lockers	30,000	30,000	0	0	0	0	30,000
Emergency Generators	25,000	25,000	400,000	0	0	0	425,000
Citywide Roof Replacement	352,804	0	1,554,000	1,554,000	770,500	493,400	4,371,900
Learning Corridor Security Upgrades	0	0	750,000	0	0	0	750,000
HPD Firing Range Facilities Upgrade	0	0	250,000	0	0	0	250,000
Citywide ADA Improvements - Buildings And Sidewalks	3,633,799	2,594,263	1,191,345	1,191,345	1,291,345	1,191,345	7,459,643
Three Avenues - Southend	0	950,000	2,250,000	0	0	0	3,200,000
Flood Control	1,916,538	0	2,321,233	1,145,000	2,278,000	3,269,000	9,013,233
DECD Sidewalk Grant - Park Street	0	1,850,000					1,850,000
DECD Sidewalk Grant Citywide	0	3,000,000					3,000,000
Bridge Maintenance and Repair	0	0	1,100,000	600,000	500,000	500,000	2,700,000
Refuse Carts	200,000	106,080	200,000	200,000	200,000	200,000	906,080
Underground Storage Tank Replacement - Firehouse #14	175,200	0	0	0	0	0	0
Subtotal:	17,505,840	30,424,212	24,047,813	12,945,345	12,044,845	12,058,745	91,520,960

CITY OF HARTFORD FY2021 - FY2025 CAPITAL IMPROVEMENT PLAN

			AUTHORIZATION				
	NET FY2021	FY2021	FY2022	FY2023	FY2024	FY2025	TOTAL
Total	CASHFLOW	ADOPTED	PROJ	PROJ	PROJ	PROJ	FIVE YEAR
Total:	35,412,840	36,964,212	73,996,813	99,466,575	178,221,550	139,751,726	528,400,876
Less: LoCIP Reimbursable	(4,340,947)	(1,800,000)	(2,000,000)	(2,000,000)	(2,000,000)	(2,000,000)	(9,800,000)
Educational Reimbursements	(12,970,000)	(12,970,000)	(3,211,500)	(2,788,500)	(5,000,000)	(6,334,471)	(30,304,471)
Net Cost	18,101,893	22,194,212	68,785,313	94,678,075	171,221,550	131,417,255	488,296,405

CITY OF HARTFORD FY2021 PARKS TRUST FUND

			AUTHORIZATION				
	Anticipated	FY2021	FY2022	FY2023	FY2024	FY2025	TOTAL
Hartford Parks Trust Fund Priority List	Project Cost	ADOPTED	PROJ	PROJ	PROJ	PROJ	FIVE YEAR
Sidewalks - Elizabeth, Colt and Sigourney	17,845	0	0	0	0	0	0
Lighting and Sidewalks - Bushnell East & West	905,264	0	0	0	0	0	0
Pope Park Baseball Field	124	0	0	0	0	0	0
Goodwin Park Tennis Courts	74,700	0	0	0	0	0	0
Pond Dredging - Goodwin, Pope, Bushnell	1,652	0	0	0	0	0	0
Goodwin Park Golf Course Irrigation	1,392,070	0	0	0	0	0	0
Tree Fines & Replacement	210,000	0	0	0	0	0	0
Colt Park Master Plan	258,750	0	0	0	0	0	0
Colt Park Phase I	471,000	471,000	0	0	0	0	471,000
Forest Sustainability	100,000	0	0	0	0	0	0
Subtotal:	3,431,405	471,000	0	0	0	0	471,000

Part III Capital Improvement Plan Project Detail

Project Information Highlights

The FY2021 Adopted CIP provides projects with support from the City's General Fund, State grants, and other financial sources. Financial information for projects can be found throughout the CIP and in the sections listed below:

- Adopted Capital Improvement Plan: Lists the projects included in the FY2021 Adopted Budget. Includes a five-year outlook for authorizations and one year of anticipated net cash flow.
- Capital Improvement Program Project Detail: Projects shown in the five-year outlook with new authorizations are listed individually with a detailed financial breakdown including historical spending, if applicable.

Each adopted project with new authorizations in the five-year plan has an individual project information page. The definitions and descriptions below are provided as a guide to understanding the individual project pages. For each project, the following information is included:

Project Title: Provides a descriptive name for the project.

Department: Notes the City department that will function as the project manager.

Location: Identifies the location of the project.

Operating Impact: Notes possible impact on operating budget and services.

* **Reduce:** The project will reduce operating costs.

* **Negligible:**The project will generate less than \$5,000 per year in increased operating expenditures.

* **Minimal:**The project will generate between \$5,000 and \$50,000 per year in increased operating

expenditures.

* Moderate: The project will generate between \$50,001 and \$100,000 per year in increased operating

expenditures.

* **High:** The project will generate \$100,001 or more per year in increased operating expenditures.

Type of Impact: Identifies the type of operating expense impact.

* T: Technology

* M: Maintenance

* U: Utilities

* A: All

Project Description: Provides an informative description of the project.

* Financial Summary: The financial summary provides detailed information on the amounts appropriated for

the project, including the following:

* FY2021 Adopted: Reflects the amount adopted for the next fiscal year.

* FY2022-FY2025 Projected: Reflects planned amounts for the project in upcoming fiscal years.

Financial Activity: States financial activity incurred through April 21, 2020.

* Total Authorizations: Reflects the total amount previously appropriated for the project.

* Total Expenditures: Reflects the sum total amount of expenses and total amount of encumbered funds for

the project.

* Remaining Authorizations: Reflects Total Authorizations less Total Expenditures for the project.

Munis Project Numbers: The financial account the City uses to track project activity.

FY2021 Anticipated Cash Flow: The amount of net cash flow anticipated in FY2021 for this project as a portion of the

total anticipated net cash flow for all projects in the same category.

Educational Facilities



MASONRY AND BRICK REPOINTING



Department: Board of Education

Location: Citywide

Operating Impact: Minimal

Type of Impact: A


Project Description: Repair and replace damaged area.

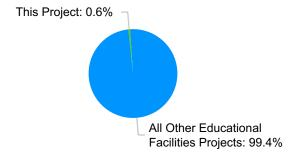
FINANCIAL SUMMARY

FY2021	FY2022	FY2023	FY2024	FY2025	Total
Adopted	Projected	Projected	Projected	Projected	Five Year
\$300,000	\$0	\$0	\$0	\$0	\$300,000

Financial Activity	As of 04/21/2020
Total Authorizations	\$300,000
Total Expenditures	\$0
Remaining Authorizations	\$0

Munis Project Numbers:	TBD







ROOF REPLACEMENT - SPORTS MEDICAL SCIENCE ACADEMY



Department: Board of Education Location: 280 Huyshope Ave

Operating Impact: Minimal Type of Impact: A


Project Description: Repair and replace damaged area.

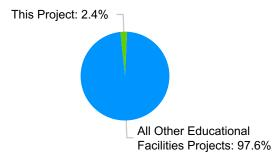
FINANCIAL SUMMARY

FY2021	FY2022	FY2023	FY2024	FY2025	Total
Adopted	Projected	Projected	Projected	Projected	Five Year
\$1,200,000	\$0	\$0	\$0	\$0	\$1,200,000

Financial Activity	As of 04/21/2020
Total Authorizations	\$1,200,000
Total Expenditures	\$0
Remaining Authorizations	\$0

Munis Project Numbers:	TBD





Development



FARMINGTON AVENUE STREETSCAPE



Department: Development Services **Location:** Farmington Avenue

Operating Impact: Negligible

Type of Impact: N/A

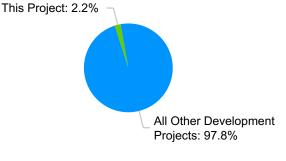
Project Description: Streetscape improvements along Farmington Avenue, including sidewalks, decorative pavers, decorative lighting, benches, center median island, street signage, access management, landscaping and other amenities. Traffic measures, if applicable.

FINANCIAL SUMMARY

FY2021	FY2022	FY2023	FY2024	FY2025	Total
Adopted	Projected	Projected	Projected	Projected	Five Year
\$2,350,000	\$2,350,000	\$0	\$0	\$0	\$4,700,000

Financial Activity	As of 04/21/2020
Total Authorizations	\$2,350,000
Total Expenditures	\$0
Remaining Authorizations	\$0

Munis Project Numbers:	TBD





HARTFORD DECIDES





Department: Development Services

Location: Hartford Decides

Operating Impact: Negligible

Type of Impact: N/A

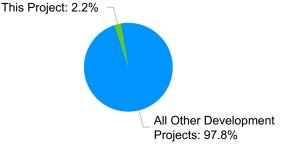
Project Description: Participatory Budgeting (PB) is a democratic process in which community members decide how to spend part of a public budget. PB builds real power over real money. The basics of a participatory budgeting process are: (1) government allocates an amount of funds; (2) residents brainstorm spending ideas and priorities; (3) volunteer delegates develop proposals based on the ideas; (4) residents vote on the proposals; and (5) the top projects are implemented.

FINANCIAL SUMMARY

ı	FY2021	FY2022	FY2023	FY2024	FY2025	Total
l	Adopted	Projected	Projected	Projected	Projected	Five Year
ſ	\$40,000	\$0	\$0	\$0	\$0	\$40,000


Financial Activity	As of 04/21/2020
Total Authorizations	\$40,000
Total Expenditures	\$0
Remaining Authorizations	\$0

Munis Project Numbers:	TBD





PARKVILLE ENVIRONMENTAL DEVELOPMENT PROJECT



Department: Development Services

Location: Parkville

Operating Impact: Negligible

Type of Impact: N/A

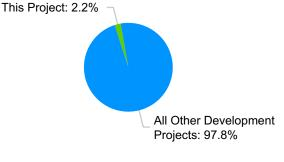
Project Description: Environmental characterization; completion of remedial action plan; and installation and management of any required systems to prevent possible environmental contamination of a property in Parkville.

FINANCIAL SUMMARY

FY2021	FY2022	FY2023	FY2024	FY2025	Total
Adopted	Projected	Projected	Projected	Projected	Five Year
\$250,000	\$500,000	\$0	\$0	\$0	\$750,000

Financial Activity	As of 04/21/2020
Total Authorizations	\$250,000
Total Expenditures	\$0
Remaining Authorizations	\$0

Munis Project Numbers:	TBD





ACQUISITION OF BLIGHTED PROPERTIES



Department: Development Services

Location: Citywide

Operating Impact: Negligible

Type of Impact: N/A

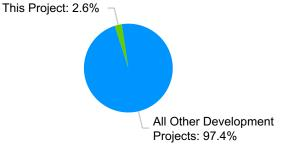
Project Description: Vacant, blighted properties in Northeast Hartford adversely impact neighborhood quality of life and an ability to attract responsible investors.

FINANCIAL SUMMARY

FY2021	FY2022	FY2023	FY2024	FY2025	Total
Adopted	Projected	Projected	Projected	Projected	Five Year
\$300,000	\$300,000	\$300,000	\$100,000	\$0	\$1,000,000

Financial Activity	As of 04/21/2020
Total Authorizations	\$300,000
Total Expenditures	\$0
Remaining Authorizations	\$0

Munis Project Numbers:	TBD
-	





BICYCLE AND PEDESTRIAN SAFETY IMPROVEMENTS



Department: Development Services

Location: Citywide

Operating Impact: Negligible

Type of Impact: N/A

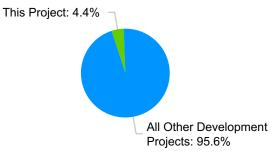
Project Description: CTDOT grant to make safety improvements for bicycle and pedestrian traffic in the City.

FINANCIAL SUMMARY

FY2021	FY2022	FY2023	FY2024	FY2025	Total
Adopted	Projected	Projected	Projected	Projected	Five Year
\$500,000	\$50,000	\$500,000	\$0	\$0	\$1,050,000

Financial Activity	As of 04/21/2020
Total Authorizations	\$500,000
Total Expenditures	\$0
Remaining Authorizations	\$0

Munis Project Numbers:	TBD





SIGOURNEY / HOMESTEAD REMEDIATION



Department: **Development Services** Location: Sigourney and Homestead

Operating Impact: Negligible

Type of Impact: N/A

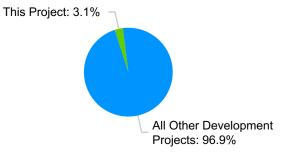
Project Description: Secure environmental services contractor to abate and dispose of contaminated items at property and prepare site for potential development projects.

FINANCIAL SUMMARY

FY2021	FY2022	FY2023	FY2024	FY2025	Total
Adopted	Projected	Projected	Projected	Projected	Five Year
\$600,000	\$500,000	\$500,000	\$0	\$0	

Financial Activity	A = = £ 0.4/0.4/0.000
Financial Activity	As of 04/21/2020
Total Authorizations	\$600,000
Total Expenditures	\$0
Remaining Authorizations	\$0

Munis Project Numbers:	TBD





BARTHOLOMEW AVENUE STREETSCAPE PHASE II



Department: Development Services **Location:** Bartholomew Avenue

Operating Impact: Negligible

Type of Impact: N/A

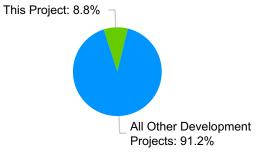
Project Description: Phase 2 of the current streetscape improvements along Bartholomew Avenue will extend the project to the block south of Hamilton Avenue. This will provide needed infrastructure enhancements to a thriving community with an emphasis on small businesses. The project will result in a street that serves all users, including pedestrians, bicyclists, and motor vehicle operators.

FINANCIAL SUMMARY

FY2021	FY2022	FY2023	FY2024	FY2025	Total
Adopted	Projected	Projected	Projected	Projected	Five Year
\$1,000,000	\$0	\$0	\$0	\$0	\$1,000,000

Financial Activity	As of 04/21/2020
Total Authorizations	\$1,000,000
Total Expenditures	\$0
Remaining Authorizations	\$0

Munis Project Numbers:	TBD



Public Works



UNDERGROUND STORAGE TANK REPLACEMENT



Department: Public Works **Location:** Citywide

Operating Impact: Negligible

Type of Impact: M

Project Description: Replacement of existing City-owned aboveground and underground oil tanks that have reached the end of their useful life.

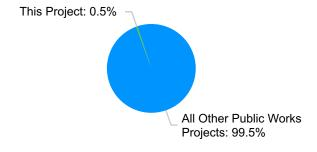
FINANCIAL SUMMARY

	FY2021	FY2022	FY2023	FY2024	FY2025	Total
	Adopted	Projected	Projected	Projected	Projected	Five Year
Γ	\$200,000	\$150,000	\$1,000,000	\$800,000	\$200,000	\$2,350,000

Financial Activity	As of 04/21/2020
Total Authorizations	\$200,000
Total Expenditures	\$0
Remaining Authorizations	\$0


Munis Project Numbers:	TBD







MANAGED PAVEMENT MAINTENANCE



Department: Public Works **Location:** Citywide

Operating Impact: Negligible

Type of Impact: M

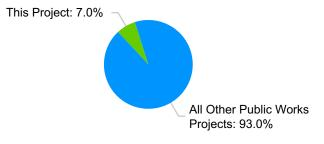
Project Description: Annual milling and paving of City streets. Represents approximately 5% of total 217 miles of City streets. Assumes each street is milled and paved every 20 years.

FINANCIAL SUMMARY

FY2021	FY2022	FY2023	FY2024	FY2025	Total
Adopted	Projected	Projected	Projected	Projected	Five Year
\$3,000,000	\$3,000,000	\$3,000,000	\$3,000,000	\$3,000,000	\$15,000,000

Financial Activity	As of 04/21/2020
Total Authorizations	\$5,031,135
Total Expenditures	\$3,983,135
Remaining Authorizations	\$1,048,000

Munis Project Numbers:	W1833
	W2033





MUNICIPAL FACILITIES RENOVATIONS



Department: Public Works **Location:** Citywide

Operating Impact: Minimal

Type of Impact: A

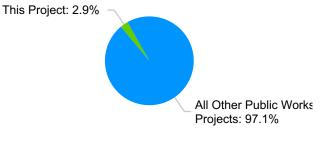
Project Description: Repairs and upgrades to more than 80 City-owned structures, parking lots, garages, plazas, etc. Citywide improvements include replacement or substantial repairs to critical systems and components of City facilities, including but not limited to HVAC, boilers and water heaters, roofing, water system components, and sewer system components.

FINANCIAL SUMMARY

FY2021	FY2022	FY2023	FY2024	FY2025	Total
Adopted	Projected	Projected	Projected	Projected	Five Year
\$2,250,000	\$1,250,000	\$1,250,000	\$1,250,000	\$1,250,000	\$7,250,000

Financial Activity	As of 04/21/2020
Total Authorizations	\$4,456,656
Total Expenditures	\$3,997,582
Remaining Authorizations	\$459,074

Munis Project Numbers:	W1705
	W1719
	W1846
	W2046





NEIGHBORHOOD ENVIRONMENTAL IMPROVEMENTS



Department: Public Works **Location:** Citywide

Operating Impact: Minimal

Type of Impact: M

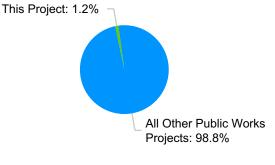
Project Description: Continuing Citywide maintenance and improvements that may include tree pruning, fertilization and removal, and the planting of new trees in accordance with the City's forestry master plan.

FINANCIAL SUMMARY

FY2021	FY2022	FY2023	FY2024	FY2025	Total
Adopted	Projected	Projected	Projected	Projected	Five Year
\$38,503	\$305,000	\$405,000	\$505,000	\$505,000	\$1,758,503

Financial Activity	As of 04/21/2020
Total Authorizations	\$932,689
Total Expenditures	\$471,192
Remaining Authorizations	\$461,497

Munis Project Numbers:	W1808
	W2008





SIDEWALK REPLACEMENT



Department: Public Works **Location:** Citywide

Operating Impact: Negligible

Type of Impact: M


Project Description: Perform Annual Sidewalk Program replacement for City-owned sidewalks and for privately maintained sidewalks where owners have not complied with applicable ordinance and/or code.

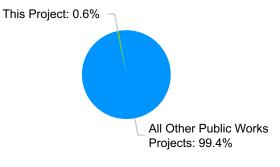
FINANCIAL SUMMARY

	FY2021	FY2022	FY2023	FY2024	FY2025	Total
	Adopted	Projected	Projected	Projected	Projected	Five Year
ĺ	\$250,000	\$1,250,000	\$1,250,000	\$1,250,000	\$1,250,000	\$5,250,000

Financial Activity	As of 04/21/2020
Total Authorizations	\$1,720,533
Total Expenditures	\$1,252,341
Remaining Authorizations	\$468,192


Munis Project Numbers:	W1509
-	W1834
	W2034







STREETLIGHT POLES AND FIXTURES



Department: Public Works **Location:** Citywide

Operating Impact: Negligible

Type of Impact: M

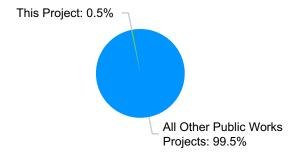
Project Description: Annual replacement of streetlight poles and fixtures that are damaged, broken or deteriorated.

FINANCIAL SUMMARY

	FY2021	FY2022	FY2023	FY2024	FY2025	Total
	Adopted	Projected	Projected	Projected	Projected	Five Year
Г	\$200,000	\$200,000	\$200,000	\$200,000	\$200,000	\$1,000,000

Financial Activity	As of 04/21/2020
Total Authorizations	\$840,447
Total Expenditures	\$617,701
Remaining Authorizations	\$222,746

Munis Project Numbers:	W1506
	W1836
	W1904
	W2004





METZNER CENTER



Department: Families, Children, Youth

and Recreation

Location: 687 Franklin Avenue

Operating Impact: Minimal

Type of Impact: A

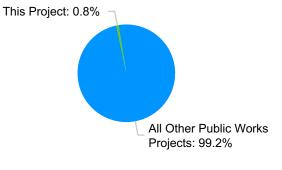
Project Description: Renovations are planned for Metzner Center. These renovations are aimed at improving the overall quality and conditions of the facility so that it is better able to serve the needs of the community.

FINANCIAL SUMMARY

FY2021	FY2022	FY2023	FY2024	FY2025	Total
Adopted	Projected	Projected	Projected	Projected	Five Year
\$26,375	\$0	\$0	\$0	\$0	\$26,375

Financial Activity	As of 04/21/2020
Total Authorizations	\$350,000
Total Expenditures	\$46,375
Remaining Authorizations	\$303,625

Munis Project Numbers:	W2002





COLTSVILLE PHASE II



Department: **Public Works**

Huyshope Ave and Charter Location:

Oak Ave

Operating Impact: Minimal

Type of Impact: Α

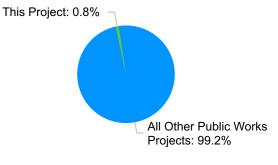
Project Description: Coltsville Phase 2 is part of a streetscape project in the vicinity of the old Colt factory, which is part of a National Historic Landmark District. Construction is scheduled to begin in the spring or summer of 2020.

FINANCIAL SUMMARY

FY2021	FY2022	FY2023	FY2024	FY2025	Total
Adopted	Projected	Projected	Projected	Projected	Five Year
\$2,616,000	\$1,108,000	\$0	\$0	\$0	\$3,724,000


Financial Activity	As of 04/21/2020
Total Authorizations	\$2,616,000
Total Expenditures	\$0
Remaining Authorizations	\$0

Munis Project Numbers:	TBD





COLT PARK



Department: Public Works

Location: Colt Park

Operating Impact: Minimal

Type of Impact: A

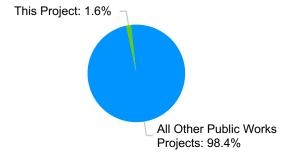
Project Description: The improvements to Colt Park include Roberto Clemente Field with new lighting; baseball field #9; softball fields 1, 2, 6, 7 and 8; and a new soccer field.

FINANCIAL SUMMARY

FY2021	FY2022	FY2023	FY2024	FY2025	Total
Adopted	Projected	Projected	Projected	Projected	Five Year
\$2,402,000	\$0	\$0	\$0	\$0	\$2,402,000

Financial Activity	As of 04/21/2020
Total Authorizations	\$289,250
Total Expenditures	\$39,750
Remaining Authorizations	\$249,500

Munis Project Numbers:	W1908





MCKINNEY SHELTER



Department: Public Works

Location: 34 Huyshope Ave

Operating Impact: Minimal

Type of Impact: A

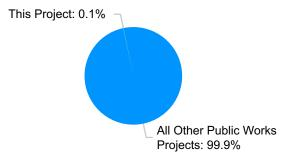
Project Description: McKinney Shelter upgrades and improvements.

FINANCIAL SUMMARY

FY2021	FY2022	FY2023	FY2024	FY2025	Total
Adopted	Projected	Projected	Projected	Projected	Five Year
\$550,000	\$500,000	\$1,150,000	\$0	\$0	\$2,200,000

Financial Activity	As of 04/21/2020
Total Authorizations	\$550,000
Total Expenditures	\$0
Remaining Authorizations	\$0

Munis Project Numbers:	TBD





FIREHOUSE #11



Department: Public Works

Location: Sisson Ave

Operating Impact: Minimal

Type of Impact: A

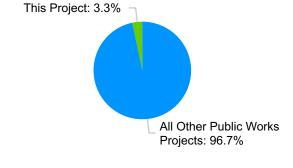
Project Description: Many of the City firehouses have needed repair and upgrades for years, little maintenance of them has been performed, and some have inefficient and antiquated HVAC and boiler systems. The proposal developed by the architect will provide for a 50-year life of the structure.

FINANCIAL SUMMARY

FY2021	FY2022	FY2023	FY2024	FY2025	Total
Adopted	Projected	Projected	Projected	Projected	Five Year
\$495,215	\$0	\$0	\$0	\$0	\$495,215

Financial Activity	As of 04/21/2020
Total Authorizations	\$1,000,000
Total Expenditures	\$95,215
Remaining Authorizations	\$904,785

Munis Project Numbers:	W2047





COLUMBUS AVE PEDESTRIAN BRIDGE REPAIR



Department: Public Works

Location: Columbus Ave

Operating Impact: Minimal

Type of Impact: A

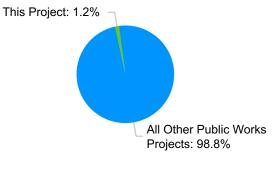
Project Description: The existing handrail and bridge lighting system will be replaced to protect pedestrians utilizing the facility as well as the motoring public on Columbus Boulevard. DPW plans to partner with Riverfront Recapture to complete the necessary repairs.

FINANCIAL SUMMARY

FY2021	FY2022	FY2023	FY2024	FY2025	Total
Adopted	Projected	Projected	Projected	Projected	Five Year
\$215,000	\$0	\$0	\$0	\$0	\$215,000

Financial Activity	As of 04/21/2020
Total Authorizations	\$215,000
Total Expenditures	\$0
Remaining Authorizations	\$0

Munis Project Numbers:	TBD





BUSHNELL PARK PUMP HOUSE GALLERY IMPROVEMENTS



Department: Public Works

Location: Bushnell Park

Operating Impact: Minimal

Type of Impact: A

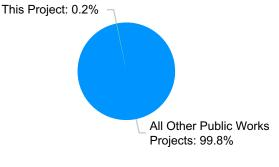
Project Description: Bushnell Park Pump House Gallery has become a popular place for beer gardens, food catering and coffee house. The facility is in dire need of upgrades including windows, doors, flooring, roof, ADA bathrooms and lighting.

FINANCIAL SUMMARY

FY2021	FY2022	FY2023	FY2024	FY2025	Total
Adopted	Projected	Projected	Projected	Projected	Five Year
\$114,187	\$670,000	\$0	\$0	\$0	\$784,187


Financial Activity	As of 04/21/2020
Total Authorizations	\$114,187
Total Expenditures	\$0
Remaining Authorizations	\$0

Munis Project Numbers:	TBD



TRUCK SCALE HOUSE





Department: Public Works

Location: 180 Leibert Road

Operating Impact: Minimal

Type of Impact: A

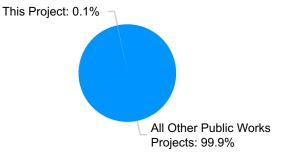
Project Description: Rebuild and modernize the scale house to allow more accurate weights from bulk deliveries, which will increase revenue.

FINANCIAL SUMMARY

FY2021	FY2022	FY2023	FY2024	FY2025	Total
Adopted	Projected	Projected	Projected	Projected	Five Year
\$50,000	\$500,000	\$0	\$0	\$0	\$550,000

Financial Activity	As of 04/21/2020
Total Authorizations	\$50,000
Total Expenditures	\$0
Remaining Authorizations	\$0

Munis Project Numbers:	TBD



ALBANY AVENUE MINI PARK





Department: Public Works

Location: Magnolia and Albany Ave

Operating Impact: Minimal

Type of Impact: A

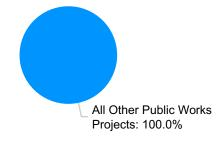
Project Description: The Albany Ave Mini Park is a proposal for a facility and park to be designed and constructed on the corner of Magnolia Street and Albany Avenue.

FINANCIAL SUMMARY

FY2021	FY2022	FY2023	FY2024	FY2025	Total
Adopted	Projected	Projected	Projected	Projected	Five Year
\$30,000	\$1,470,000	\$0	\$0	\$0	\$1,500,000

Financial Activity	As of 04/21/2020
Total Authorizations	\$30,000
Total Expenditures	\$0
Remaining Authorizations	\$0

Munis Project Numbers:	TBD



HPSC LOCKERS





Department: Public Works

Location: 253 High Street

Operating Impact: Minimal

Type of Impact: A

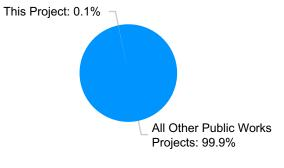
Project Description: Design and construct equal space for female locker rooms and showers as compared to male lockers and showers.

FINANCIAL SUMMARY

FY2021	FY2022	FY2023	FY2024	FY2025	Total
Adopted	Projected	Projected	Projected	Projected	Five Year
\$30,000	\$0	\$0	\$0	\$0	\$30,000

Financial Activity	As of 04/21/2020
Total Authorizations	\$30,000
Total Expenditures	\$0
Remaining Authorizations	\$0

Munis Project Numbers:	TBD



EMERGENCY GENERATORS





Department: Public Works

Location: 50 Jennings Road

Operating Impact: Minimal

Type of Impact: A

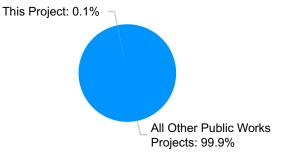
Project Description: Abandon the existing generator on the roof and procure and install a new 400 kW diesel generator in a sound-attenuated enclosure next to the electrical switchgear outside.

FINANCIAL SUMMARY

FY2021	FY2022	FY2023	FY2024	FY2025	Total
Adopted	Projected	Projected	Projected	Projected	Five Year
\$25,000	\$400,000	\$0	\$0	\$0	\$425,000

Financial Activity	As of 04/21/2020
Total Authorizations	\$25,000
Total Expenditures	\$0
Remaining Authorizations	\$0

Munis Project Numbers:	TBD





CITYWIDE ADA IMPROVEMENTS -BUILDINGS AND SIDEWALKS



Department: Public Works

Location: Citywide

Operating Impact: Minimal

Type of Impact: A

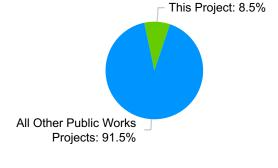
Project Description: The project provides for furnishing and installing concrete sidewalk ramps and making physical modifications to existing City-owned buildings to become ADA compliant. A report developed by the City's consultant engineer established a plan to upgrade or install the ramps as necessary until all ramps are in compliance with ADA standards.

FINANCIAL SUMMARY

FY2021	FY2022	FY2023	FY2024	FY2025	Total
Adopted	Projected	Projected	Projected	Projected	Five Year
\$2,594,263	\$1,191,345	\$1,191,345	\$1,291,345	\$1,191,345	\$7,459,643

Financial Activity	As of 04/21/2020
Total Authorizations	\$4,600,000
Total Expenditures	\$496,464
Remaining Authorizations	\$4,103,536

Munis Project Numbers:	W1831
	W1902





THREE AVENUES - SOUTHEND



Department: Public Works

Location: Maple, Franklin &

Operating Impact: Minimal

Type of Impact: A

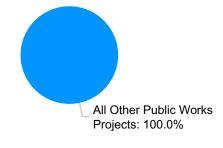
Project Description: The City received a DECD grant to do streetscape work to brighten up Maple, Franklin and Wethersfield Avenues.

FINANCIAL SUMMARY

FY2021	FY2022	FY2023	FY2024	FY2025	Total
Adopted	Projected	Projected	Projected	Projected	Five Year
\$950,000	\$2,250,000	\$0	\$0	\$0	\$3,200,000


Financial Activity	As of 04/21/2020
Total Authorizations	\$950,000
Total Expenditures	\$0
Remaining Authorizations	\$0

Munis Project Numbers:	TBD





DECD SIDEWALK GRANT - PARK STREET



Department: Public Works

Location: Park Street

Operating Impact: Minimal

Type of Impact: A

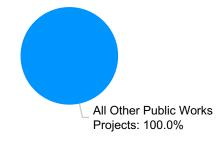
Project Description: The DECD grant will be used for Park Street sidewalk replacement.

FINANCIAL SUMMARY

FY2021	FY2022	FY2023	FY2024	FY2025	Total
Adopted	Projected	Projected	Projected	Projected	Five Year
\$1,850,000	\$0	\$0	\$0	\$0	\$1,850,000

Financial Activity	As of 04/21/2020
Total Authorizations	\$1,850,000
Total Expenditures	\$0
Remaining Authorizations	\$0

Munis Project Numbers:	D2091





DECD SIDEWALK GRANT - CITYWIDE



Department: Public Works

Location: Citywide

Operating Impact: Minimal

Type of Impact: A

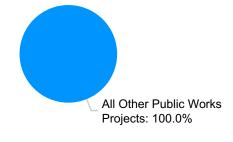
Project Description: The DECD grant will be used to replace sidewalks Citywide.

FINANCIAL SUMMARY

FY2021	FY2022	FY2023	FY2024	FY2025	Total
Adopted	Projected	Projected	Projected	Projected	Five Year
\$3,000,000	\$0	\$0	\$0	\$0	\$3,000,000

Financial Activity	As of 04/21/2020
Total Authorizations	\$3,000,000
Total Expenditures	\$0
Remaining Authorizations	\$0

Munis Project Numbers:	D2091





REFUSE CARTS



Department: Public Works

Location: Citywide

Operating Impact: Minimal

Type of Impact: A

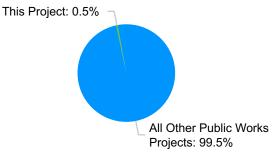
Project Description: The City must maintain an inventory of refuse carts for citizens to pick up from DPW and use.

FINANCIAL SUMMARY

FY2021	FY2022	FY2023	FY2024	FY2025	Total
Adopted	Projected	Projected	Projected	Projected	Five Year
\$106,080	\$200,000	\$200,000	\$200,000	\$200,000	\$906,080

Financial Activity	As of 04/21/2020
Total Authorizations	\$750,000
Total Expenditures	\$656,080
Remaining Authorizations	\$93,920

Munis Project Numbers:	W1636
	W1841





TRAFFIC SIGNALIZATION



Department: Public Works

Location: Citywide

Operating Impact: Minimal

Type of Impact: A


Project Description: The project provides for new traffic signal controls in various locations around the City.

FINANCIAL SUMMARY

FY2021	FY2022	FY2023	FY2024	FY2025	Total
Adopted	Projected	Projected	Projected	Projected	Five Year
\$9,431,589	\$3,628,235	\$0	\$0	\$0	\$13,059,824

Financial Activity	As of 04/21/2020
Total Authorizations	\$9,431,580
Total Expenditures	\$0
Remaining Authorizations	\$9,431,580

Munis Project Numbers:	W2130
	W1991, W2192
	W2090, W2131
	W1993, W2193



HPTF Projects



COLT PARK PHASE I



Department: Parks
Location: Colt Park

Operating Impact: Negligible

Type of Impact: M


Project Description: The Colt Park Phase 1 improvements include upgrades for walkways and tree plantings.

FINANCIAL SUMMARY

FY2021	FY2022	FY2023	FY2024	FY2025	Total
Adopted	Projected	Projected	Projected	Projected	Five Year
\$471,000	\$0	\$0	\$0	\$0	\$471,000

Financial Activity	As of 04/21/2020
Total Authorizations	\$471,000
Total Expenditures	\$0
Remaining Authorizations	\$0

Munis Project Numbers:	TBD



Other Funds Section



Grant Funding

Overview

On an annual basis, the City of Hartford manages almost 130 active grants with annual expenditures totaling over \$95 million, including the salaries and benefits of between 130 and 140 full-time equivalent City staff positions at any given time. City departments with the largest grant portfolios are Development Services; Families, Children, Youth and Recreation; Health and Human Services; Management, Budget and Grants; Public Safety; and Public Works.

The following table shows the composition of grant awards by department over the past two years, FY2020 as projected, and FY2021 as forecast:

Department	FY2018 Grants	FY2019 Grants	FY2020 Grants Projected	FY2021 Grants Forecast
Development Services	49,874,356	51,959,000	51,625,155	52,710,330
Families, Children, Youth and Recreation	12,742,556	16,142,081	13,659,015	13,633,008
Health and Human Services	9,139,885	8,831,608	6,879,413	6,521,581
Management, Budget and Grants	4,443,922	4,965,892	5,073,744	9,196,893
Public Safety (Police/Fire/EST)	10,157,412	13,351,749	10,956,693	5,794,492
Public Works	3,299,278	27,907,088	8,221,648	30,134,609
Total	89,657,409	123,157,418	96,415,668	117,990,913

Grants enhance the City's ability to provide necessary services and activities that benefit and protect our residents, and help our community to grow and thrive. The City's grant funding originates from sources at the federal, State and local levels, both public and private. Awards may span a single year or multiple years.

<u>Competitive Grants:</u> In FY2020, approximately \$20 million, or roughly 21%, of the City's grant funds received were from competitive grants applied to and awarded based on the funder's criteria and the number and quality of other eligible applications submitted. Funders may include the federal government, State government, private entities, corporations and foundations.

<u>Entitlement Grants:</u> The remaining 79%, or approximately \$76.4 million, of the City's FY2020 grant funds received are formula or entitlement in nature, meaning that the City receives this grant funding on an annual basis according to a predetermined formula or application. These grants include School Readiness, Local Capital Improvement Program, Ryan White and, from the US Department of Housing and Urban Development (HUD), Section 8 and the Community Development Block Grant (CDBG), among others.

Grant Availability Due to COVID-19 Response: While in the last few years the City had observed a decline in the frequency of competitive grant opportunities from the federal government, that trend has entirely reversed due to the public health emergency of the coronavirus pandemic. Beginning in February 2020, federal agencies have responded to the COVID-19 emergency, either through existing legislation such as the Stafford Act, which enables disaster relief through the Federal Emergency Management Agency (FEMA), or through newer legislation such as the Coronavirus Aid, Relief, and Economic Security Act (the CARES Act), which was passed on March 27, 2020. The CARES Act enables multi-agency response on the federal level and has resulted in significant awards of supplemental entitlement funds from HUD to help grantees around the country prevent, prepare for, and respond to the public health and economic impacts of COVID-19. Other Federal agencies have offered combinations of entitlement and competitive funding.

While additional legislation is expected to add to the sources of support available to the City for COVID-19 response, currently the grant funding awarded to or available to the City in FY2020 year-to-date is anticipated to include:

- The Public Assistance Program offered by FEMA under the Stafford Act, usually available following federal declarations of emergency due to natural disasters, providing 75% reimbursement for eligible emergency protective measures by the City in response to COVID-19
- Supplemental Community Development Block Grant (CDBG) funding in the amount of \$2,185,057, allocated for use in FY2020 and FY2021 to support public service, economic development, and related eligible activities by the City in response to COVID-19, prioritizing the unique needs of impacted low- and moderate-income residents of Hartford
- Supplemental Emergency Solutions Grant (ESG) funding in the amount of \$1,065,679, allocated for use in FY2020 and FY2021
 to prevent, prepare for, and respond to COVID-19 impacts on Hartford area individuals and families who are homeless or
 receiving homelessness prevention assistance

 Coronavirus Emergency Supplemental Funding from the U.S. Department of Justice to provide funding that supports activities by Hartford police to prevent, prepare for, and respond to COVID-19, such as overtime, personal protective equipment and medical supplies, and related expenses

<u>Grant Applications Pending</u>: In FY2020, the City is continuing its efforts to diversify and increase grant funding through competitive grant applications to public and private funders. Notable applications this year for which the City has not yet received a response include applications:

- From the City Department of Health and Human Services, to the U.S. Department of Health and Human Services, Office of Population Affairs, grant for Optimally Changing the Map for Teen Pregnancy Prevention
- From the City Fire Department to the U.S. Department of Homeland Security, Federal Emergency Management Agency (FEMA) Aid to Firefighters Grant to provide routine cancer screenings for all City firefighters

Section 108 Loan Guarantee

Section 108 is the loan guarantee provision of the Community Development Block Grant (CDBG) program. Section 108 provides communities with a source of financing for economic development, housing rehabilitation, public facilities, and large-scale physical development projects. This makes it one of the most potent and important public investment tools that HUD offers to local governments. It allows them to transform a portion of their CDBG funds into federally guaranteed loans large enough to pursue physical and economic revitalization projects with significant impact. Such public investment is often needed to inspire private economic activity, providing the initial resources or simply the confidence that private firms and individuals may need to invest in distressed areas.

The City of Hartford currently holds a Section 108 loan on the Hilton Hotel located at 315 Trumbull Street. The original amount of the promissory note for this property was \$7,000,000, of which \$5,250,000 remains outstanding to date. The term of the note ends August 1, 2030, when all of the principal must have been fully repaid to the City. In addition, the City has been approved by HUD to borrow additional funding secured by the Hilton Hotel in order to support a CDBG job retention strategy. The settlement of this project funding is expected to take place early in FY2021.

Donations and Contributions

The City receives miscellaneous donations and contributions and, while not a significant percentage of overall revenue, these funds do support specific activities that might not otherwise be possible. Donations and contributions can reasonably be expected to continue during fiscal year 2021. Receipts for FY2018, FY2019 and FY2020 year-to-date include:

Program/Activity	FY2018 Donations	FY2019 Donations	FY2020 YTD Donations
Dial-a-Ride	3,720	6,141	9,830
Elderly Nutrition Program	5,995	35,506	21,158
Family Childcare Providers Network		750	_
Hartford Children's Trust Fund	-	_	201
Healthy Hartford Campaign	2,798	3,314	3,603
HHS Special Events		43,504	15,159
McKinney Shelter	21,277	6,770	9,255
MoveUp! Computers at Parker Memorial	_	10,000	_
Northend Senior Center	4,317	6,859	10,414
Southend Senior Center	3,500	1,327	7,678
Ryan White MHIS	7,000	7,000	7,000
Totals	48,607	121,171	84,298

Strategic Partnerships

Strategic partnerships are a critical element of any development strategy. Funders at all levels, both public and private, regularly include in their requirements that grant applications demonstrate evidence of meaningful collaboration supporting the program design and proposed implementation. To maximize the likelihood that their applications will succeed, applicants should be able to demonstrate that their collaborative activities are well established and sustainable, show good alignment of the goals of the partnering organizations, and promote a shared mission for the project to be funded.

Ever mindful of this, the City embraces the concept of strategic partnership at many levels, both internal and external, to maximize the potential opportunities for funding new and existing programs that will support the needs and quality of life of our community. When the City partners on a project or the development of a grant application, it takes an active approach to managing the relationships with key stakeholders, through clear communications and focused messaging, regular planning and reporting, and alignment of partner priorities.

The City also works closely with the philanthropic and non-profit community to establish relationships to effectively address its highest priorities and to coordinate new initiatives with existing public-private partnerships. These efforts are supported by a network of relationships within and among City departments, and between other governmental bodies at the local and state level, sharing resources and best practices, with the goal of successfully launching priority programming to serve the highest needs of the community. Through outreach to community partners, the City seeks funding and technical assistance opportunities and encourages coordination and efficiency in fundraising and grant-seeking efforts, as well as leveraging of resources, and braiding of funding streams as appropriate.

Sometimes, the grant funding secured by a collaborative is awarded to a partner, rather than to the City. This may be because governmental entities are not eligible to apply for a specific opportunity, or it may be due to the structure of the programming underlying the grant award. Regardless of the reason, funds secured by community partners with the assistance and support of the City do as much to promote the wellbeing of Hartford residents as the funds that flow through the City, and are a critical part of the support of Hartford's local nonprofits.

Department and Grant Title	Term	Туре	Funding	Source	FY2019 Actual Grant Expenditures	FY2020 Forecasted Grant Expenditures	FY2020 Year End Projected Grant Expenditures	FY2021 Forecasted Grant Expenditures	FY2021 FTE ²
Mayor's Office									
Bloomberg / Mayors Challenge	One Year	С	Other	Bloomberg	4,014	3,178	_	7,500	0.00
Circa Municipal Resilience	Multiyear	С	Other	UConn	23,232	_	232	_	0.00
Partners 4 Places / HFPG	Multiyear	С	Fdn	P4P / HFPG	90,000	65,000	60,000	5,000	0.00
Waste Reduction Initiatives	One Year	С	State	CT DEEP	_	_	_	17,130	0.00
Bright Ideas	One Year	F	Other	Eversource	8,243	_	4,209	2,648	0.00
NFWF Long Island Sound	One Year	С	Fdn	NFWF	38,445	144,310	101,227	37,638	1.00
Love Your Block	Multiyear	С	Other	Bloomberg	964	12,500	6,451	12,500	0.00
Subtota	l				164,898	224,988	172,119	82,416	1.00
Town and City Clerk									
Document Preservation	Yearly	F	State	Library	9,500	7,500	10,500	9,500	0.00
Subtota	l				9,500	7,500	10,500	9,500	0.00
Office of Management, Budget and Grants									
Community Development Block Grant (CDBG)	Yearly	F	Federal	HUD	3,000,560	3,517,190	3,453,792	4,201,627	3.84
Emergency Solutions Grant (ESG)	Yearly	F	Federal	HUD	303,118	284,387	292,191	309,047	0.00
Housing Opportunities for Persons with AIDS (HOPWA)	Yearly	F	Federal	HUD	1,140,244	1,164,315	1,327,761	1,263,882	0.00
Community Development Block Grant under CARES Act (CDBG-CV)	Yearly	F	Federal	HUD	_	_	_	2,185,057	0.00
Emergency Solutions Grant under CARES Act (ESG-CV)	Yearly	F	Federal	HUD	_	_	_	1,065,679	0.00
Housing Opportunities for Persons with AIDS under CARES Act (HOPWA-CV)	Yearly	F	Federal	HUD	_	_	_	171,601	0.00
Subtota	l				4,443,922	4,965,892	5,073,744	9,196,893	3.84
Finance Department									
Finance Department CDBG funded FTEs	See OMBG	F	Federal	HUD	_	_	_	_	1.00
Finance Department Section 8 funded FTEs	See Dev Svcs	F	Federal	HUD	_	_	_	_	0.25
Subtota	l				_	_	_	_	1.25
Development Services									
CDBG funded FTEs / Staff Project Delivery Costs	Yearly	F	Federal	HUD	_	_	_	_	4.88
Bartholomew Ave / Storm Water - OPM	One-Time	С	State	CT DECD	66,301	1,250,000	_	583,699	0.00
Bartholomew Ave / Storm Water - MDC	One-Time	С	Local	MDC	_	1,950,000	_	_	0.00
Brownfield Grant - 120 Wyllys (Awarded late 2015 project commencing 2017)	Multiyear	С	State	CT DECD	_	_	_	59,990	0.00
Brownfield Grant - Sigourney / Homestead	Multiyear	С	State	CT DECD	974,770	_	281,278	253,740	0.00
Brownfield Grant - 40 Chapel (Awarded late 2015 project commencing 2017)	Multiyear	С	Federal	EPA	33,614	_	_	_	0.00
Brownfield Grant - 175 Mather St	Multiyear	С	State	CT DECD	56,915	550,000	470,338	77,747	0.00
Brownfield Grant - 1212 Main Street	Multiyear	С	State	CT DECD	17,850	37,500	43,000	24,150	0.00

Department and Grant Title	Term	Туре	Funding	Source	FY2019 Actual Grant Expenditures	FY2020 Forecasted Grant Expenditures	FY2020 Year End Projected Grant Expenditures	FY2021 Forecasted Grant Expenditures	FY2021 FTE ²	
Citywide Streetscape	Multiyear	С	State	CT DECD	_		_	5,000,000	0.00	
Community Connectivity Grant - Crosswalk & Bike Lanes	One-Time	С	State	CT DOT	_	400,000	133,333	400,000	0.00	
Farmington Avenue Streetscape	Multiyear	С	State	CT DECD	34,738	2,000,000	309,897	1,155,365	0.00	
Federal Lands Access Programs (FLAP)	One-Time	С	Federal	FHA	_	_	65,484	69,516	0.00	
Greater Hartford Integrated Transportation and Action Plan	Multiyear	С	Federal	FTA	17,173	_	_	_	0.00	
HOME (Home Investment Partnerships Program)	Yearly	F	Federal	HUD	652,454	1,541,500	228,344	1,500,000	2.70	
Made to Move	One Time	С	Other	Unilever	_	_	_	100,000	0.00	
Main Street Complete Street Vision	One Time	С	State	CT DOT	_	_	_	450,000	0.00	
Main Street Streetscape	Multi-Year	С	State	CT DECD	_	825,000	_	250,000	0.00	
North Main Street Design	One-Time	С	State	CT DECD	_	400,000	5,000	395,000	0.00	
Riverwalk Park Walk and Bike Path	Multiyear	С	State	CT DOT	116,709	1,000,000	81,880	200,000	0.00	
Section 8	Yearly	F	Federal	HUD	47,546,756	41,100,000	49,306,973	41,100,000	2.10	
Sustainable Housing Solutions Program	Multiyear	С	State	CT DOH	_	905,000	47,826	100,000	0.00	
Upper Albany Façade Improvement	Multiyear	С	State	CT DECD	357,075	_	651,802	991,123	0.00	
Subtota	al				49,874,355	51,959,000	51,625,155	52,710,330	9.68	
Families, Children, Youth and Recreation										ည
Asylum Hill ELC (part of School Readiness as of FY2020)	Yearly	С	State	CT SDE	283,920	311,626	_	_	0.00	34-5
CACFP ELC Food Program - M1718	Yearly	F	Fed PT	CT SDE	108,515	132,600	180,661	132,600	1.60	
CACFP Home Care	Yearly	F	Fed PT	CT SDE	272,436	340,000	274,322	275,000	0.00	
CACFP Child & Adult Care Food	Yearly	F	State	CT SDE	37,371	63,720	40,440	41,000	0.80	
Child Day Care Provider Grant	Yearly	F	State	CT SDE	1,528,060	2,582,882	1,652,099	1,650,000	4.00	
Child Nutrition Summer Lunch Program	Yearly	С	State	CT SDE	33,499	_	_	_	0.00	
Early Childhood Workforce Conference	One-time	С	Other	NLC	90	_	_	_	0.00	
Hartford Talks	One-Time	С	Other	Results for Bloomberg	_	_	142,000	_	0.00	
Hyland ELC (part of School Readiness as of FY2020)	Yearly	С	State	CT SDE	490,807	485,000	_	_	0.00	
Juvenile Review Board	Multiyear	С	State	CT DSS	201,515	201,515	226,014	226,014	0.00	
Little Soccer Stars	One-time	С	Other	NRPA	2,754	_	9,978	_	0.00	
Local Prevention Council - Capital Area	Yearly	F	State	CT DPH	8,973	_	_	_	0.00	
Metzner ELC (part of School Readiness as of FY2020)	Yearly	С	State	CT SDE	310,863	623,252	_	_	0.00	
MoveUp! Computer Access at Parker	One-time	С	Other	MoveUp	10,000	_	_	_	0.00	
NRPA Meet me in the Park	One-time	С	Other	NRPA	20,000	_	_	_	0.00	
Promise Zone Partnerships Advancing Youth (P3)	Multiyear	С	Federal	DOE	95,463	66,442	104,505	49,406	0.00	
School Readiness and Early Learning Centers (starting in FY2020 includes City ELCs)	Yearly	F	State	CT SDE	9,003,245	11,000,000	10,765,714	11,000,000	25.60	
Shared Service Alliance	Multiyear	С	Other	United Way	84,026	84,026	_	_	0.00	
State Quality Enhancement	Yearly	F	State	CT SDE	112,523	112,523	112,523	112,523	0.00	

Department and Grant Title	Term	Type	Funding	Source	FY2019 Actual Grant Expenditures	FY2020 Forecasted Grant Expenditures	FY2020 Year End Projected Grant Expenditures	FY2021 Forecasted Grant Expenditures	FY2021 FTE ²	
Youth Services Bureau Agency	Yearly	С	State	CT SDE	129,290	129,290	133,584	129,290	1.39	
Youth Services Bureau Enhancement	Yearly	С	State	CT SDE	9,205	9,205	17,175	17,175	0.00	
Subtota	al				12,742,555	16,142,081	13,659,015	13,633,008	33.39	
Health and Human Services										
CDBG funded FTEs / Staff Project Delivery Costs	See OMBG	F	Federal	HUD	_	_	_	_	1.00	
CDC through State of Mass	Multiyear	F	Fed PT	MA DPH	3,449	5,373	_	_	0.00	
Dial-A-Ride	Yearly	С	State	CT DOT	262,531	194,741	261,530	194,741	0.00	
Disease Intervention	Yearly	С	Fed PT	CT DPH	80,385	90,180	34,844	_	0.00	
Fall and Injury Prevention Block Grant	Multiyear	С	State	CT DPH	55,630	47,138	47,138	_	0.51	
Health Enhancement Community (HEC)	Multiyear	С	State	CT DPH	35,428	_	59,169	34,419	0.00	
Healthy Family Initiative Project	One-Time	С	State	CT DPH	_	_	_	99,965	0.00	
Healthy Start (federal pass-thru)	Multiyear	F	Fed PT	CT DPH	51,778	70,301	12,332	75,000	0.00	
HFPG - North End Senior Center	One-Time	С	Fdn	HFPG	12,511	_	69,966	_	0.00	
HIV Prevention	Multiyear	С	State	CT DPH	62,088	_	_	_	0.00	
HIV Care Data Integration	One-Time	С	Federal	Rand	66,604	_	12,954	_	0.00	
HIV / HCV Coinfection	Multiyear	С	Federal	DPH	625,688	_	213,090	_	0.00	34
Immunization Action Plan	Yearly	С	Fed PT	CT DPH	68,473	_	_	_	0.00	9
Injury Prevention	Multiyear	С	State	CT DPH	27,672	_	27,767	_	0.00	
Lead Hazard Reduction	Multiyear	С	Federal	HUD	422,743	1,166,000	302,843	400,000	2.50	
Maternal and Infant Outreach	Yearly	С	Local	Hospitals	319,274	338,940	233,940	105,000	0.00	
McKinney Shelter - Emergency Shelter	Yearly	F	State	Housing	506,094	506,094	506,094	506,094	0.00	
NCAAA Elderly Nutrition Program	Yearly	С	Local	NCAAA	164,657	158,256	164,742	134,105	0.00	
NCAAA HEART Home Help Care	Yearly	С	Local	NCAAA	74,496	50,000	50,000	50,000	0.00	
NCAAA Keep on Living Wellness	Yearly	С	Local	NCAAA	18,067	20,190	11,831	11,831	0.00	
Nurturing Families Network	Yearly	С	State	CT DSS	209,936	200,000	_	_	0.00	
Overdose Data to Action	Multiyear	С	State	CT DPH	_	_	_	213,542		
Per Capita	Yearly	F	State	CT DPH	119,244	150,000	41,250	131,051	1.05	
Public Health Preparedness	Yearly	F	Fed PT	CT DPH	85,673	85,673	_	84,578	1.00	
REACH	Multiyear	F	Federal	HHS	232,547	792,000	272,843	792,000	5.00	
Ryan White Part A	Yearly	F	Federal	HHS	3,313,535	2,300,000	2,224,422	2,300,000	2.50	
Sexually Transmitted Diseases	Multiyear	С	State	CT DPH	39,671	40,469	20,017	37,000	0.00	
Sexually Transmitted Diseases / TB (federal)	Multiyear	С	Fed PT	CT DPH	107,733	168,305	78,305	55,000	0.00	
Teen Pregnancy Prevention	Multiyear	С	Federal	HHS	813,454	999,999	714,251	_	4.75	
Tuberculosis	Yearly	С	State	CT DPH	50,117	55,000	34,408	_	1.49	
WIC Women, Infants and Children	Multiyear	F	Fed PT	CT DPH	1,310,408	1,392,949	1,485,677	1,297,255	15.00	
Subtota	al				9,139,886	8,831,608	6,879,413	6,521,581	34.80	

Department and Grant Title	Term	Type	Funding	Source	FY2019 Actual Grant Expenditures	FY2020 Forecasted Grant Expenditures	FY2020 Year End Projected Grant Expenditures	FY2021 Forecasted Grant Expenditures	FY2021 FTE ²	
Emergency Services and Telecommunications										
Enhanced 911 Subsidy	Yearly	F	State	DESPP	596,754	592,057	596,754	596,754	9.00	
Mobile / Portable Radios and Emergency Dispatch System	One-Time	С	State	CT OPM	_	5,000,000	3,657,035	1,342,965	0.00	
Public Safety E-911 Training	Yearly	F	State	DESPP	12,066	12,298	12,340	12,340	0.00	
Subtota	al				608,820	5,604,355	4,266,129	1,952,059	9.00	
Fire										
Assistance to Firefighters - Equipment	Per Award	С	Federal	FEMA	130,646	_	_	_	0.00	
Emergency Management Performance Grant	Yearly	F	State	DEMHS	62,353	62,509	62,003	62,509	0.45	
SAFER Hiring	Multi-Year	С	Federal	FEMA	4,497,329	3,814,601	3,053,155	1,194,943	16.80	
Subtota	al				4,690,328	3,877,110	3,115,158	1,257,452	17.25	
Police										
Byrne Justice Innovation - Awarded \$1M	Multiyear	С	Federal	DOJ	162,362	427,842	372,672	•	0.00	
Click It or Ticket	Yearly	F	State	CT DOT	17,427	15,500	18,892		0.00	
Comprehensive DUI Enforcement	Yearly	F	Fed PT	DOT	273,037	250,000	259,051	261,953	0.00	34-7
COPS FY13 Hiring Grant - \$1.75M (10 positions)	Multiyear	С	Federal	DOJ	683,387	139,832	_	_	0.00	-7
COPS FY14 Hiring Grant - \$3.6M (15 positions)	Multiyear	С	Federal	DOJ	963,702	1,134,936	1,123,291	_	0.00	
COPS FY17 Hiring Grant - \$2.3M (15 positions)	Multiyear	С	Federal	DOJ	1,080,305	1,319,511	1,305,482	979,111	12.34	
Distracted Driving	One-Time	F	Federal	DOT	61,226	60,000	35,410	-	0.00	
Gun Violence Prevention	Multiyear	С	State	CT OPM	_	_	23,160	·	0.00	
JAG Edward Byrne Grant	Yearly	F	Federal	DOJ	201,950	116,170	241,364	135,517	0.00	
Major City Speed Enforcement	One-Time	F	Federal	DOJ	30,795	_	63,859	_	0.00	
Non-Motorized Enforcement	Multiyear	С	Federal	DOT	_	_	13,990	8,661	0.00	
Quality of Life Initiatives	One-time	F	State	CT DECD	1,346,656	391,365	98,247	758,086	0.00	
TIPS Technology Innovation	One-Time	F	Federal	DOJ	989	_	_	_	0.00	
Travelers Foundation - PAL Program	Multiyear	C -	Fdn	Travelers	211	_	_	_	0.00	
Underage Drinking Enforcement Grant	One-Time	F -	Federal	DOT	21,227				0.00	
RILO Program	One-Time	F	State	DESPP	14,991	15,128	19,988	17,500	0.00	
Subtota	31				4,858,265	3,870,284	3,575,406	2,584,981	12.34	
Public Works	Multives ===	_	Ctoto	CT DEED	200 700	4 000 000	005.070	2 420 444	0.00	
Aid Flood Control (South Meadows)	Multiyear	F	State	CT DEEP	228,783	4,000,000	335,073	3,436,144	0.00	
Boce Barlow Way Bridge and Main Street	Multiyear	С	State	CT DOT	- 07.020	_	_	142,940	0.00	
Broad Street Streetscape	One-time	С	State	CT DECD	87,630	0 667 074	_	2,667,074	0.00	
CMAQ Traffic Control Upgrades Colt Park Improvements (federal through CT DEEP)	Multiyear	С	Fed PT	CT DOT	_	2,667,074	_	, ,	0.00	
Coil Faik improvements (lederal through CT DEEP)	One-time	С	Fed PT	CT DEEP	_	750,000	_	750,000	0.00	

Department and Grant Title	Term	Type	Funding	Source	FY2019 Actual Grant Expenditures	FY2020 Forecasted Grant Expenditures	FY2020 Year End Projected Grant Expenditures	FY2021 Forecasted Grant Expenditures	FY2021 FTE ²	
Colt Park Improvements (State through CT DEEP)	One-time	С	State	CT DEEP	87,925	407,000	59,375	302,700	0.00	
Coventry Street Police Substation (repurposing funds)	One-time	F	State	CT DECD	_	_	_	_	0.00	
CRRA Public Education Recycling	Yearly	F	Local	CRRA	_	33,881	176,397	_	0.00	
DEEP Walter Hurley Memorial	One-time	С	State	CT DEEP	99,286	_	_	_	0.00	
Green Action Team	One-time	F	Local	Local	2,500	2,500	1,071	_	0.00	
Hartford Public High School Track Improvements	One-time	С	State	CT DEEP	_	1,000,000	59,000	941,000	0.00	
Intersection Improvements - Maple Ave	One-time	С	Fed PT	CT DOT	1,084,298	35,582	262,154	_	0.00	
LED Exterior Lighting Conversions	One-time	С	State	CT DEEP	1,558,061	2,400,000	2,129,295	1,312,644	0.00	
Managed Pavement Maintenance	Multiyear	F	State	CT OPM	_	2,000,000	2,000,000	3,000,000	0.00	
Network Modifications	One-time	С	State	CT DOT	_	_	_	325,125	0.00	
Park Street Branch Library	One-time	С	State	CT Library	59,106	900,000	2,667,044	7,973,850	0.00	
Quality of Life Initiatives (see under Police grants)	One-time	F	State	CT DECD	_	_	_	_	0.00	
Sidewalks, Street Trees and Traffic Calming	One-Time	С	State	CT DECD	_	5,000,000	52,573	3,000,000	0.00	
Traffic Control	One-time	С	Fed PT	CT DOT	_	_	_	2,053,980	0.00	
Traffic Control Signals and Intersection Modification	One-time	F	State	CT DOT	89,845	4,600,000	279,557	90,598	0.00	
Traffic Management Comm Network Modifications	Multiyear	F	State	CT DOT	1,843	578,051	52,709	30,104	0.00	ည
Traffic Signalization Repairs	One-time	С	State	CT OPM	_	594,000	_	594,000	0.00	34-8
Weston and Jenning	One-time	С	State	CT DOT	_	_	_	722,850	0.00	
Wethersfield / Franklin / Maple Streetscape	One-time	С	State	CT DECD	_	2,939,000	147,400	2,791,600	0.00	
Subtota	nl .				3,299,277	27,907,088	8,221,648	30,134,609	0.00	
Grand Total	ıl				89,831,806	123,389,906	96,598,287	118,082,829	122.55	

¹ The above-referenced Actual, Forecasted and Year-End Estimate Grant Expenditures reflect grants applied for and awarded over multiple years and is not a representation of total grants awarded for a specific fiscal year.

² FTEs shown in the table above can differ from those displayed in department pages because submission, review and approval processes for grants are ongoing during budget development.





TAX LEVY ORDINANCE AS AMENDED

Introduced by: Introduced by: Mayor Luke A. Bronin

AND PURPOSE

HEADING AN ORDINANCE CONCERNING THE TAX LEVY FOR THE FISCAL YEAR BEGINNING JULY 1, 2020

> COURT OF COMMON COUNCIL CITY OF HARTFORD June 22, 2020

BE IT ORDAINED BY THE COURT OF COMMON COUNCIL OF THE CITY OF HARTFORD THAT:

On the City October 1, 2019 Grand List, there be and is hereby granted a tax of seventy-four with 0.29 of a mill (74.29) mills on the dollar to be levied upon the ratable estate within the City of Hartford of the inhabitants of said City and all others liable to pay taxes therein, including all estates situated or taxable within the territory added to the limits of the City by any Acts or Resolutions of the General Assembly heretofore passed, except that pursuant to Section 12-71e of the Connecticut General Statutes for the assessment year commencing October 1, 2019, is hereby granted a tax of forty-five mills on the dollar to be levied upon motor vehicles within the City of Hartford. In addition, there shall be and is hereby granted a tax of 4 with 0.9 of a mill (4.9) mills on the dollar to be levied upon the ratable estate within the Columbia Street Special Services District; a tax of 3 with 0.5 of a mill (3.5) mills on the ratable estate within the Park Street Special Services District; and a tax of 1 with [0.3115] 032 of a mill [(1.3115)] (1.32) mills on the ratable estate within the Hartford Business Improvement District, also known as the Hartford Special Services District. Said taxes shall become due on July first, two thousand twenty (July 1, 2020) and payable on said date in whole or in equal semi-annual installments from that date, namely: July first, two thousand twenty (July 1, 2020) and January first, two thousand twenty one (January 1, 2021), except as otherwise provided in Section 32-18 Tax Relief for the Elderly of the Municipal Code, and except that any tax not in excess of one hundred dollars shall be due and payable in full on the first day of July, two thousand twenty (July 1, 2020). If any installment of such tax shall not be paid on or before the first day of the month next succeeding that in which it shall be due and payable, the whole or such part of such installment as is unpaid shall thereupon be delinquent and shall be subject to the addition of interest at the rate and in the manner provided for in the General Statutes of the State of Connecticut. The total amount of any such tax may be paid at the time when the first installment thereof shall be payable.

Leigh Ann Ralls, Director of Finance

ATTEST:

Luke A. Bronin

Mayor

Noel McGregor, Jr. Town & City Clerk

Court of Common Council

16



Maly D. Rosado, Council President Thomas J. Clarke II, Majority Leader Wildaliz Bermúdez, Councilwoman John Q. Gale, Councilman Nick Lebrón, Councilman Joshua Michtom, Councilman Marilyn E. Rossetti, Councilwoman James Sánchez, Councilman Shirley Surgeon, Councilwoman

Noel F. McGregor, Jr, Town and City Clerk

July 14, 2020

This is to certify that at a meeting of the Court of Common Council, July 13, 2020, the following RESOLUTION was passed.

WHEREAS, At its duly called meeting of June 22, 2020, the Court of Common Council adopted, "An Ordinance Concerning the Tax Levy for the Fiscal Year Beginning July 1, 2020"; and

WHEREAS, In the adoption of said ordinance, a tax of 1 with 0.3115 of a mill (1.3115) mills on the ratable estate within the Hartford Business Improvement District, also known as the Hartford Special Services District, was set; and

WHEREAS, The mill rate established in said ordinance was in error, having been transposed from the previous Tax Levy Ordinance; and

WHEREAS, The intent was to establish a rate of 1.32 mills, as unanimously approved by the Board of Commissioners of the Hartford Business Improvement District on March 10, 2020; now, therefore, be it

RESOLVED, That the Town and City Clerk is hereby directed to correct the Tax Levy Ordinance to reflect that "a tax of 1 with 0.32 of a mill (1.32) mills on the ratable estate within the Hartford Business Improvement District, also known as the Hartford Special Services District", to substitute said corrected ordinance for the ordinance previously adopted with a copy of this Resolution attached thereto, and to distribute same as appropriate.

Attest:

el F. McGregor, Jr. City Clerk Introduced by:

Introduced by: Mayor Luke A. Bronin

HEADING AND PURPOSE

SUBSTITUTE

GENERAL FUND APPROPRIATION ORDINANCE FOR THE FISCAL YEAR BEGINNING JULY 1, 2020

THE COURT OF COMMON COUNCIL. CITY OF HARTFORD

June 22, 2020

BE IT ORDAINED BY THE COURT OF COMMON COUNCIL OF THE CITY OF HARTFORD:

Section 1. The following appropriations for Fiscal Year beginning July 1, 2020 are hereby made in the General Fund:

General Government:		Appropriation
Mayor's Office		603,584
Court of Common Council	[509,815]	594,815
City Treasurer		487,540
Registrars of Voters		472,452
Corporation Counsel	[1,554,808]	1,829,808
Town and City Clerk		793,100
Internal Audit		510,567
Office of Chief Operating Officer		1,366,789
Metro Hartford Innovation Services		3,167,436
Finance		3,609,199
Human Resources		1,459,364
Office of Management and Budget		1,199,258
Families, Children, Youth & Recreation	[3,421,785]	3,676,785
Total General Government	[19,155,697]	19,770,697
Public Safety:		- edinostro
Fire		35,345,057
Police	[45,948,288]	44,948,288
Emergency Services and Telecommunications		3,904,021
Total Public Safety	[85,197,366]	84,197,366
Infrastructure		
Public Works	[16,032,382]	16,237,382
Development Services		
Development Services	[4,223,699]	4,281,035
Health and Human Services		
Health and Human Services	[5,017,218]	5,263,784
Benefits and Insurances		
Benefits and Insurances	[93,770,946]	93,872,044
Debt Service and Other Capital		

Debt Service and Other Capital	[11,657,446]	11,697,446
Non-Operating Department Expenditures:		
Non-Operating Department Expenditures	[40,364,595]	40,089,595
Municipal Tetal	[275,419,349]	275,409,349
Total Education	XI 00 00 9860 C	284,013,274
Hartford Public Library Total	[8,325,687]	8,335,687
General Fund Total	[567,758,310]	567,758,310

Leigh Ann Ralls, Director of Finance

ATTEST:

Luke A. Bronin Mayor Noel McGregor, Jr. Town & City Clerk Introduced by:

Introduced by: Mayor Luke A. Bronin

HEADING AND PURPOSE

SUBSTITUTE

AN ORDINANCE MAKING GENERAL FUND APPROPRIATIONS FOR THE PUBLIC PLANNING, DESIGN, ACQUISITION AND CONSTRUCTION OF VARIOUS PUBLIC IMPROVEMENTS AND EQUIPMENT AGGREGATING \$37,435,212

BE IT ORDAINED BY THE COURT OF COMMON COUNCIL OF THE CITY OF HARTFORD:

Section 1. The sum of \$37,435,212 is hereby appropriated by the City of Hartford, Connecticut ('the "City") in the General Fund for the planning, design, acquisition and construction of various public improvements and equipment hereinafter listed (as more fully described in the narrative description of such improvements and equipment in the City of Hartford CIP Project Commentary dated April 27, 2020), including legal, administrative and related costs (the "Projects"), said appropriation to be inclusive of any and all Federal and State grants-in-aid:

PUBLIC SAFETY:

Hartford Public Safety Complex Locke

HFD - Firehouse #11 495,215

30,000

	495,215
PUBLIC WORKS: Albany Avenue Mini Park	
Bushnell Park Pump House Gallery Improvements	30,000
	114,187
Citywide ADA Improvements - Buildings and Sidewalks	2,594,263
Colt Park	2,402,000
Coltsville Phase II Columbus Ave Pedestrian Bridge Repair Project	2,616,000
DECD Sidewalk Grant - Park Street	215,000
	1,850,000
DECD Sidewalk Grant Citywide	3,000,000
Emergency Generators	25,000
Managed Pavement Maintenance	3,000,000
McKinney Shelter	0.0000000000000000000000000000000000000
Metzner Center	550,000
Municipal Facilities Renovations	26,375
Neighborhood Environmental Improvements - Trees	2,250,000
Refuse Carts	38,503
Sidewalk Replacement	106,080
Streetlight Poles and Fixtures (Subrogation)	250,000
	200,000
Three Avenues - Southend	950,000
Traffic Signalization	9,431,589

Truck Scale Fouse 50,000 Underground Storage Tank Replacement - Various Locations 200,000 DEVELOPMENT SERVICES: Acquisition of Blighted Properties 300,000 Bartholomew Avenue Streetscape Phase II 1,000,000 Bicycle & Pedestrian Safety Improvements 500,000 Farmington Avenue Streetscape 2,350,000 Parkville Env. ronmental Development Project 250,000 Sigourney Homestead Remediation 600,000 Hartford Decides 40,000

BOARD OF EDUCATION

Masonry and Brick Repointing 300,000 Roof Replacement - Sports Medical Science Academy 1,200,000

HPTF:

Colt Park Phase I

471,000

Section 2. The estimated useful life of the Projects is not less than twenty (20) years. The total estimated cost of the Project is <u>\$37,435,212</u>. The cost of the Projects is expected to be defrayed from Federal and State Grants.

Section 3. The balance of any appropriation not needed to meet the cost of any Project authorized hereby may be transferred by resolution of the Common Council to meet the actual cost of any other capital project of the City (including Projects authorized hereby and capital projects authorized by prior or future capital ordinances) for which an appropriation has been adopted; provided that the aggregate amount of the appropriation authorized pursuant to such transfer shall not be increased.

Section 4. The Mayor is hereby authorized to spend a sum not to exceed the aforesaid appropriation for the purposes set forth herein, and the Mayor is specifically authorized to make, execute and deliver any contract or contracts, and any other documents necessary or convenient to complete a Project authorized herein and the financing thereof.

Section 5. The Mayor and City Treasurer, in the name of the City, are hereby authorized to, and if any such action shall heretofore have been taken, such action is hereby ratified and confirmed. (a) publish such notices, hold such hearings, make such representations and agreements. And take such other actions as shall ne necessary, (b) make, execute and deliver all such additional and supplemented documents, (c) appoint any other consultants or professionals as required and (d) do and perform such acts and take such actions as may be necessary or required for the consummation of transactions provided for and contemplated by this ordinance.

Section 6. The Mayor is authorized in the name and on behalf of the City to apply for and all Federal and State grants-in-aid for any of the Projects and is further authorized to expend said funds in accordance with the terms hereof and in connection therewith to contract in the name of the City with engineers, contractor and others.

Leigh Ann Ralls, Director of Finance

ATTEST:

Luke A. Bronin Mayor Noel McGregor, Jr. Town & City Clerk

Court of Common Council



CITY OF HARTFORD 550 MAIN STREET HARTFORD, CONNECTICUT 06103

Maly D. Rosado, Council President Thomas J. Clarke II, Majority Leader Wildaliz Bermúdez, Councilwoman John Q. Gale, Councilman Nick Lebrón, Councilman Joshua Michtom, Councilman Marilyn E. Rossetti, Councilwoman James Sánchez, Councilman Shirley Surgeon, Councilwoman

Noel F. McGregor, Jr, Town and City Clerk

June 11, 2020

This is to certify that at a RECESSED meeting of the Court of Common Council, June 10, 2020, the following RESOLUTION was passed AS AMENDED.

FINANCIAL RESOLUTION DEMS # 1

RESOLVED, That the Mayor's Recommended Budget for Fiscal Year 2020-2021 be amended to reflect a DECREASE of \$260,000 from the General Fund under the Pay Outside Agencies and Other Program – Contingency, Row 1674 line item 822006; and be it further

RESOLVED, That the Mayor's Recommended Budget for Fiscal Year 2020-2021 be amended to reflect a DECREASE of \$210,000 from the General Fund under the Legal Services Operations Program — Litigation, Row 1702 line item 822009 and an additional \$70,000 from the General Fund under the Legal Services Operations Program — Litigation Row 1702 line item 822009 for a total DECREASE of \$280,000; and be it further

RESOLVED, That the Mayor's Recommended Budget for Fiscal Year 2020-2021 be amended to reflect an INCREASE of \$25,000 to Health and Human Services to be allocated to the North End Senior Center, Row 1519 line item 520017 and/or 510101 for operational support; and be it further

RESOLVED, That the Mayor's Recommended Budget for Fiscal Year 2020-2021 be amended to reflect an INCREASE of \$25,000 to Health and Human Services to be allocated to the South End Wellness Center, Row 1519 line item 520017 and/or 510101 for operational support; and be it further

RESOLVED, That the Mayor's Recommended Budget for Fiscal Year 2020-2021 be amended to reflect an INCREASE of \$50,000 to the Hartford Police Department to support the PAL program, Row 724 line item 2120034; and be it further

RESOLVED, That the Mayor's Recommended Budget for Fiscal Year 2020-2021 be amended to reflect an INCREASE of \$30,000 to Health and Human Services to support the Hartford Deportation Fund

as well as an additional \$70,000 to Health and Human Services to support the Hartford Deportation Fund for a total of \$100,000; as long as the following contingencies are met; 1) The City receives a matching grant in the amount of \$100,000 and 2) The City receives funds from the State of Connecticut in the amount of \$70,000 to replace the money used to subsidize this allocation; if these contingencies are not met the \$70,000 of additional funding allocated from the General Fund under the Legal Services Operations Program – Litigation Row 1702 line item 822009 must be immediately returned to that line item; and be it further

RESOLVED, That the Mayor's Recommended Budget for Fiscal Year 2020-2021 be amended to reflect an INCREASE of \$50,000 to the CIP line item 589271 for the Hartford Decides program; and be it further

RESOLVED, That the Mayor's Recommended Budget for Fiscal Year 2020-2021 be amended to reflect an INCREASE of \$60,000 to the Hartford City Council, Row 47 line item 112001 for Civic Engagement and Cultural Affairs; and be it further

RESOLVED, That the Mayor's Recommended Budget for Fiscal Year 2020-2021 be amended to reflect an INCREASE of \$75,000 to the Hartford City Council, Row 47 line item 112001 for the Charter Revision Commission; and be it further

RESOLVED, That the Mayor's Recommended Budget for the Fiscal Year 2020-2021 be amended to reflect an increase of \$5,000 to the Department of Public Works ("DPW") for a one-time yearly stipend for the purpose of DPW mechanic's maintenance of personal tools and equipment; and be it further

RESOLVED, That the Mayor's Recommended Budget for Fiscal Year 2020-2021 be amended to reflect an INCREASE of \$150,000 to the Town Clerk's Office, Deputy Town Clerk, Row 72 line item 117001.

Attest:

oel F. McGregor, Jr. City Clerk

Court of Common Council



CITY OF HARTFORD 550 MAIN STREET HARTFORD, CONNECTICUT 06103

Maly D. Rosado, Council President Thomas J. Clarke II, Majority Leader Wildaliz Bermúdez, Councilwoman John Q. Gale, Councilman Nick Lebrón, Councilman Joshua Michtom, Councilman Marilyn E. Rossetti, Councilwoman James Sánchez, Councilman Shirley Surgeon, Councilwoman

Noel F. McGregor, Jr, Town and City Clerk

June 11, 2020

This is to certify that at a RECESSED meeting of the Court of Common Council, June 10, 2020, the following RESOLUTION was passed AS AMENDED.

FINANCIAL RESOLUTION DEMS # 2

RESOLVED, That the Mayor's Recommended Budget for Fiscal Year 2020-2021 be amended to reflect a re-allocation in One Million Dollars (\$1,000,000) within the Hartford Police Department. Five Hundred Thousand (\$500,000) from the Detention Center and Five Hundred Thousand (\$500,000) from The Vice Intel & Narcotics Unit, Three Hundred Thousand (\$300,000) to be used for a Permanent Domestic Violence Team, and Seven Hundred Thousand (\$700,000) for Community Walk-beat and Training especially pertaining to cultural competency and de-escalation and conflict resolution training. Such training to be conducted by an external service agency to reflect that of current national training standards; and be it further

RESOLVED, That the Mayor's Recommended Budget for Fiscal Year 2020-2021 be amended to reflect a reduction in 1 Million dollars from the Hartford Police Department; and be it further

RESOLVED, That the Mayor's Recommended Budget for Fiscal Year 2020-2021 be amended to reflect an increase in Two Hundred Thousand Dollars (\$200,000) for the Department of Public Works for Maintainer 1 positions. Funds were allocated from Hartford Police Department in the One Million Dollar Reduction; and be it further

RESOLVED, That the Mayor's Recommended Budget for Fiscal Year 2020-2021 be amended to reflect an increase in Two Hundred Thousand Dollars (\$200,000) to the Office of Corporation Counsel for the Civilian Police Review Board for the purposes of staff and professional support services to be taken from The Hartford Police Department Reduction; and be it further

RESOLVED, That the Mayor's Recommended Budget for Fiscal Year 2020-2021 be amended to reflect an increase in Seventy-Five Thousand Dollars (\$75,000) to the Office of Corporation Counsel for the Police Accountability Review Board taken from The Hartford Police Department reduction; and be it further

RESOLVED, That the Mayor's Recommended Budget for Fiscal Year 2020-2021 be amended to reflect an increase to the Civilian Police Review Board of Fifty Thousand Dollars (\$50,000) for stipend taken from The Hartford Police Department reduction; and be it further


RESOLVED, That the Mayor's Recommended Budget for Fiscal Year 2020-2021 be amended to reflect a One Hundred Fifty-Five Thousand Dollars (\$155,000) increase in funding to The Department of Families, Children, Youth and Recreation for after school recreation programs to be used to create such programs in the Hartford Public School's community schools, in conjunction with the Board of Education, so recreation programs can be provided to our youth during the academic school year in all of our neighborhoods in addition to those programs provided at Parker Memorial and Arroyo Recreation Center. Funding is taken from The Hartford Police Department Reduction; and be it further

RESOLVED, That the Mayor's Recommended Budget for Fiscal Year 2020-2021 be amended to reflect an increase in budget of Two Hundred Thousand Dollars (\$200,000) for The Department of Health and Human Services for two health inspectors. Funds were allocated from The Hartford Police Department Reduction; and be it further

RESOLVED, That the Mayor's Recommended Budget for Fiscal Year 2020-2021 be amended to reflect an increase of One Hundred and Twenty Thousand Dollars (\$120,000) for the Department of Development Services, License and Inspections, to be used to add an additional Housing Inspector. These funds were taken from The Hartford Police Department Reduction.

Noel F. McGyegor, Jr. City Clerk

Attest:



Maly D. Rosado, Council President Thomas J. Clarke II, Majority Leader Wildaliz Bermúdez, Councilwoman John Q. Gale, Councilman Nick Lebrón, Councilman Joshua Michtom, Councilman Marilyn B. Rossetti, Councilwoman James Sánchez, Councilman Shirley Surgeon, Councilwoman

Noel F. McGregor, Jr, Town and City Clerk

June 11, 2020

This is to certify that at a RECESSED meeting of the Court of Common Council, June 10, 2020, the following RESOLUTION was passed AS AMENDED.

FINANCIAL RESOLUTION WFP # 2

RESOLVED, That the Mayor's Recommended Budget for Fiscal Year 2020-2021 be amended to reflect an INCREASE of \$25,000 to the Hartford Public Library (HPL), to go towards but not limited to the acquisition of translation equipment, translation service of city communication community outreach (as expressed by the Mayor's Office), and translation at HPL community meetings/events, as requested by respective residents of Hartford's immigrant community whose primary language is not English and be it further;

RESOLVED, That the Mayor's Recommended Budget for Fiscal Year 2020-2021 be amended to reflect a DECREASE of \$25,000 in the Bank Charges Line (5352206) of the Custody of Funds Budget of the Treasurer's Office.

Attest:

Noci F. McGregor, Ir.

City Clerk



CITY OF HARTFORD 550 MAIN STREET HARTFORD, CONNECTICUT 06103

Maly D. Rosado, Council President Thomas J. Clarke II, Majority Leader Wildaliz Bermúdez, Councilwoman John Q. Gale, Councilman Nick Lebrón, Councilman Joshua Michtom, Councilman Marilyn E. Rossetti, Councilwoman James Sánchez, Councilman Shirley Surgeon, Councilwoman

Noel F. McGregor, Jr, Town and City Clerk

June 11, 2020

This is to certify that at a RECESSED meeting of the Court of Common Council, June 10, 2020, the following RESOLUTION was passed.

FINANCIAL RESOLUTION WFP # 3

RESOLVED, That the Mayor's Recommended Budget for Fiscal Year 2020-2021 be amended to reflect an INCREASE of \$400,000 to Department of Children, Family Recreation budget for purposes of providing more funding for early learning centers; and be it further

RESOLVED, That the Mayor's Recommended Budget for Fiscal Year 2020-2021 be amended to reflect a DECREASE of \$400,000 in the Debt Service Budget reflecting a decrease in the Pay Go Capex Reserve (591047).

Attest:

voel F. McCregor, Jr. City Clerk



CITY OF HARTFORD 550 MAIN STREET HARTFORD, CONNECTICUT 06103

Maly D. Rosado, Council President Thomas J. Clarke II, Majority Leader Wildaliz Bermúdez, Councilwoman John Q. Gale, Councilman Nick Lebrón, Councilman Joshua Michtom, Councilman Marilyn E. Rossetti, Councilwoman James Sánchez, Councilman Shirley Surgeon, Councilwoman

Noel F. McGregor, Jr, Town and City Clerk

June 11, 2020

This is to certify that at a RECESSED meeting of the Court of Common Council, June 10, 2020, the following RESOLUTION was passed.

FINANCIAL RESOLUTION HARTFORD PARTY #1

RESOLVED, That the Mayor's Recommended Budget for Fiscal Year 2020-2021 be amended to reflect an INCREASE of \$6,000 in the Community Impact budget of the Non-Operating Department Expenditures budget which shall be used specifically to fund honorarium for the City's appointed honorary positions created in Section 2-178 of our Ordinances (Poet Laureate, Troubadour, Storyteller, Commentator, Flow Artist and Earth Artist). Ordinances; and be it further

RESOLVED, That the Mayor's Recommended Budget for Fiscal Year 2020-2021 be amended to reflect a DECREASE of \$6,000 in the Bank Charges line (535206) of the Custody of Funds budget of the Treasurer's Office.

Attest:

ioel F. McGregor, Jr. City Clerk



CITY OF HARTFORD 550 MAIN STREET HARTFORD, CONNECTICUT 06103

Maly D. Rosado, Council President Thomas J. Clarke II, Majority Leader Wildaliz Bermúdez, Councilwoman John Q. Gale, Councilman Nick Lebrén, Councilman Joshua Michtom, Councilman Marilyn E. Rossetti, Councilwoman James Sánchez, Councilman Shirley Surgeon, Councilwoman

Noel F. McGregor, Jr, Town and City Clerk

June 11, 2020

This is to certify that at a RECESSED meeting of the Court of Common Council, June 10, 2020, the following RESOLUTION was passed.

NON-FINANCIAL RESOLUTION DEMS # 1

RESOLVED, That the Hartford Court of Common Council finds the assumptions and projections in the proposed five-year plan to be reasonable and that such plan provides a sound baseline for planning for the City's continuing fiscal stability and operational needs, recognizing that ongoing and continuous actions and decisions with respect to expenditures and revenues will be required; and be it further

RESOLVED, That the Common Council hereby approves the five-year plan as contained in the City's Fiscal Year 2021 Budget for the period covering Fiscal Year 2021 through Fiscal Year 2025.

Attest:
Noel F. McGregor, Jr.



CITY OF HARTFORD 550 MAIN STREET HARTFORD, CONNECTICUT 06103

Maly D. Rosado, Council President Thomas J. Clarke II, Majority Leader Wildaliz Bermúdez, Councilwoman John Q. Gale, Councilman Nick Lebrón, Councilman Joshua Michtom, Councilman Marilyn E. Rossetti, Councilwoman James Sánchez, Councilman Shirley Surgeon, Councilwoman

Noel F. McGregor, Jr, Town and City Clerk

June 11, 2020

This is to certify that at a RECESSED meeting of the Court of Common Council, June 10, 2020, the following RESOLUTION was passed.

NON-FINANCIAL RESOLUTION DEMS # 2

RESOLVED, Authorizing the City of Hartford to allocate \$30,000 dollars from the Capital Improvement Project funds to the Hartford's Solid Waste Task force for Waste Management studies.

Attest:

oel F. Metaregor, Jr. City Clerk



CITY OF HARTFORD 550 MAIN STREET HARTFORD, CONNECTICUT 06103

Maly D. Rosado, Council President Thomas J. Clarke II, Majority Leader Wildaliz Bermúdez, Councilwoman John Q. Gale, Councilman Nick Lebrón, Councilman Joshua Michtom, Councilman Marilyn E. Rossetti, Councilwoman James Sánchez, Councilman Shirley Surgeon, Councilwoman

Noel F. McGregor, Jr, Town and City Clerk

June 11, 2020

This is to certify that at a RECESSED meeting of the Court of Common Council, June 10, 2020, the following RESOLUTION was passed.

NON-FINANCIAL RESOLUTION WFP # 2

RESOLVED, That the Hartford Court of Common Council receive an audit by the City of Hartford Human Resources Department regarding the job descriptions and titles of employees in the Department of Public Works- Equipment Service Area.

Attest:

Noel F. New regor, Jr. City Clerk



CITY OF HARTFORD 550 MAIN STREET HARTFORD, CONNECTICUT 06103

Maly D. Rosado, Council President Thomas J. Clarke II, Majority Leader Wildaliz Bermúdez, Councilwoman John Q. Gale, Councilman Nick Lebrón, Councilman Joshua Michtom, Councilman Marilyn E. Rossetti, Councilwoman James Sánchez, Councilman Shirley Surgeon, Councilwoman

Noel F. McGregor, Jr, Town and City Clerk

June 11, 2020

This is to certify that at a RECESSED meeting of the Court of Common Council, June 10, 2020, the following RESOLUTION was passed.

NON-FINANCIAL RESOLUTION WFP # 3

RESOLVED, That the Mayor's Recommended Budget for Fiscal Year 2020-2021 be amended to reflect a decrease of \$15,000, currently budgeted for Councilman Michtom's stipend (Court of Common Council, 00112); and be it further

RESOLVED, That the Mayor's Recommended Budget for Fiscal Year 2020-2021 be further amended to reflect an increase of \$15,000, distributed on a pro rata basis, to the salaries or wages of all City Council Executive Assistants, such that the portion of the monies be divided and paid to them in proportion to the percentage of a full work week for which they are routinely paid from Council funds.

Attest:

el F. McCregor, Jr. City Clerk



Maly D. Rosado, Council President Thomas J. Clarke II, Majority Leader Wildaliz Bermúdez, Councilwoman John Q. Gale, Councilman

Nick Lebrón, Councilman Joshua Michtom, Councilman Marilyn E. Rossetti, Councilwoman James Sánchez, Councilman Shirley Surgeon, Councilwoman

Noel F. McGregor, Jr, Town and City Clerk

June 11, 2020

This is to certify that at a RECESSED meeting of the Court of Common Council, June 10, 2020, the following RESOLUTION was passed.

NON-FINANCIAL RESOLUTION HARTFORD PARTY # 1

RESOLVED, That the Mayor's Recommended Budget for Fiscal Year 2020-2021 be amended to reflect that of the One Million Dollars of re-allocated funds in the Police Department budget, that portion directed towards training shall include the following considerations:

- Funding for additional screening of applicants to the police force to insure that those with inherent racial bias and/or inadequate conflict resolution skills are not accepted; and
- Funding for Continuing Police Education (CPE) designed to provide each officer on an annual basis with a minimum amount of hours of cultural competency and mental health training, and de-escalation and conflict resolution training; and
- Funding for Career Development specifically to provide review courses designed to assist minority officers in the taking of all promotional exams; and
- Funding for additional trauma counseling to all officers who may be involved in any traumatic event.

Attest:

Noel F. McGregor, Jr. City Clerk



CITY OF HARTFORD 550 MAIN STREET HARTFORD, CONNECTICUT 06103

Maly D. Rosado, Council President Thomas J. Clarke II, Majority Leader Wildaliz Bermúdez, Councilwoman John Q, Gale, Councilman Nick Lebrón, Councilman Joshua Michtom, Councilman Marilyn E. Rossetti, Councilwoman James Sánchez, Councilman Shirley Surgeon, Councilwoman

Noel F. McGregor, Jr, Town and City Clerk

June 11, 2020

This is to certify that at a RECESSED meeting of the Court of Common Council, June 10, 2020, the following RESOLUTION was passed.

NON-FINANCIAL RESOLUTION HARTFORD PARTY #3

RESOLVED, That the Mayor's Recommended Budget for Fiscal Year 2020-2021 be amended to reflect that the One Hundred Fifty-Five Thousand Dollars (\$155,000) increase in funding for The Department of Children and Families for after school recreation programs shall be used to create such programs in the City elementary schools in conjunction with the Board of Education so that recreation programs may be provided to our youth during the school year in all our neighborhoods in addition to those programs provided at Parker Memorial and the Arroyo Center with initial emphasis on the non-magnet neighborhood schools.

Attest:

oct F. MeGregor, Jr. City Clerk

REPLACEMENT FOR AGENDA ITEM #21

SUPPLEMENTAL AGENDA

Monday, June 22nd, 2020

Item #2a: Financial Resolution Dems #1 – By a vote of 9-0, Council passed the resolution to DECREASE \$260,000 from the General Fund under the Pay Outside Agencies and other Program – Contingency, Row 1674 line item \$22006. Mayor has disapproved whole amount.

Item #2b: Financial Resolution WFP #3 – By a vote of 7-2, Council passed the resolution to DECREASE \$400,000 in the Debt Service Budget for Pay Go Capex Reserve (591047). Mayor has disapproved whole amount.

Item #2c: Financial Resolution Hartford Party #1 – By a vote of 7-2, Council passed the resolution to DECREASE \$6,000 in the Bank Charges line (535206) of the Custody of Funds budget of the Treasurer's Office. Mayor has disapproved whole amount.

Item #2d: Financial Resolution WFP #2 - By a vote of 7-2, Council passed the resolution to DECREASE \$25,000 in the Bank Charges Line (5352206) of the custody of Funds Budget of the Treasurer's Office. Mayor has disapproved whole amount.

<u>Item #2e: Financial Resolution Dems #1</u> – By a vote of 9-0, Council passed the resolution to INCREASE \$50,000 to the CIP line item 589271 for the Hartford Decides program. <u>Mayor has disapproved</u>, but offers a partial reduction to \$40,000.

<u>Item #2f: Financial Resolution Dems #1</u> – By a vote of 9-0, Council passed the resolution to INCREASE \$50,000 to the Hartford Police Department to support the PAL program. <u>Mayor has</u> <u>disapproved whole amount.</u>

Item #2g: Financial Resolution Dems #2 – By a vote of 9-0, Council passed the resolution to INCREASE \$50,000 to the Office of Corporation Counsel for a stipend for the Civilian Police Review Board. Mayor has disapproved whole amount.

Item #2h: Financial Resolution Dems #1 – By a vote of 9-0, Council passed the resolution to INCREASE \$60,000 to the Hartford City Council, Row 47 line item 112001 for Civic Engagement and Cultural Affairs. Mayor has disapproved, but offers a partial reduction to \$45,000.

REPLACEMENT FOR AGENDA ITEM #21

Item #2i: Financial Resolution WFP #3 – By a vote of 7-2, Council passed the resolution to INCREASE \$400,000 to the Department of Families, Children, Youth, and Recreation for purposes of providing more funding for Early Learning Centers. Mayor has disapproved, but offers a partial reduction to \$100,000.

Item #2j: Financial Resolution Dems #1 – By a vote of 9-0, Council passed the resolution to INCREASE \$75,000 to the Hartford City Council, Row 47 line item 112001 for the Charter Revision Commission. Mayor has disapproved, but offers a partial reduction to \$40,000.

Item #2k: Financial Resolution WFP #2 - By a vote of 7-2, Council passed the resolution to INCREASE \$25,000 to the Hartford Public Library (HPL), to go towards but not limited to acquisition of translation equipment, translation service of city communication community outreach (as expressed by the Mayor's Office), and translation at HPL community meetings/events, as requested by respective residents of Hartford's immigrant community whose primary language is not English. Mayor has disapproved, but offers a partial reduction to \$10,000.

Item #21: Financial Resolution Dems #1 – By a vote of 9-0, Council passed the resolution to INCREASE \$150,000 to the Town Clerk's Office, Deputy Town Clerk, Row 72 line item 117001. Mayor has disapproved whole amount.

Item #2m: Financial Resolution Dems #2 – By a vote of 9-0, Council passed the resolution to INCREASE \$200,000 to the Department of Health and Human Services for two health inspectors. Mayor has disapproved, but offers a partial reduction to \$160,000.

Item #2n: Financial Resolution Dems #2 – By a vote of 9-0, Council passed the resolution to INCREASE \$120,000 to the Department of Development Services, License and Inspections, to be used to add an additional housing inspector. Mayor has disapproved, but offers a partial reduction to \$95,000.

Item #20: Financial Resolution Hartford Party #1 – By a vote of 7-2, Council passed the resolution to INCREASE \$6,000 in the Community Impact budget of the Non-Operating Department Expenditures budget which shall be used specifically to fund honorarium for the City's appointed honorary positions created in Section 2-178 of our Ordinances. Mayor has disapproved, but offers a partial reduction to \$5,000.



Budget Policies Section



BUDGET POLICIES, FINANCIAL STRUCTURE AND BUDGET PROCESS

1. BUDGET POLICIES

The overall goal of the City of Hartford's strategic plan is to establish and maintain effective management of the City's financial resources. The following section outlines the policies used to guide the preparation and management of the City's annual budget. This section contains a summary of policies pertaining to the operating budget, capital budget, expenditures, revenues, financial accounting, cash management/investment and debt.

As part of the annual operating budget process, the City of Hartford will appropriate a General Fund Budget and a Capital Budget.

Operating Budget Policies

Preparation of the City's operating budget is guided by the following policies:

- The General Fund Budget (1001) is adopted by the Court of Common Council and must be balanced each year. Revenues from all sources must equal the sum of budgeted expenditures.
- The City of Hartford maintains a reasonable level of unassigned fund balance to help mitigate any unforeseen expenditures or revenue shortfalls as well as ensuring that adequate cash flow is available to meet the cost of operations. This also contributes to the City maintaining a favorable bond rating.
- Requests for expenditure allocations are considered in conjunction with measurable performance criteria. Expenditures are approved or rejected on the basis of planned levels of performance.
- General Fund revenues and expenditures are projected on a five-year financial forecast.

Capital Improvement Fund Policies

Preparation of the City's capital budget is guided by the following policies:

- A five-year program for infrastructure capital improvements is prepared annually. The plan identifies anticipated funding sources.
- Capital projects are financed through the issuance of bonds, grants, contributions and appropriations from the General Fund,
 Capital Project Fund and State and federal revenues.
- The City will coordinate the development of the Capital Improvement Fund budget with the development of the operating budget.
- The City will preserve its assets at a level adequate to protect the capital investment and minimize future maintenance and replacement costs.
- The City will establish the appropriate mix of debt and other financing sources in the funding of capital projects.

Revenue Policies

The City's revenue programs are administered by the Office of Management, Budget and Grants according to principles that balance the City's need for revenue to maintain current operations of the City and the community's ability to provide the necessary financial resources. The revenue policies that guide the City are outlined below:

- The City will maintain a broad revenue base; that is, diversified revenue sources will be established and maintained in order to distribute the revenue responsibility equitably and protect the City from short-term fluctuations in any one revenue source.
- In order to fulfill funding needs without excessive dependence on property taxes, the City will attempt to enlarge the revenue base by seeking new revenue sources. Efforts will be made to work individually, as well as with statewide groups, to encourage the State of Connecticut to adopt legislation that will enhance local government revenues.
- The City will implement user fees in all areas where feasible and productive, as well as, set fees at levels related to the costs of providing the services. User fees will be reviewed annually as part of the budget process and will be adjusted accordingly to maintain or move incrementally closer to full coverage.
- As deemed appropriate, the City will establish self-supporting enterprise funds where anticipated revenues will offset or exceed projected expenses.
- The City will maintain effective collection systems and implement aggressive enforcement strategies in order to maximize revenues from available sources.

Financial Accounting Policies

In developing and evaluating the City's accounting system, consideration is given to the effective implementation of financial accounting policies, and specifically, the adequacy of internal controls. Internal accounting controls are designed to provide reasonable, but not absolute, assurance regarding the safeguarding of assets against loss from unauthorized use or disposition, as well as the reliability of financial records for preparing financial statements and maintenance of accountability for assets.

The Finance Department is responsible for the preparation and fair presentation of annual financial statements of the governmental and business type activities, the discretely presented component unit, and each major fund of the City. These financial statements are audited annually by an external accounting firm and conducted in conformance with generally accepted audit standards in the United States of America to obtain reasonable assurance that the financial statements are free of material misstatement whether due to fraud or error.

As a recipient of federal and State assistance, the City is also responsible for ensuring that an adequate internal control structure is in place to secure compliance with applicable laws and regulations related to those programs. This internal control structure is subject to periodic evaluation by the internal audit staff as well as by management.

The City also maintains budgetary controls to ensure compliance with legal mandates. The Finance Department, in conjunction with the Office of Management, Budget and Grants, monitors expenses and revenues and prepares financial reports for the Mayor and Court of Common Council.

Cash Management/Investment Policies

- Scope of Policy The City's cash management/investment policy covers all City funds except pension funds, which are guided by a separate policy adopted by the Pension Commission. Under the City Charter, investment of all City funds, including the pension fund, is the responsibility of the City Treasurer.
- Policy Objectives The primary policy objective is the preservation and safety of principal. Secondary objectives include
 adequate liquidity to provide cash as needed and rate of return on investments.
- Allowable Investments It is the policy of the City, consistent with State and federal statutes, to limit short-term investments to:
 - United States Treasury Bills, Notes and Bonds
 - Certificates of Deposit
 - State of Connecticut Treasurer's Short-Term Investment Fund (STIF)
- Risk Controls To ensure liquidity and reduce market risks, investments have maturity dates at or prior to the time cash is
 projected to be required to meet disbursement needs.
- Collateralization Collateralization is used to secure Certificates of Deposits and to secure Demand Deposits.

Debt Policies

The following policies on the use of long-term and short-term debt represent the City's long-standing practice in the field of municipal finance. They are included in the annual Capital Budget and are reinforced by the City Charter and Code:

- General obligation bonds are typically issued to finance traditional public improvements.
- Revenue bonds may be used within statutory parameters only to finance those special projects or programs which directly support the City's long-term economic development or for services that are clearly self-supporting and revenue generating.
- The City's overall debt structure, including overlapping debt, should fall well within statutory limits and should decrease as rapidly as is financially feasible.
- Short-term debt may be used to provide interim cash flow, to facilitate the timing of bond sales, to avoid locking in high long-term interest rates during periods of market turmoil or to partially finance projects whose final cost is uncertain. It is not to be used to defer the operating budget impact of bonded debt service or to speculate with market rates.
- In planning and structuring each bond sale, balanced consideration should be given to each of the following objectives:
 - a) Providing cash in advance to meet project expenses;
 - b) Spreading debt service and other capital increases evenly to minimize the impact on the General Fund;
 - c) Minimizing net borrowing costs; and
 - d) Minimizing the impact of debt service and other capital payments on annual cash flow.

- Whenever possible, capital costs should be financed by means other than borrowing. In addition to seeking funding from local, State and federal or other sources, the City should also consider utilizing pay-as-you-go methods such as regular contributions from the General Fund, build-up of a reserve fund, down payments from operating funds and inclusion of smaller projects in the General Fund.
- Full disclosure of all material information concerning the City's financial position will be made to the public. Official statements
 prepared for each bond sale will be prepared in accordance with mandated guidelines and the annual financial report will
 continue to conform to the highest national standards, to State statutes, and to generally accepted accounting principles and
 reporting practices.
- Debt should be evaluated annually to determine the potential benefit of future interest cost savings by refinancing bond issues.

2. FINANCIAL STRUCTURE

The City's accounting system is organized and operated on the basis of funds, each of which is a separate accounting entity. Each fund is accounted for with a set of self-balancing accounts comprised of assets, liabilities, deferred inflows/outflows, fund balance, revenues and expenditures or expenses, as appropriate, other financings sources/uses or non-operating income, as appropriate. Resources are allocated to the individual funds upon the approval of the Court of Common Council for specific purposes. The funds are grouped into nine broad categories (Governmental, Proprietary, and Fiduciary), and are classified into 11 types. The fund types are designated as major or non-major funds. The types of funds that the City utilizes are as follows:

Governmental Funds

- **General Fund** The General Fund is the primary operating fund of the City. It is used to account for all the financial transactions and resources, except those that are required to be accounted for in a separate fund.
- Special Revenue Funds Special Revenue funds are used to account for revenues restricted or committed to expenditures for specific purposes including:
 - Miscellaneous Grants Fund The fund is comprised of intergovernmental and private grants. This fund includes
 grants received from the federal government, the State of Connecticut, and various non-governmental resources.
 Also included is the Section 8 Housing Program, which provides housing assistance payments under four grants
 received from the Department of Housing and Urban Development (HUD).
 - Health Grants Fund This fund is comprised of intergovernmental and private grants to support healthcare initiatives.
 The fund is administered by the City's Health and Human Services Department for community health and clinic services.
 - Community Development Block Grant (CDBG) Fund The entitlement grant is received from the Department of Housing and Urban Development (HUD). This federally-funded grant is used for housing and community development activities under the Community Development Act of 1974. It serves the low- and moderate-income residents of Hartford.
 - Home Program Fund This grant fund is received from the Department of Housing and Urban Development (HUD). The fund was established under the National Affordable Housing Act of 1990. The purpose of the Home Program is to expand the supply of decent, affordable housing for low-income families.
- Debt Service Fund The Debt Service Fund is used to account for the payment of principal and interest on the City's general long-term debt.
- Capital Projects Funds Capital Projects funds are used to account for the planning, acquisition and construction improvements of major capital facilities, except for those accounted for in proprietary fund types
 - Technology and Vehicle Replacement Funds These funds have been established to fund the replacement of the City's vehicle fleet, as it ages, and the City's technology leases.
- Permanent Funds Permanent funds are used to report resources that are legally restricted to the extent that only earnings
 and not principal may be used for purposes that support the City's programs.

Proprietary Funds

• Enterprise Funds - Enterprise funds are used to account for the operations of the Hartford Parking Authority, Hartford Stadium Authority, as well as the City golf courses, which are financed and operated in a manner similar to private business enterprises where costs are financed or recovered primarily through user charges.

• Internal Service Fund - Internal service funds account for the financing of goods or services provided by one department to other departments or agencies for the City on a cost reimbursement basis. The City's reported self-insurance funds include Employee Health Benefits, Workers' Compensation, and Liability and Property Damage, as well as account for the centralized operations of Metro Hartford Innovation Services.

Fiduciary Funds

- Pension Trust Funds (MERF) These funds are derived from employee and employer pension contributions, and earnings
 on investments. These funds account for defined benefit plans that are funded and valued according to standards set by the
 Pension Commission.
- Trust and Agency Funds These funds account for resources and situations for which the City is acting as a collecting/ disbursing agent or as a trustee. These include expendable trusts, non-expendable trusts, pension trusts and agency funds.

Basis of Accounting

The City's financial records for the governmental funds are maintained on a modified accrual basis, which records revenues in the accounting period in which they become available and measurable. Expenditures are recognized in the accounting period in which the fund liability is incurred, except for general long-term debt which is recognized when due. Unencumbered appropriations in the General Fund lapse at the year-end (but not in the capital projects funds), and outstanding encumbrances are recorded as assigned fund balance, thereby providing authority to complete these transactions.

The full accrual basis of accounting is used for the proprietary and fiduciary funds. Their revenues, including investment earnings, are recognized when earned and their expenses are recognized when incurred.

The Finance Department maintains centralized budgetary control of disbursements and encumbrances against appropriations, by major program of activity and by principal object of expenditure. The Board of Education is controlled only as to total appropriations.

Measurement Focus

The measurement focus determines what transactions are recognized in the funds, in contrast to the basis of accounting, which determines when transactions are recognized in the funds. The governmental funds use the current financial resources measurement focus. Under the current financial resources measurement focus, the emphasis is on increases and decreases in spendable resources in the reporting period. Long-term assets and liabilities are not recorded in governmental funds.

Funds Using Flow of Current Financial Resources	Funds Using Flow of Economic Resources
General	Enterprise
Special Revenue	Internal Service
Capital	Pension
Debt Service	Investment Trust
Permanent	Private Purpose
	Agency

The economic resource measurement focus measures both current and long-term assets and liabilities and is the measurement focus of commercial businesses. A statement of net position prepared on the economic resource focus reports the balances in fixed assets and liabilities. The accrual basis of accounting is utilized in these situations and has revenue recognized when it is earned and expected to be realized and recognizes expenses when related goods or services are used up.

Basis of Budgeting

The City of Hartford does not distinguish between Basis of Budgeting and Basis of Accounting in most cases. The principles set forth as the Basis of Accounting are strictly observed in the budgeting process. A fund's Basis of Budgeting and Basis of Accounting determine when a transaction or event is recognized within a fund's operating statement. For example, the General Fund Revenue Budget references financial resources when they are measurable and available. Expenses are budgeted when they are expected to be incurred.

Funds and Their Basis of Budgeting and Accounting

Modified Accrual	Full Accrual
General	Enterprise
Special Revenue	Internal Service
Capital	Pension
Debt Service	Trust and Agency
Permanent	

3. BUDGET PROCESS

The City of Hartford's fiscal year begins July 1st and ends June 30th.

The annual budget is an estimated fiscal plan, which presents the programs and services to be provided to the community. The budget also provides presentations of governmental policy, especially the implementation of policy changes. The Mayor's Strategic Plan, in particular, identifies the City's major goals and objectives and the intended means of achieving them.

- Departmental budget projections for the ensuing fiscal year are received from Department Heads from November through February.
- A Budget Kick-Off meeting is held January or February for Department Heads to receive Citywide goals for the ensuing fiscal year.
- By the third Monday in April, the Mayor must submit to the City Council (Council) a recommended operating budget for the fiscal year commencing the following July 1st. The operating budget includes proposed expenditures and the means of financing them.
- Through direction of the Mayor and the Council, open meetings and public hearings are held to obtain residents' and taxpayers' comments on the Recommended Budget.
- The Council modifies the budget by resolution (except revenues, debt service and other capital, and pension requirements), and then submits the budget as amended to the Mayor for certification.
- The Mayor may approve, reduce, and/or disapprove the Council's budget modifications (resolutions) within 48 hours.
- Upon action by the Mayor, Council has until May 31 to adopt the budget, the Appropriation Ordinance, the Tax Levy Ordinance, the Capital Improvement Plan Ordinance and any other ordinances that may relate to adopting the budget. If it fails to adopt the budget by that date, the budget as adopted in the preceding fiscal year, as adjusted by the amount necessary to meet the funding requirement of the Pension Commission and legally and contractually required increases, as certified by the Finance Director, shall be deemed to be the budget of the City for the ensuing fiscal year and expenditures shall be made in accordance therewith. The Council shall thereupon adopt the appropriation ordinance and the ordinance making a tax levy in accordance with the budget adopted.¹

Transfer, Additional and Lapse of Appropriations During the Fiscal Year

- Transfers of Appropriations The Mayor may at any time transfer any unencumbered appropriation balance or portion thereof from one (1) classification of expenditure to another within the same department, office or agency. At the request of the Mayor, the Council may by resolution transfer any unencumbered appropriation balance or portion thereof from one (1) department, office or agency to another, except that no funds may be transferred from the funds appropriated to the Board of Education.
- Additional Appropriations Appropriations in addition to those contained in the budget, except for the purpose of meeting a
 public emergency as provided in Chapter IV, section 2(n), shall be made only on the recommendation of the Mayor and only
 if the Director of Finance certifies that there is available General Fund surplus sufficient to meet such appropriation.
- Appropriations to Lapse at Close of Fiscal Year Any portion of an annual appropriation remaining unexpended and unencumbered at the close of the fiscal year shall lapse.

¹ Hartford Municipal Code Part 1, Charter of the City of Hartford, CT, Chapter X, Section 5.

Budget Preparation Calendar for Fiscal Year 2021

DATE ¹	ACTION
July 1, 2020	Fiscal year 2021 begins.
October 21, 2020	Capital Improvement Plan Budget guidelines distributed.
November 16, 2020	Departments submit their Fiscal Years 2022-2026 Capital Improvement Plan project proposals.
December 28, 2020	Department Heads submit revenue estimates to the Office of Management, Budget and Grants.
January 29, 2021	Elected and appointed officials and Department Heads submit final budget requests to the Office of Management, Budget and Grants.
February 26, 2021 - March 16, 2021	The Mayor and Department Heads hold budget hearings on City departments' budget requests.
April 6, 2021	Board of Education holds a workshop on Fiscal Year 2022 Submitted Budget.
April 19, 2021	Mayor submits the Mayor's Fiscal Year 2022 Recommended Budget to the Court of Common Council through the Town & City Clerk.
April 27, 2021	Court of Common Council holds public hearings on the Mayor's Recommended Budget no less than seven days and no more than ten days after submission.
May 10, 2021	Council recesses its regular meeting to reconvene at a time to be determined.
May 12, 2021	Council reconvenes to begin budget deliberations.
May 21, 2021	The last day for Council to amend the Mayor's Budget for submission back to the Mayor.
May 31, 2021	Last day for the Court of Common Council to adopt the Budget, Appropriation Ordinance and Tax Levy Ordinance. Otherwise the Budget as certified by the Mayor shall be deemed to be the Adopted Budget.
June 30, 2021	End of fiscal year 2021.

¹ All dates are subject to change





General Information

Introduction

First settled in 1623 as a Dutch trading post called the "House of Hope," the City of Hartford is now a place of growth and opportunity for a widely diverse population. The City combines a rich blend of history, culture, and architectural gems with a progressive attitude toward business, education and neighborhood economic development. Hartford is home to such internationally known treasures as the Wadsworth Atheneum, the nation's first public museum. Other spectacular historical and performing arts attractions include, but are not limited to, the Mark Twain House, Hartford Stage, Bushnell Memorial Hall and The Artists Collective. Companies such as Aetna, Travelers, and The Hartford Financial Services Group have their roots here, in addition to industrial giants like Raytheon Technologies. Today the City is experiencing a resurgence, as evidenced by development in the Front Street District, the relocation of a University of Connecticut branch to the City and the State of Connecticut's purchase of office space in downtown Hartford. To find out more about the City of Hartford please visit us at www.hartford.gov.

Hartford, the Capital City of Connecticut, was founded in 1636. **The Connecticut Colony's Fundamental Orders, adopted in Hartford in 1639, was the first document in history to establish a government by the consent of the people.** The City of Hartford was incorporated in 1784 and its Charter was adopted on May 1, 1947, introducing a Council-Manager form of government. An ordinance adopting a revision and codification of the City of Hartford Charter became effective upon approval by the Mayor on July 10, 1990. The voters of the City amended the Charter on November 5, 2002 to provide for the Mayor as the chief executive officer of the City. The executive and administrative powers of the City are vested in the Mayor, except as otherwise provided by the Charter.

Elected officials of the City include the Mayor, Treasurer and nine City Council members. Terms of office are four years. The nine elected council members comprise the Court of Common Council. No more than six council members may be from the same political party. Council positions that become vacant during the four years are filled by majority vote of the Council until the next election. The authority of the Office of the Mayor comes from the City of Hartford Charter, Municipal Code and the State of Connecticut General Statutes. This power includes appointing the Chief Operating Officer, Corporation Counsel, the heads of all departments and all members of all boards, commissions, agencies, authorities and additional bodies of the City.

OFFICIALS OF THE CITY OF HARTFORD

ELECTED APPOINTED

<u>Mayor</u> Luke A. Bronin

Court of Common Council

Maly D. Rosado, Council President Thomas J. Clarke II, Majority Leader Wildaliz Bermúdez, Councilor John Q. Gale, Councilor Nick Lebron, Councilor Joshua Michtom, Councilor Marilyn E. Rossetti, Councilor James Sánchez, Councilor Shirley Surgeon, Councilor

> City Treasurer Adam Cloud

Registrars of Voters
Sheila N. Hall
Giselle Feliciano

Chief Operating Officer
Thea Montañez

Chief of Staff
Vasishth Srivastava

Corporation Counsel Howard Rifkin

Town & City Clerk Noel F. McGregor, Jr.

37-2

CITY DIRECTORY Officials, Department Heads and Directors

<u>Mayor</u> Luke A. Bronin

Telephone: (860) 757-9500

Office of the
Chief Operating Officer
Thea Montañez

Telephone: (860) 757-9500

<u>Chief of Staff</u> Vasishth Srivastava

Telephone: (860) 757-9500

Corporation Counsel Howard Rifkin

Telephone: (860) 757-9700

Board of Education Superintendent

Dr. Leslie Torres-Rodriguez

Telephone: (860) 695-8401

Hartford Public Library
Bridget Quinn-Carey

Telephone: (860) 695-6348

Court of Common Council

Maly D. Rosado, Council President Thomas J. Clarke II, Majority Leader Wildaliz Bermúdez, Councilor John Q. Gale, Councilor Nick Lebron, Councilor Joshua Michtom, Councilor Marilyn E. Rossetti, Councilor James Sánchez, Councilor Shirley Surgeon, Councilor Telephone: (860) 757-9560

Town & City Clerk
Noel F. McGregor, Jr.

Telephone: (860) 757-9751

Metro Hartford Innovation Services (MHIS)

Charisse Snipes (Interim)

Telephone: (860) 757-9482

Finance Leigh Ann Ralls

Telephone: (860) 757-9600

Assessment
John S. Philip

Telephone: (860) 757-9640

Tax Collector
Nancy S. Raich

Telephone: (860) 757-9630

City Treasurer
Adam Cloud

Telephone: (860) 757-9110

Chief Auditor

Craig S. Trujillo

Telephone: (860) 757-9950

Families, Children, Youth
and Recreation
Kimberly Oliver

Telephone: (860) 757-9535

Emergency Services and Telecommunications Susan Webster

Telephone: (860) 757-4050

Fire

Chief Reginald D. Freeman

Telephone: (860) 757-4500

<u>Police</u> Chief Jason Thody

Telephone: (860) 757-4000

Public Works
Michael Looney (Acting)

Telephone: (860) 757-9900

Registrars of Voters

Democratic, Giselle Feliciano
Republican, Sheila N. Hall
Telephone: (860) 757-9830

Development Services

I. Charles Mathews (Acting)

Telephone: (860) 757-9077

Human Resources
Thulani LeGrier

Telephone: (860) 757-9800

Health and Human Services
Liany Arroyo

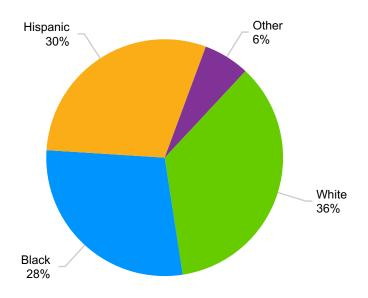
Telephone: (860) 757-4700

Office of Management, Budget and Grants

Robert Dakers (Interim) Telephone: (860) 757-9550

City Employment Demographic Information

Includes 1,333 full-time and 268 part-time employees as of April 1, 2020



Source: City of Hartford Department of Human Resources

Physical Description

Land Area: 17.4 square miles

Location: 41.77° north latitude and 72.67° west longitude

Average Monthly Temperatures:	July (warmest)	Hi: 84
(degrees F)		Low: 65
	January (coldest)	Hi: 36
		Low: 18
Average Monthly Precipitation:	October (wettest)	4.1
(inches)	February (driest)	2.8

Source: The Weather Channel, 2019

--%

Land Cover (2015):	Developed	71.9%
	Turf & Grass	10.9%
	Other Grasses & Agriculture	2.4%
	Deciduous Forest	7.4%
	Coniferous Forest	1.9%
	Water	3.9%
	Non-Forested Wetland	0.1%
	Forested Wetland	0.3%
	Tidal Wetland	—%
	Barren	0.6%

Source: University of Connecticut, Center for Land Use Education and Research, 2020

Utility Right-of-Way

Transportation

By Air	Bradley International Airport Located 15 minutes north of Hartford
By Train	Amtrak Located downtown at Union Station
By Train	CTrail - Hartford Line Located downtown at Union Station
By Bus	Peter Pan Bus Lines Located downtown at Union Station CTTRANSIT /CTFASTRAK Services the greater Hartford metro area Dash Shuttle Free downtown shuttle (see map below)

Driving Distances to Northeastern U.S. Cities (miles)					
Boston, MA	109				
New York City, NY	125				
Providence, RI	98				

Source: City of Hartford, 2019



See hartford.com

for restaurants, bars, attractions



stop 12

T Hartford Stage U Residence Inn Y Old State House

stop 13

V Radisson Hotel X Candlewood Suites YG Dunkin Donuts Stadium

stop 15

Y Old State House W The Spectra Z Riverfront Plaza

stop 1

A CT Science Center
B Hartford Marriott
C CT Convention Center
(connections to 30-BDL)

stop 2

D Front Street Attractions D UConn Hartford

stop 3

E Ancient Burying Ground F Wadsworth Atheneum G Hartford Public Library H Butler-McCook House

free shuttle route





Population & Demographics

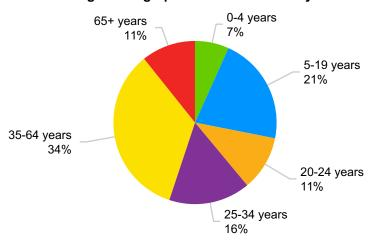
Population by Selected Calendar Year:

Year: 2000	2000	2010	2015	2018
Population:	121,578	124,775	124,795	123,628

For Calendar Year 2018	Number	Percentage (rounded)
Population by Age:		
0 - 4 Years	8,329	7%
5 - 19 Years	26,415	21%
20 - 24 Years	13,425	11%
25 - 34 Years	19,964	16%
35 - 64 Years	42,237	34%
65 Years and Over	13,258	11%
Population by Gender:		
Males	59,090	48%
Females	64,538	52%
Median Age:	31.5	
Population by Race: ^{1,2}		
White	45,169	36.5%
Black	50,596	40.9%
Asian	4,644	3.8%
Hawaiian Native/ Pacific Islander	209	0.2%
Native American	2,082	1.7%
Other/Multi-Race	28,869	23.4%
Population by Hispanic Origin: ¹		
Hispanic (any race)	55,074	44.5%
Non-Hispanic/Latino Ethnicity	68,554	55.5%

¹ Race and Hispanic origin guidelines established by U.S. Census Bureau

Age Demographics - Hartford County

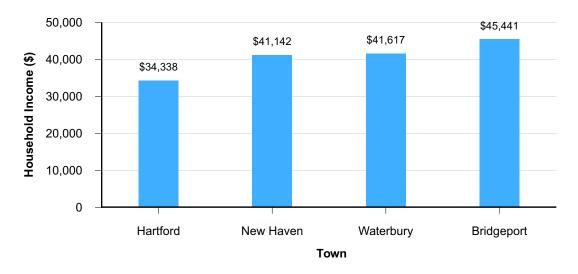


Source: U.S. Census Bureau, 2012-2016 American Community Survey 5-Year Estimates

² Due to survey methodology, the sum of individual category counts exceeds actual population

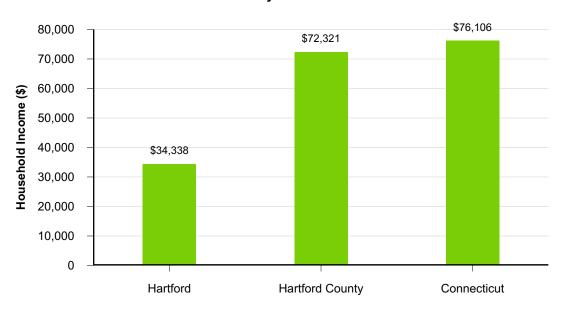
Economics

Median Household Income Comparison Among Similar CT Municipalities



Source: U.S. Census Bureau, 2014-2018 American Community Survey 5-Year Estimates

Hartford Median Household Income Compared to County and State



Source: U.S. Census Bureau, 2014-2018 American Community Survey 5-Year Estimates

Taxes

TEN HIGHEST TAXPAYERS (2019)							
NAME	REAL	PERSONAL	TOTAL	% OF GRAND LIST			
1 Eversource Energy Co.	\$12,136,110	\$172,846,450	\$184,982,560	4.6%			
2 Travelers Indemnity Co. & Standard Fire Ins. Co.	83,578,040	68,320,100	151,898,140	3.7%			
3 Aetna Life Insurance Company	78,086,680	48,325,670	126,412,350	3.1%			
4 Hartford Fire Insurance	70,781,024	48,000,310	118,781,334	2.9%			
5 RP Asylum LLC	72,425,499		72,425,499	1.8%			
6 Hartford Hospital	51,186,660	4,608,130	55,794,790	1.4%			
7 Mac-State Square LLC	49,000,000		49,000,000	1.2%			
8 LS Gold, LLC	44,860,830	146,760	45,007,590	1.1%			
9 Constitution Plaza Holding LLC	41,292,160	47,300	41,339,460	1.0%			
10 Hartford Steam Boiler Inspection & Ins.	31,635,800	6,654,980	38,290,780	0.9%			
TOTALS	\$534,982,803	\$348,949,700	\$883,932,503	22.0%			

Source: City of Hartford Tax Assessor's Office

Top Employers (2019)

Employer	Size Range		
Hartford Financial Svc Group	5,000 - 9,999 employees		
Hartford Hospital 5,000 - 9,999 employees			
Aetna Inc	1,000 - 4,999 employees		
Bankboston	1,000 - 4,999 employees		
Travelers Indemnity Co	1,000 - 4,999 employees		
Connecticut Children's Med Ctr 1,000 - 4,999 employees			
Institute of Living	1,000 - 4,999 employees		
St Francis Hospital & Med Ctr	1,000 - 4,999 employees		
City of Hartford Connecticut	1,000 - 4,999 employees		
Environmental Protection Dept	1,000 - 4,999 employees		

Source: CT Department of Labor, Labor Market Information, 2020

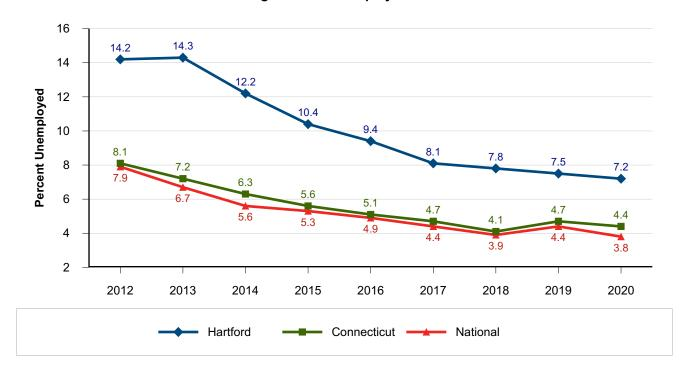
<u>Labor</u>

Hartford Labor Statistics

	2012	2013	2014	2015	2016	2017	2018	2019	2020
Total Labor Force	55,173	54,753	54,544	54,053	53,520	53,867	53,122	53,659	53,907
Employed	47,329	46,993	47,895	48,414	48,474	49,479	48,981	49,650	50,000
Unemployed	7,844	7,820	6,649	5,639	5,046	4,388	4,141	4,009	3,907
Unemployment Rate	14.2%	14.3%	12.2%	10.4%	9.4%	8.1%	7.8%	7.5%	7.2%

Source: CT Department of Labor, Labor Market Information, 2020

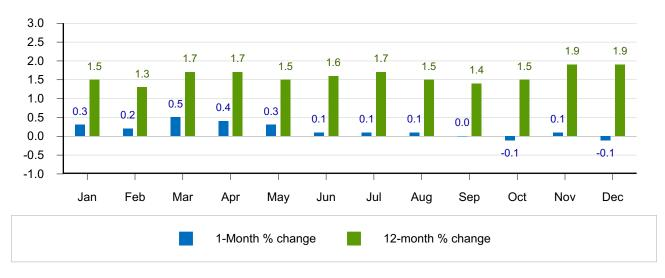
Average Annual Unemployment Rates



	2012	2013	2014	2015	2016	2017	2018	2019	2020
Hartford	14.2	14.3	12.2	10.4	9.4	8.1	7.8	7.5	7.2
Connecticut	8.1	7.2	6.3	5.6	5.1	4.7	4.1	4.7	4.4
National	7.9	6.7	5.6	5.3	4.9	4.4	3.9	4.4	3.8

Source: CT Department of Labor, Labor Market Information, 2020

NORTHEAST REGION CONSUMER PRICE INDEX: January - December 2019 Northeast region CPI-U 1-month and 12-month percent changes, all items indexed (not seasonally adjusted)



Source: Bureau of Labor Statistics, 2020

The Consumer Price Index (CPI) is a measure of the average change over time in the prices paid by urban consumers for a market basket of consumer goods and services.

Education

2018 Highest Education Level Attained for Hartford Residents Age 25 and Older

	Number	Percentage of City Population
High School Graduate	25,344	20.5%
Some College	13,130	10.6%
Associate Degree	4,860	3.9%
Bachelor's Degree	7,632	6.2%
Graduate or Professional Degree	5,061	4.1%

Source: U.S. Census Bureau, 2012-2016 American Community Survey 5-Year Estimates

Higher Education

Capital Community College
Hartford Seminary
Rensselaer, Hartford Campus
University of Saint Joseph - School of Pharmacy
Trinity College
University of Connecticut - Business Graduate Learning Center
University of Connecticut, Hartford Campus
University of Connecticut - School of Law

Hartford Public Schools (HPS)

Hartford public primary and secondary schools enroll over twenty thousand students. In addition to the Citywide schools, HPS offers regional Inter-District Magnet Schools with each having unique characteristics attracting parents and students who find these features responsive to their needs and interests.

Source: Connecticut State Department of Education 2020

Preschools

The City of Hartford operates three Early Learning Centers (ELCs) nationally accredited by the National Association for the Education of Young Children (NAEYC).

The ELCs provide early childhood learning and development services to infants, toddlers and preschool children.

Source: Department of Families, Children, Youth & Recreation, 2020

Libraries

Hartford Public Library

- · Central Library located downtown
- 7 additional branch locations throughout the City

Connecticut State Library

Source: Hartford Public Library 2020



Parks and Recreation

- Total Parks 46
- · Athletic Fields 70
- Total Acreage 2,260

Large Multi-Use Parks: Batterson Elizabeth Keney
Bushnell Goodwin Pope

Colt Hyland / Rocky Ridge Riverside

Public Golf Courses: Goodwin Park Golf Course Keney Park Golf Course

Source: Hartford Department of Public Works, 2020



Source: www.arrakeen.ch

Cultural Arts and Entertainment

Attractions

Charter Oak Cultural Center
Connecticut State Armory and Arsenal
Harriet Beecher Stowe Center
Infinity Music Hall & Bistro
Mark Twain House & Museum
Museum of Connecticut History

Old State House
Soldiers and Sailors Memorial Arch
Wadsworth Atheneum and Museum of Art

Bushnell Center for the Performing Arts
Connecticut Science Center

Connecticut Science Center

Hartford Stage

Hartford Symphony Orchestra

Real Art Ways

Riverfront Recapture

The Artists Collective Inc.

Theaterworks

The Mort and Irma Handel Performing Arts Center

Event Locations

Connecticut Convention Center Xfinity Theatre XL Center

Sports

- The Hartford Wolf Pack of the American Hockey League plays at the XL Center, which seats up to 16,000 fans.
- Beginning in 2015, the University of Connecticut Ice Hockey Team, part of Hockey East, began playing their conference home games at the XL Center.
- The University of Connecticut men's and women's basketball teams also make the XL Center their part-time home. Both teams have multiple National Championships.
- The Trinity College men's squash team has multiple National Championships.
- The much-celebrated AA Minor League Baseball team, the Hartford Yard Goats, plays at Dunkin' Donuts Park.
- Hartford Athletic, a United Soccer League Club (USL) launched in 2019, is based in Hartford, where home games are played at the historic Dillon Stadium under the shadows of the renowned Colt Armory.

Glossary of Terms

Α

ACCOUNT - A separate financial reporting unit. All budgetary transactions are recorded in accounts.

ACCOUNTING SYSTEM - The total set of records that are used to record, classify, and report information on the financial status and operation of an entity.

ACTIVITY - A task undertaken to achieve an output.

ADOPTED BUDGET - The budget for the ensuing fiscal year that has been approved by the Court of Common Council.

ALLOCATION - The distribution of available monies, personnel and equipment among various City departments, programs or centers.

ANNUAL BUDGET - An estimate of expenditures for specific purposes during the fiscal year and the proposed means (estimated revenues) for financing those programs.

APPROPRIATION - An authorization granted by a legislative body to make expenditures and incur obligations for specific purposes. Appropriations are usually limited in amount and to the time during which they may be expended.

ASSESSED VALUE - The fair market value placed upon real and personal property by the City as the basis for levying property tax.

ATTRITION - A reduction in the City's Workforce, as a result of resignations, retirements, terminations and any other reason for leaving the job.

AUDIT - A study of the City's accounting system to ensure that financial records are accurate and in compliance with all legal requirements for handling of public funds, including State law and City Charter.

В

BALANCED BUDGET - A budget in which the projected expenditure amount is equal to the projected revenue. The City of Hartford's City Charter mandates a balanced budget.

BOND - A certificate of debt issued by an entity, guaranteeing payment of the original investment (principle), plus interest, by a specified future date (maturity date). Bonds are used typically for long-term debt.

BOND ANTICIPATION NOTES - Short-term interest-bearing notes issued in anticipation of bonds to be issued at a later date.

BUDGET - A budget is a plan for the accomplishment of programs related to objectives and goals within a definite time period, including an estimate of resources required, together with an estimate of the resources available.

BUDGET CALENDAR - The schedule of key dates or milestones the City follows in the preparation and adoption of the budget.

BUDGET DOCUMENT - The instrument used by the budget-making authority to present a comprehensive financial plan of operations.

BUDGET MESSAGE - A general discussion of the budget presented to the Court of Common Council written by the Mayor that discusses budget highlights and is presented as part of the budget document.

C

CAPITAL IMPROVEMENT PLAN (CIP) - A plan for capital expenditures to be incurred each year over a five-year period setting forth each capital project, the duration of the project and the amount to be expended each year in financing those projects.

CAPITAL OUTLAY - Accounts for the purchase, construction or renovation of major capital assets.

CASH FLOW BUDGET - A projection of the cash receipts and disbursements anticipated during a given period.

COMMUNITY DEVELOPMENT BLOCK GRANT (CDBG) - An annual federal grant received from the Department of Housing and Urban Development. It is primarily used for housing rehabilitation, public services and other grant eligible activities.

D

DEBT SERVICE - The payment of principal and interest on borrowed funds such as bonds and loans.

DEFICIT - (1) The excess of an entity's liabilities over its assets (2) the excess of expenditures over revenues during an accounting period.

DEPARTMENT - An organizational or budgetary unit established by City Charter or Municipal Code to carry out specified public services.

DEPRECIATION - The decrease in value of physical assets due to use and the passage of time.

Ε

ENCUMBRANCE - An obligation in the form of a purchase order, contract or salary commitment that is chargeable to an appropriation, and for which part of an appropriation is reserved.

ENTERPRISE FUNDS - A fund established to account for operations that are financed and operated in a manner similar to private business enterprises. The intent is that the full costs of providing the goods or services be financed primarily through charges and fees thus removing the expenses from the tax rate.

EXPENDITURES - The disbursement of appropriated funds to purchase goods and/or services.

F

FAIR MARKET VALUATION - The value of a piece of real estate in the open market. Used to determine the assessed value of property for taxation purposes.

FIDUCIARY FUNDS - Funds used to report assets held in a trustee or agency capacity for others and which therefore cannot be used to support the government's own programs. The fiduciary fund category includes private purpose trust funds, agency funds, pension (and other employees benefit) trust funds and investment trust funds.

FINANCING PLAN - The estimate of revenues and their sources that will pay for the service programs outlined in the annual budget.

FISCAL YEAR (FY) - Any period of 12 consecutive months designated as the budget year. The City of Hartford's budget year begins July 1st and ends June 30th.

FULL-TIME EQUIVALENT (FTE) - A part-time position converted to the decimal equivalent of a full-time position based on 2,080 hours per year.

FUND - An independent fiscal and accounting entity with a self-balancing set of accounts recording cash and/or other resources together with all related liabilities, obligations, reserves and equities that are segregated for the purpose of carrying on specific activities.

FUND BALANCE - The excess of an entity's assets over its liabilities also known as excess revenues over expenditures or net assets.

G

GENERAL FUND - A governmental fund established to account for the major general operations of the City except those that are required to be accounted for in a separate fund

GOVERNMENT FINANCE OFFICERS ASSOCIATION (GFOA) - A private, nonprofit organization which has actively supported the advancement of governmental accounting, auditing and financial reporting since 1906.

GRAND LIST - Assessed value of all taxable property in the City.

GRANT - Funds obtained through an application process that enhances the City's ability to provide services and activities.

ı

INFRASTRUCTURE - The basic facilities, equipment, services, and installations needed for the growth and functioning of a county, community or organization.

INTERFUND TRANSFERS - Payments from one administrative budget fund to another, which result in the recording of a receipt and an expenditure.

INTERNAL SERVICE FUNDS - Used to account for and finance the City's risks of loss for Employee Benefits, Workers' Compensation, and Liability and Property Damage.

L

LEGAL MANDATE - An action, restriction, prohibition, benefit or right established or required by federal, State or local law.

LIABILITY - Debt or other legal obligations arising out of transactions in the past, which must be liquidated, renewed or refunded at some future date.

LOCAL CAPITAL IMPROVEMENT PROGRAM (LoCIP) - The State of Connecticut provides financial assistance to municipalities for eligible projects in the form of entitlement grants funded with State general obligation bonds.

LONGEVITY - Monetary payments to permanent full-time employees who have been in the employ of the City for a minimum of six years.

M

MILL RATE - The mill rate is the rate of taxation levied on property subject to taxation under Connecticut General Statutes. One mill is equal to 1/1000 of a dollar. For example, a tax rate of 20 mills is equivalent to \$20.00 per \$1,000 of assessed value.

MISSION STATEMENT - The statement that identifies the particular purpose and function of a department.

MODIFIED ACCRUAL - Basis of accounting for all governmental funds and expendable trust and agency funds under which revenues are recorded when they become measurable and available. Expenditures are recorded when the liability is incurred, except for interest on general long-term obligations, which is recorded when due.

N

NON-PERSONNEL EXPENSES - An expenditure group that includes supplies and materials, contractual services, communications and transportation expenses, and other miscellaneous expenses.

\bigcirc

OBJECTIVES - The goal of a specified course of action.

OPERATING BUDGET - A budget for general revenues and expenditures such as salaries, utilities, and supplies.

ORDINANCE - A formal legislative enactment by the City that carries the full force and effect of the law within corporate boundaries of the City unless in conflict with any higher form of law, such as State or federal.

OUTCOMES - Quality performance measures of effectiveness and of achieving goals. (e.g., customer satisfaction, awareness level, etc.)

P

PAYGO - A financial policy by which capital projects are financed from current revenue in the operating budget rather than through borrowing. Also referred to as pay-as-you-go.

PERFORMANCE MEASURE - An indicator of the attainment of an objective; it is a specific quantitative measure of work performed or services provided within an activity or program, or it may be a quantitative measure of results obtained through a program or activity.

POLICY - A definite course of action adopted after a review of information and directed at the realization of goals.

PORCHES - City of Hartford program that provides financing to homeowners who wish to improve the front facades of their one- to six-family residential structures.

PRIORITY - A value that ranks goals and objectives in order of importance relative to one another.

PROCEDURE - A method used in carrying out a policy or plan of action.

PROGRAM - Group activities, operations or organizational units directed to attaining specific objectives and achievements and budgeted as a sub-unit of a department.

PROPRIETARY FUND - Enterprise and internal services funds that are similar to corporate funds, in that they are related to assets, liabilities, equities, revenues, expenses, and transfers determined by business or quasi-business activities.

R

RECOMMENDED BUDGET - The proposed operating and capital budgets submitted to the Court of Common Council by the Mayor.

RESERVES - An account used to indicate that portion of fund equity, which is legally restricted for a specific purpose or not available for appropriation and subsequent spending.

REVENUE - The income received by the City in support of a program of services to the community; includes such items as property taxes, fees, user charges, grants, fines, interest income and miscellaneous revenue.

REVISED BUDGET - Any changes and/or amendments made to the original Adopted Budget recommended by the Mayor and approved by Council.

S

SUBMITTED BUDGET - Departmental estimates of revenue and expenditures for the ensuing fiscal year that are reviewed and used in formulating the Recommended Budget.

SUNDRY EXPENSES - A group of Citywide expenditures for the Non-Operating Department, Benefits and Insurances, and Debt Services and Other Capital.

SUPPLEMENTAL APPROPRIATION - Appropriations made by the City Council to cover expenditures that exceed the adopted appropriation level.

T

TAX ABATEMENT - Legal reduction or cancellation of tax obligation.

TAXABLE GRAND LIST - Reflects all property that is not subject to Section 12-81 of the Connecticut General Statutes which exempts from taxation federal, state, municipal, church and school property if that property is used for the purpose for which the agent is exempted.

TAX LEVY - Taxes that are imposed and collected.

TAX RATE - The amount of tax levied for each \$1,000 of assessed value.

Abbreviations and Acronyms

ADEC - Actuarially Determined Employer Contribution
AVA - Actuarial Value of Assets
BOE - Board of Education
BRT - Blight Remediation Team
CACFP - Child and Adult Care Food Program
CAFR - Comprehensive Annual Financial Report
CALEA - Commission on Accreditation for Law Enforcement Agencies, Inc.
CBO - Community-Based Organization
CDBG - Community Development Block Grant
CEDF - Community Economic Development Fund
CGS - Connecticut General Statute
CHRO - Commission on Human Rights and Opportunities
CIP - Capital Improvement Plan
COBRA - Consolidated Omnibus Budget Reconciliation Act
CPD - Community Planning and Development (HUD Office of)
CRDA - Capital Region Development Authority
CRRA - Connecticut Resources Recovery Act
DECD - Department of Economic Community Development
DoNo - Downtown North
DPW - Department of Public Works
ELA - English Language Arts
ELC - Early Learning Center
EOE - Equal Opportunity Employer
FICA - Federal Insurance Contributions Act
FOI - Freedom of Information
FTE - Full-Time Equivalent
FY - Fiscal Year
GFOA - Government Finance Officers Association
GILOT - Grant in Lieu of Taxes
HDHP - High-Deductible Health Plan

AAL - Actuarial Accrued Liability

HEDCO - Hartford Economic Development Corporation

HFD - Hartford Fire Department

HOME - Home Investment Partnerships (CPD Program)

HPA - Hartford Parking Authority

HPD - Hartford Police Department

HPL - Hartford Public Library

HPLF - Housing Preservation Loan Fund

HPS - Hartford Public Schools

HSA - Health Savings Account

LoCIP - Local Capital Improvement Program

MARB - Municipal Accountability Review Board

MERF - Municipal Employees Retirement Fund

MPP - Municipal Prohibited Practice

MWBE - Minority- and Women-Owned Business Enterprise

NAEYC - National Association for the Education of Young Children

NRSA - Neighborhood Revitalization Strategy Area

NRZ - Neighborhood Revitalization Zone

NSP - Neighborhood Stabilization Program

PAL - Police Activities League

PAYGO - Pay-As-You-Go

PILOT - Payment in Lieu of Taxes

POSTC - Police Officer Standards and Training Council

SAFER - Staffing for Adequate Fire and Emergency Response

SAMA - Spanish American Merchant Association

SBE - Small Business Enterprise

TAN - Tax Anticipation Note

ZBA - Zoning Board of Appeals

Acknowledgments

FINANCE

OFFICE of MANAGEMENT, BUDGET and GRANTS

OPERATING OFFICER
Chief Operating Officer

OFFICE of the CHIEF

Director of Finance Leigh Ann Ralls and Staff Acting Director of OMBG

Jolita Lazauskas and Staff

Thea Montañez and Staff

Printed by
Graphics & Mail
Services



"Every city is limited in its power of intelligent expansion by its debt and is obligated to economize by saving, which is the poorest kind of economy, in administrative matters, at the expense of efficiency, which is the only real economy in the long run."

--A Plan of the City of Hartford, 1912, (John M.) Carrere & Hastings